



How Accuracy Impacts the Economic Benefit of Cable Diagnostic Programs

N. Hampton & J. Perkel

Subcommittee C Fall 2007 ICC Meeting Scottsdale, AZ November 6, 2007

Acknowledgements

- This material is based upon work supported by the Department of Energy under Award No DE-FC02-04CH1237 and CDFI.
- Any opinions, findings, conclusions or recommendations expressed in this material are those of the author(s) and do not necessarily reflect the views of the Department of Energy.

Outline

- Motivation
- Economics Model
- Effects of Accuracy on the Economics Model
- Illustrative example
- Conclusions

Motivation

- The goal of proactive maintenance is to prevent future service failures
 - Wholesale Replacement
 - Targeted Maintenance
- A Targeted Maintenance program uses diagnostic test(s) to identify the "weak" circuits.
- Program carries upfront costs that must be offset by program benefits.
- The economics of diagnostics are difficult to model and even more difficult to quantify. Must be used to quantify the benefits.

Components of Economics Model

<u>Selection</u>

Data compilation and analysis needed for selecting the target population.

Diagnostic Testing

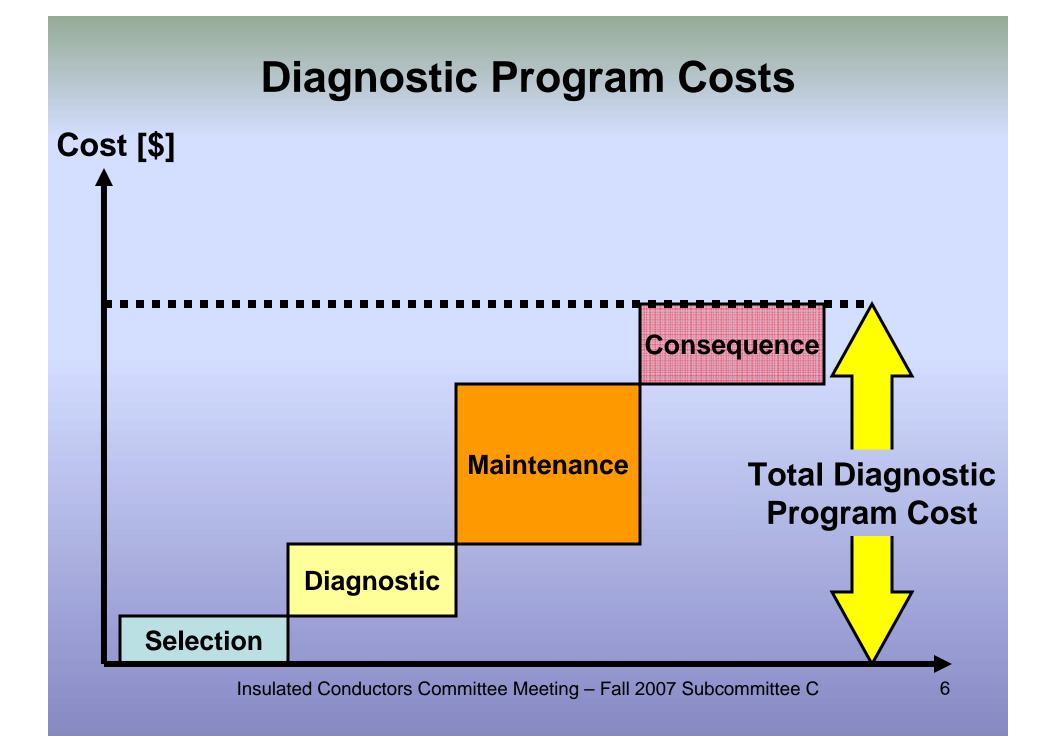
Actual performance of the testing on the target population

• <u>Maintenance</u>

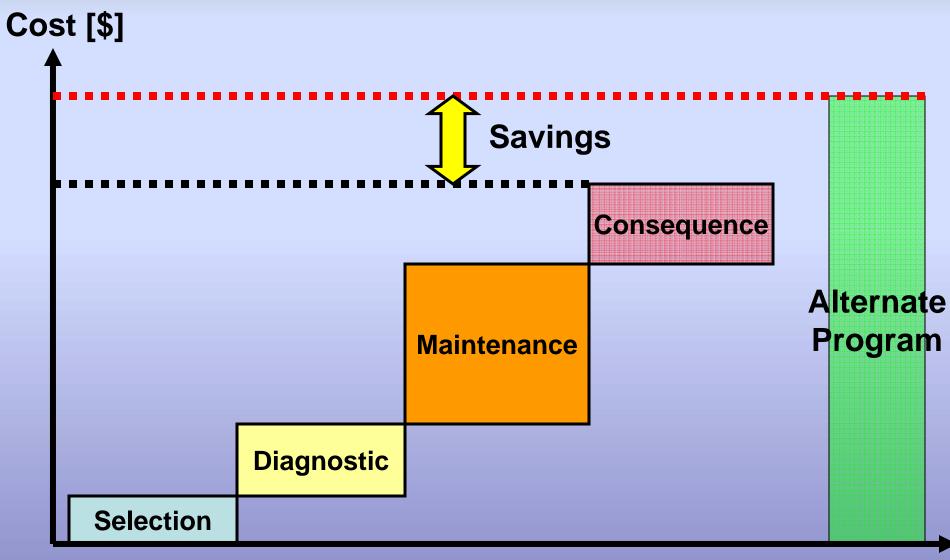
Actions taken on circuits based on results of diagnostic test

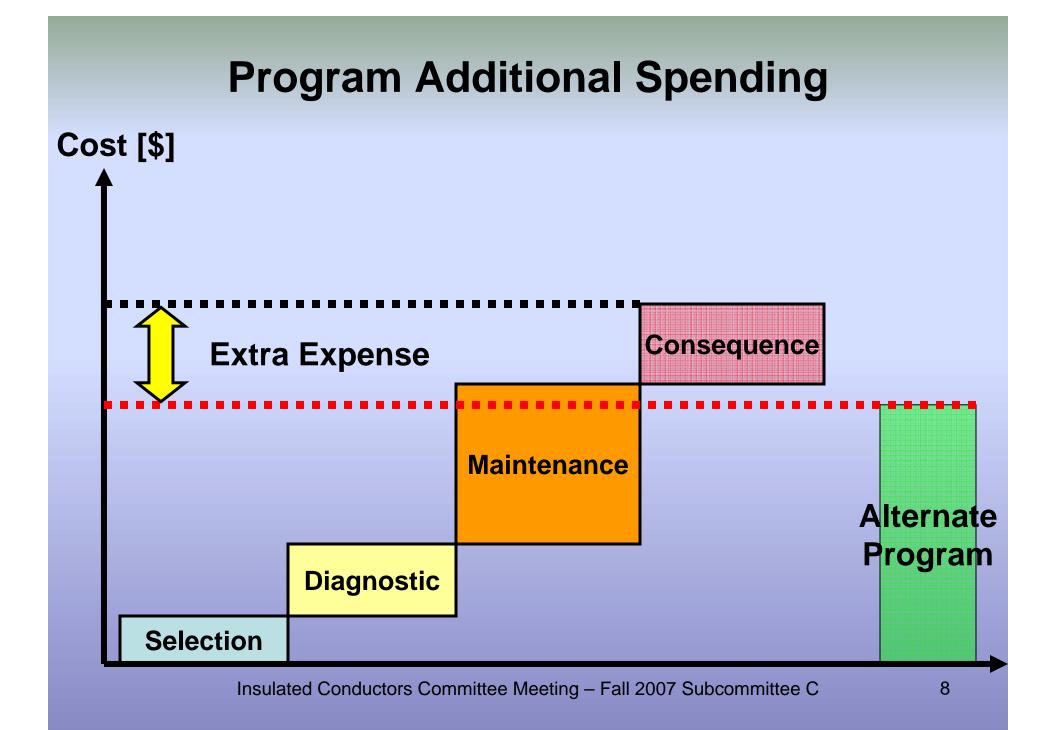
Consequence

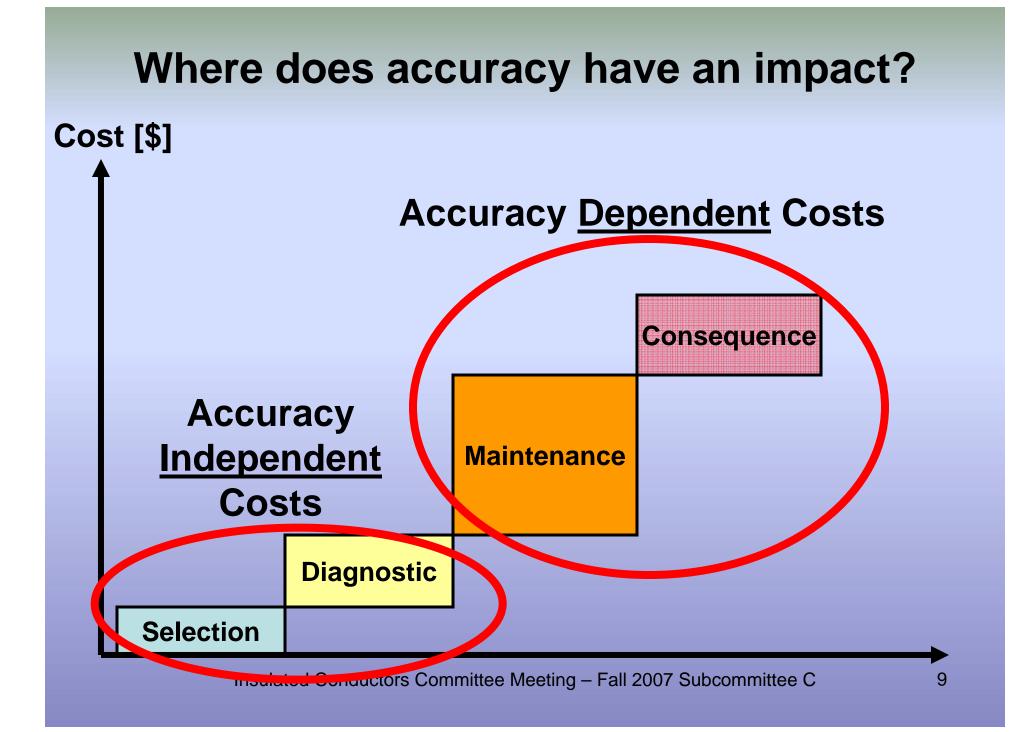
Service failures occurring in target population during diagnostic horizon.











Why does accuracy affect these costs?

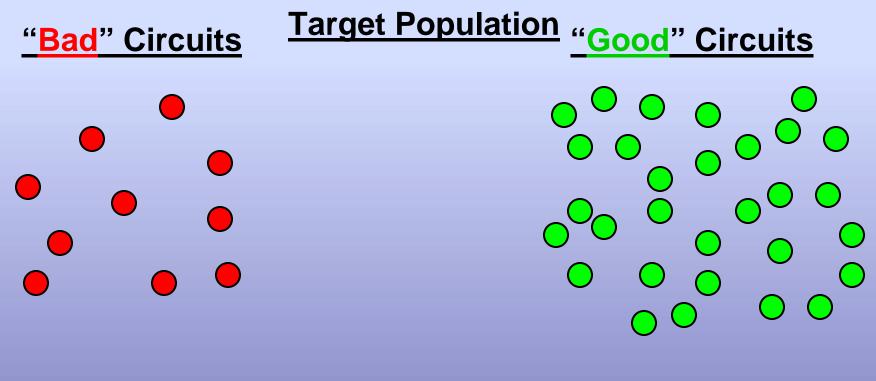
- Maintenance cost is directly determined by diagnostic testing results
 - Maintenance can be misspent on "Good" circuits
 - "Bad" circuits may not receive maintenance
- Consequence cost is determined by inaccuracy of diagnostic test
 - "Bad" circuits diagnosed as "Good" will lead to service failures.

Will use a two-level diagnostic as an illustration

Diagnostic Population

The target population contains both "Good" and "Bad" circuits

- "Good" Will not fail within diagnostic horizon
- "Bad" Will fail within diagnostic horizon



Diagnostic Operation

Applying the diagnostic will separate the population into:

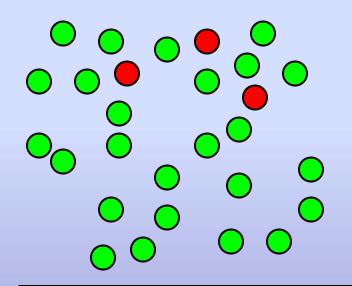
- No Action Required group
- Action Required group

But all diagnostics are imperfect at some level

No Action Required

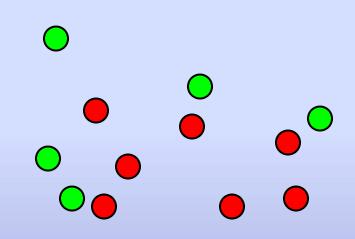
Population Analysis – Correct Diagnosis

No Action Required



Avoided Maintenance

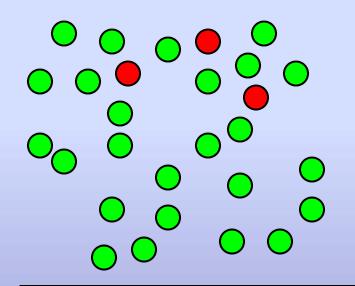
Action Required



Avoided service failures

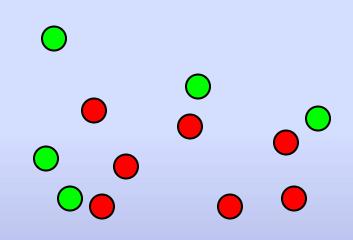
Population Analysis – Incorrect Diagnosis

No Action Required



Future service failures

Action Required



Unneeded Maintenance Actions

Accuracies by Diagnostic Condition

- Diagnostic was imperfect at separating "Good" from "Bad"
- "Action Required" and "No Action Required" each contain both "Good" and "Bad" circuits.

Group	Correct Diagnoses [#]	Incorrect Diagnoses [#]	Accuracy [%]
No Action Required	25	3	89 %
Action Required	7	5	58 %
Overall	32	8	80 %

Condition-specific accuracies – They depend on the overall accuracy and the composition of the target population.

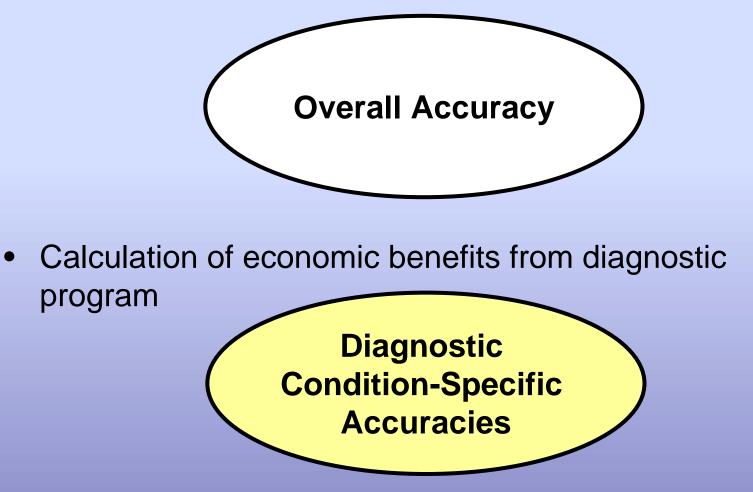
Accuracies by Diagnostic Condition

- Diagnostic was imperfect at separating "Good" from "Bad"
- "Action Required" and "No Action Required" each contain both "Good" and "Bad" circuits.

Group	Correct Diagnoses [#]	Incorrect Diagnoses [#]	Accuracy [%]		
No Action Required	25	3	89 %		
Action Required	7	5	58 %		
Overall	32	8	80 %		
Overall accuracy - Not the average of the "No Action Required" and "Action Required" accuracies Insulated Conductors Committee Meeting – Fall 2007 Subcommittee C 16					

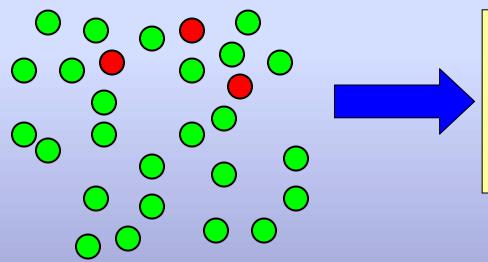
Which accuracy should be used?

• Comparison of performance of diagnostic techniques



Performance of Diagnostic Program

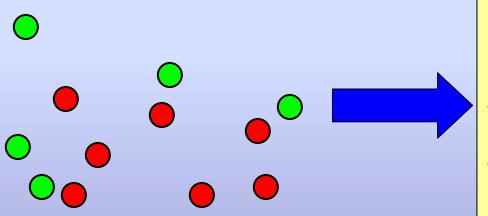
No Action Required



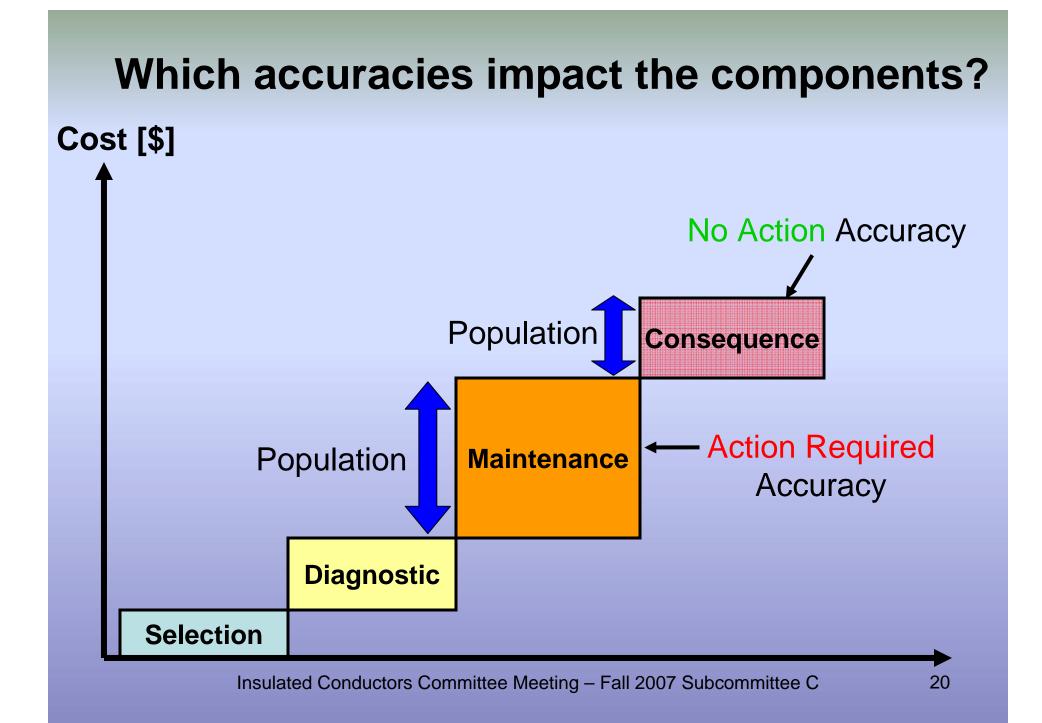
- No action performed on 70% of the target population
- 3 service failures

Performance of Diagnostic Program

Action Required



- Action performed on 30% of the diagnostic population
- 7 service failures avoided
- Action was unnecessarily performed on "Good" circuits.



Comparison to Wholesale Replacement

	Diagnostic Program	Wholesale Replacement
Maintenance Actions	12	40
% of Population Receiving Maintenance	30%	100%
Service Failures	3	0
Avoided Failures	7	10
Avoided Failures per Maintenance Action	0.583	0.250

Efficiency of Diagnostic Program is much higher than for Wholesale Replacement

Conclusions

- The economics of a diagnostic program depend heavily on the accuracy of the diagnostic.
- Overall accuracy can be used to compare diagnostics in general terms.
 - Target population independent
- Only diagnostic condition-specific accuracies can be used in economics calculations since the consequences are different for each condition.
 - Target population dependent