QUICK FACTS & TABLE OF CONTENTS

	THE	INSTI	TUTE
--	-----	-------	------

Official Name	Georgia Institute of Technology
Location	Atlanta, Ga.
Founded	
Enrollment	
	Gold and White
Nicknames	Yellow Jackets, Rambling Wreck
Institute Website	www.gatech.edu
Conference	Atlantic Coast (ACC)
President Dr. G. Wa	ayne Clough (Georgia Tech, 1964)
Office Phone	
Director of Athletics	Dave Braine (North Carolina, 1965)
Office Phone	(404) 894-5411
Senior Assoc. A.D./S.W.A	Mary McElroy
Faculty Rep	George Nemhauser (CCNY, 1958)


SOFTBALL INFORMATION

Head CoachEhren Earleywine (Westminster, 1994)
Year at Tech Third (First as head coach)
E-maileearleywine@at.gtaa.gatech.edu
Assistant Coach John Bargfeldt (Anderson, 1981)
Year at Tech
E-mailjbargfeldt@at.gtaa.gatech.edu
Office Phone
Assistant Coach Serita Brooks (Florida State, 2002)
Year at Tech First
E-mail sbrooks@at.gtaa.gatech.edu
Office Phone
Vol. Assistant Coach Felicia Coursey (Georgia Tech, 2004)
Year at Tech First
Trainer Ashley Roberts (Erskine, 2003)
Facility Glenn Field (500)
Dimensions 190-200-190
Press Box Phone
2003 Overall Record 38-25
2003 ACC Regular Season Finish 3-4 (3rd)
2003 ACC Tournament Finish 1-2 (T-3rd)
NCAA Tournament Finish 2-2 (4th, Tuscaloosa Regional)
Letterwinners Returning/Lost9/5
Starters Returning/Lost
Pitchers Returning/Lost2/1
2003 Top Returnees:

Tara Knudsen, Sr., SS (.309 BA, 39 RBI, 13 HR), All-ACC Katie Donovan, Jr., IF (.277 BA, 28 RBI, 7 2B, 3 HR) Jessica Sallinger, Jr., P (22-17, 1.26 ERA, 249.1 IP, 337 K), All-ACC Erin Voeltz, Sr., P (13.6, 2.53 ERA, 132.2 IP, 107 K)

2003 Top Newcomers:

Kristina Hull, Fr., 5-11, UT, Colorado Springs, Colo. (Doherty) Sarah Wood, Fr., 5-10, 1B/P, Marietta, Ga. (Walton)



The 2004 Georgia Tech Softball Media Guide was written, designed and edited by Scott MacDonald. Team photos and head shots taken by Stanley Leary. Action shots taken by Brit McAllister, Tom Neill and Rob Skinner. Printed by EBSCO Media, in Birmingham, Ala.

Office Phone	
Office Fax	(404) 894-1248
Athletic Internet Site	www.ramblinwreck.com
Dir. of Communications	Allison George (Georgia Tech, 1988)
Associate SID	Mike Stamus (Virginia Tech, 1982)
Assistant SID	Chris Capo (Georgia Tech, 1997)
Assistant SID	Melissa Jenkins (Georgia Tech, 1994)
Assistant SID	Cheryl Watts (Georgia Tech, 2002)
Softball Contact	Scott MacDonald (St. Andrews, 1999)
MacDonald's Cell	(919) 619-4137
Email	smacdonald@at.gtaa.gatech.edu
Office Mailing Address	
Georgia Tech Athletic As	sociation
150 Bobby Dodd Way, N.	W.
Atlanta Ga 30332-0455	

Atlanta, Ga., 30332-0455




TABLE OF CONTENTS

Quick Facts & Table of Contents Roster and Depth Chart	
Photo Roster	
Outlook	
Player Profiles	
Head Coach Ehren Earleywine	
Coaching Staff	
Support Staff	
Administration	
2003 Recap	23
2003 Results/Stats	
Atlantic Coast Conference	26-27
This is Georgia Tech	28-37
Glenn Field	
Honor Roll	
All-Time Series Records	40
Career Records	42-43
Single-Season Records	44
Single-Season/Single-Game Records	45
Year-by-Year Results	
2004 Opponents	48

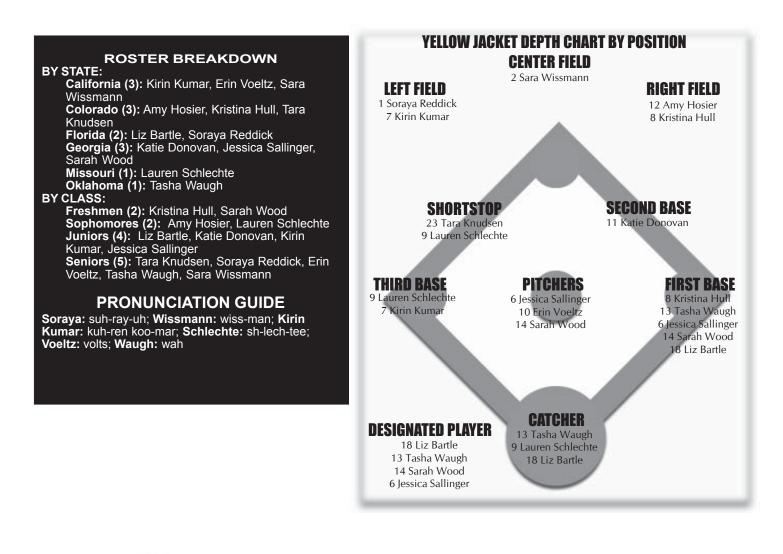
2004 GEORGIA TECH SOFTBALL 🏐 PAGE I

2004 YELLOW JACKET ROSTER

No.	Name	Pos.	Ht.	Yr.	B/T	Hometown (Previous School)
1	Soraya Reddick	OF	5-5	Sr.	R/R	Tampa, Fla. (Walter L. Sickles)
2	Sara Wissmann	OF	5-5	Sr.	R/R	El Dorado Hills, Calif. (Foothill)
6	Jessica Sallinger	P/1B	6-0	Jr.	R/R	Kennesaw, Ga. (Harrison)
7	Kirin Kumar	UT	5-4	Jr.	L/R	Santa Ana, Calif. (Fountain Valley)
8	Kristina Hull	UT	5-11	Fr.	R/R	Colorado Springs, Colo. (Doherty)
9	Lauren Schlechte	3B/C	5-10	So.	R/R	St. Louis, Mo. (Oakville)
10	Erin Voeltz	Р	5-9	Sr.	R/R	Westlake, Calif. (Westlake)
11	Katie Donovan	2B	5-6	Jr.	R/R	Marietta, Ga. (Harrison)
12	Amy Hosier	OF	5-2	So.	L/L	Lakewood, Colo. (Lakewood)
13	Tasha Waugh	C/1B	5-8	Sr.	R/R	Talala, Okla. (Oologah-Talala)
14	Sarah Wood	P/1B	5-10	Fr.	L/L	Marietta, Ga. (Walton)
18	Liz Bartle	DP/C	5-6	Jr.	R/R	Coral Springs, Fla. (Taravella)
23	Tara Knudsen	SS	6-0	Sr.	R/R	Thornton, Colo. (Westminster)

 Head Coach: Ehren Earleywine (Westminster College, 1994), Third season [First as head coach]
 Assistant Coaches: John Bargfeldt (Anderson University, 1981), First season Serita Brooks (Florida State, 2002), First season

Volunteer Assistant Coach: Felicia Coursey (Georgia Tech, 2004), First season **Trainer:** Ashley Roberts (Erskine, 2003), First season



PAGE 2 🎒 2004 GEORGIA TECH SOFTBALL

2004 PHOTO ROSTER









#1 Soraya Reddick#2 Sara Wissmann#6 Jessica Sallinger#7 Kirin Kumar#8 Kristina HullOF • Sr. • Tampa, Fla.OF • Sr. • El Dorado Hills, Calif. P • Jr. • Kennesaw, Ga.OF • Jr. • Santa Ana, Calif. UT • Fr. • Colorado Springs, Colo.



#9 Lauren Schlechte 3B • So. • St. Louis, Mo.



#13 Tasha Waugh C • Sr. • Talala, Okla.



Ehren Earleywine Head Coach



#10 Erin Voeltz P • Sr. • Westlake, Calif.



#14 Sarah Wood P/1B • Fr. • Marietta, Ga.



John Bargfeldt Assistant Coach



#11 Katie Donovan 2B • Jr. • Marietta, Ga.



#18 Liz Bartle C/DP • Jr. • Coral Springs, Fla.



Serita Brooks Assistant Coach



#12 Amy Hosier UT • So. • Lakewood, Colo.



#23 Tara Knudsen SS • Sr. • Thornton, Colo.



Felicia Coursey Volunteer Assistant Coach



2004 OUTLOOK

A New Era Begins

After two of the most successful seasons in school history, the Georgia Tech softball program welcomes its seventh and newest head coach in Ehren Earleywine. Earleywine joined the Tech staff as the top assistant in 2002, guiding the Yellow Jackets to a school record 52 wins and one win shy of the College World Series. Last season, Earleywine was part of a Tech squad that made a second straight appearance in the NCAA Regional Tournament, finishing fourth in the Tuscaloosa Regional.

This year, rookie head coach Earleywine wants his team to take the next step.

"I think after having been to the Regional Tournament the past two years, the obvious next step is going to the World Series," said Earleywine. "Obviously, winning an ACC Championship is our primary goal, getting back to NCAA Regionals is number two and winning the regional will be the third."

The Jackets have a wealth of leadership returning to this year's lineup, led by five seniors-Tara Knudsen (Thornton, Colo.), Soraya Reddick (Tampa, Fla.), Erin Voeltz (Westlake, Calif.), Tasha Waugh (Talala, Okla.) and Sara Wissmann (El Dorado Hills, Calif.).

"The strength of this team is experience," said Earleywine. "We have a pretty solid junior and senior class. Those athletes all have two years of regional tournament experience. They



can create their own destiny this year."

In order to get ready for the Atlantic Coast Conference, which added a sixth team for softball in NC State this year, the Yellow Jackets will face one of the toughest schedules in the country. Tech will play against 10 teams that made the NCAA Regional Tournament in 2003 and three-Alabama, Arizona and Louisiana-Lafayette-that advanced to the College World Series.

"I would be real surprised if this wasn't the hardest schedule that Tech has ever had. That definitely sets us up in terms of preparing for the ACC, NCAA Regional Tournament and hopefully the World Series. We've taken on the philosophy that in order to be the best, you have to play the best. That's how our schedule has been arranged and we look forward to the challenges."

Here's a look at Tech position by position:

PITCHERS

After breaking the school career and single-season records in strikeouts, junior Jessica Sallinger (Kennesaw, Ga.) returns as the top pitcher for the Jackets. Sallinger garnered All-ACC honors last season after leading the league in strikeouts (337), finishing 11th in the nation in strikeouts per game (9.5) and 36th in Earned Run Average (1.26).

"Jessica is a proven collegiate pitcher," said Earleywine. "She was the ACC Rookie of the Year in 2002 and an All-ACC performer in 2003. She has all the tools. I think her attitude is much improved this year and she's ready to accept the responsibility of leading this team on and off the field."

Another part of the pitching tandem for Tech will be Voeltz. She finished last year with a record of 13-6 and an ERA of 2.53. Voeltz tallied her first perfect game of her collegiate career last year in the regional tournament against Southern University on May 15, 2003.

"Erin is a senior with a lot of experience," said Earleywine. "She did not allow a single earned run this fall. The biggest improvement for her is the development of a change up. Credit has to go to our pitching coach, John Bargfeldt, for helping her along with that development. By adding a change up, she has really gone to the next level."

Freshman Sarah Wood (Marietta, Ga.) will also see some time on the mound for the Yellow Jackets. A 2003 graduate of Walton High School, Wood fired 52 consecutive scoreless innings in the state playoffs a year ago, earning all-state, allcounty and all-area honors.

"Sarah has a great deal of potential," said Earleywine. "She used four or five pitches in high school and we're asking her to cut down on the amount pitches and focus on trying to master two or three. If she can do that, then she will be tough for opposing hitters to handle."

CATCHERS

Heading up the duties behind the plate will be Waugh. She split time with All-ACC catcher Lindsay Wood last year, starting in 37 games. She hit five home runs for the Jackets last year and only allowed three passed balls. Waugh will also see action as the designated player and first baseman for the Jackets.


"Waugh brings experience," said Earleywine. "She is the team mom. I would like for her to become a little more verbal and take more command of this team and I feel that she is ready to do that."

Sharing time with Waugh at catcher will be sophomore Lauren Schlechte (St. Louis, Mo.). Schlechte has one of the strongest arms on the team and is one of the more versatile players.

PAGE 4 🎯 2004 GEORGIA TECH SOFTBALL

2004 OUTLOOK

Tara Knudsen and head coach Ehren Earleywine



"We really saw a huge improvement this fall in Schlechte's overall attitude," said Earleywine. "She established a certain level of comfort behind the plate and kind of settled into that role. She will improve throughout the spring because she has so much upside."

Backing Waugh and Schlechte up behind the plate will be junior Liz Bartle (Coral Springs, Fla.). Bartle saw time for Tech as the designated player a year ago and should do the same in 2004. She drove in eight runs a year ago and had one home run in 70 at bats.

"Liz had an extremely good fall," said Earleywine. "She just needs to be able to take her 'A' game from practice to the game. If she can accomplish that, she will have a good chance of hitting in the four or five hole for us."

FIRST BASE

Incoming freshman Kristina Hull (Colorado Springs, Colo.) is the projected starter for Tech at first base. Hull was named Player of the Year at Doherty High School as a senior and garnered all-area and all-county honors.

"Hull is a good defensive first baseman and is a good target for the infielders to throw to," said Earleywine. "She has a lot of enthusiasm and creates life on the infield."

A group of players that could see action at first base as well will be Waugh, Sallinger, Wood and Bartle.

"There are a whole slew of players that can play this position for us this year. Many of them still need some work over there, but if they are hitting well, then we are going to have to find a place for them."

SECOND BASE

Taking over second base for the Yellow Jackets will be junior Katie Donovan (Marietta, Ga.). Donovan led Tech in the

post-season with a .381 batting average in the NCAA Regional and ACC Tournaments. She was named to the ACC all-tournament team.

"Katie was moved from first over to second base where she played all through high school," said Earleywine. "In the fall she was a little uncomfortable because she had not been there in awhile, but she settled in and did an excellent job for us by the end of the fall."

THIRD BASE

Schlechte will start at third base when she is not performing duties behind the plate. She carried a .941 fielding percentage over at the hot corner last year, starting in 28 games.

"Lauren is a great defensive player with a very strong arm," said Earleywine. "She will be wearing many hats for us this year but we feel that she is capable to play anywhere we need her to."

Also seeing time at third base for the Jackets will be converted outfielder junior Kirin Kumar (Santa Ana, Calif.). Kumar hit .238 in 2003, starting in 55 games in the outfield.

"Kirin has done well with the transition from the outfield to third base, where she has never played before," said Earleywine. "She still needs work over there, but her short game coverage is excellent."

SHORTSTOP

Knudsen headlines the shortstop position for the Yellow Jackets. She was recently drafted by San Antonio in the 2004 National Pro Fastpitch draft held in December. Knudsen led the ACC in home runs for the second time in as many years last season and earned All-ACC honors for the second consecutive season.

"Tara is a returning All-American," said Earleywine. "She is a great defender and hits a ton for us. She has already made her mark on the Tech record books and should continue to do so this spring."

OUTFIELD

Wissmann and Reddick both return as starters in the outfield for the Jackets. Wissmann started in 56 games for Tech last year, ranking second on the team with eight stolen bases in 10 attempts.

Reddick ranked third on the Tech squad with a .248 batting average and started in 57 games for the Yellow Jackets. She committed one error in 68 chances last year.

"When you mention Sara and Soraya, you're talking about two girls with a ton of experience," said Earleywine. "They both have speed and good range in the outfield."


Sophomore Amy Hosier (Lakewood, Colo.) should be the third starting outfielder for the Rambling Wreck. Hosier saw limited action last season, starting in nine games for Tech.

"Amy saw a little bit of playing time as a freshman," said Earleywine. "We've added to her game, with the ability to slap, bunt for a hit and swing away. We believe with those three elements she will be a positive contributor to our offense."


Other players that could see time out in the outfield will be Kumar and Hull.

"We could be playing musical chairs out there," said Earleywine. "We're just going to wait and see who is swinging a hot bat and who comes ready to play everyday."





SENIOR ALL-AMERICAN CANDIDATE TARA KNUDSEN



Drafted by San Antonio in the 3rd round of the senior draft in the 2004 National Pro Fastpitch Draft • Will join the franchise after the 2004 college season.

As a Junior (2003): Started in all 62 games for Tech at shortstop ... Hit .364 in the NCAA Regional in Tuscaloosa, Ala., with one home run and two RBIs ... Ended the postseason 8-for-22, with a home run and three RBIs ... Led the team for the second straight year with a .309 batting average ... Named All-ACC for the second consecutive season ... Led the ACC with 13 home runs ... Ranks second all-time at Tech with 34 career homers ... Ranked third in the league in total bases (107), fourth in RBI (39) and walks (33), seventh in hits (56) and eighth in doubles (12) ... Currently holds the highest career slugging percentage (.583) in Tech history ... Had a sturdy .925 fielding percentage in the middle of the diamond ... Stands third in career RBI (102), fourth in career batting average (.323) and career doubles (30) ... Had 11 multi-hit games during the course of the season and 10 multi-RBI games ... Tied the school record with four hits in a single game against Mercer on March 30, ending 4-for-4 with three RBIs ... Drove in a season-high five Tech runners against Harvard on March 26, ending 2-for-3 with two home runs ... Named ACC Player of the Week on March 31, after hitting .667 (8-12), scoring eight runs and smashing two homers in four games.

As a Sophomore (2002): Earned third-team NFCA All-America honors at short stop, becoming just the second such honoree in program history ... Also garnered first-team All-Southeast Region and All-Atlantic Coast Conference accolades ... Enjoyed one of the finest offensive seasons in Tech and conference history ... Her 16 home runs tied the Tech and ACC single-season record ... Posted the secondhighest single-season totals in program history with 80 hits, a .687 slugging percentage and 46 runs scored ... Had 51 RBI to stand third on the single-season record chart ... Set a school record with 37 walks ... Started all 70 games at shortstop ... Led the team in batting average, runs, hits, home runs, runs batted in, total bases, slugging percentage, walks and on-base percentage ... Ranked among the league's top five in nine offensive categories ... Opened the season with an 11-game hitting streak ... Led the team with 25 multi-hit games ... as three hits in a game on four different occasions ... Homered twice against Georgia State on February 20 and

at North Carolina on April 5 ... Had a game-winning, walk-off, two-run homer to defeat Long Beach State in the National Invitational Softball Tournament on March 8 ... Her two-run homer against No. 25 Georgia proved to be the difference in a 2-1 Tech win on April 28 ... Had multiple hits in two of Tech's five games in NCAA Regional play ... Showed improved defense with 13 errors in 239 chances at shortstop ... Posted a .946 fielding percentage.

As a Freshman (2001): Emerged as one of Tech's top offensive and defensive players as a rookie ... Played in 48 games, making 47 starts, at short stop ... Led the team with a .259 batting average and posted 35 hits to share the team lead with Erin Hawley ... Her five home runs also equaled the team lead, while her five doubles were fourth ... Also drove in 12 runs, which ranked third on the squad ... Had a .904 fielding percentage from her position in the middle of the Yellow Jacket infield ... Part of an impressive infield that turned a conference-best 27 double plays ... Owned seven multi-hit games, including a 3-for-4 performance with two runs, an RBI and a double in Tech's win over Georgia State on March 2 ... Most dramatic home run of the season lifted the Jackets to a 2-1, extra-inning win over 16th-ranked Florida State ... Also had a three-run homer to propel Tech to a 4-3 victory over Maryland on April 15.

> High School: Earned four letters in both softball and basketball while at Westminster High School, also lettered for one year in volleyball ... Was a two-year captain of both the softball and basketball teams ... Earned softball allconference recognition at shortstop in each of her four years at Westminster, was also an all-state pick in 1998 and '99, while earning All-Colorado honors in 1999 under coach Rich Archer ... Garnered all-conference honors on the hardwood from 1998-2000 ... Was selected to play in the CCGS All-State Game as a senior ... Named the 1998 Plaver of the Year in the ASA 18 & under National B Division ... Cites winning the 2000 USSSA World Tournament in North Carolina with the Colorado Stars travel team as her most memorable athletic achievement ... Graduated with honors and in the top five percent of her class from Westminster, as she was 12th in her class of 265.

Personal: Tara Lynn Knudsen ... Born March 2, 1982 ... Majoring in management ... Parents are Steve and Sandy Knudsen.



Knudsen's Career Highs

- AB 5 (2 times), most recent: Fla. State, 5/19/02
- R 3 (4 times), most recent: Mercer, 3/30/03
- H 4, Mercer, 3/30/03
- **RBI** 5, Harvard, 3/26/03
- HR 2 (4 times), most recent: Harvard, 3/26/03
- **BB** 3 (3 times), most recent: Florida, 2/9/03

GETTING TO KNOW KNUDSEN

POST-SCHOOL AMBITION Coach Softball

GREATEST INFLUENCE ON ATHLETIC CAREER Family

ATHLETE SHE MOST ADMIRES Terrell Davis

FAVORITE BOOK Blood Orchids by Stuart Woods

FAVORITE T.V. SHOW Friends and Reality Shows

> FAVORITE MOVIE Pretty Woman

CD PLAYING IN CAR RIGHT NOW Mixed Country

> FAVORITE MUSICIAN(S) Toby Keith, 3 Doors Down

FAVORITE VACATION SPOT Anywhere I can Water Ski

SINGLE GREATEST SPORTS MOMENT TO DATE Winning the ACC Tournament in 2002

ANOTHER SPORT YOU WOULD WANT TO PLAY AT TECH Basketball

> OTHER SCHOOLS THAT RECRUITED YOU Virginia Tech, Lehigh


MOST INTERESTING THING YOU DID LAST SUMMER Took Scuba Diving lessons

PAGE 7

							k		DSEN	's Caf	REER	STAT	гізтіся	;						
YEA	R AVG.	GP-GS	AB	R	н	2B	3B	HR	RBI	SLG%	BB	SO	OB%	SF	SH	SB-ATT	PO	Α	Е	FLD%
2003	.309	62-62	181	31	56	12	0	13	39	.591	33	37	.427	0	0	2-3	81	55	11	.925
2002	.374	70-70	214	46	80	13	3	16	51	.687	37	31	.464	1	0	2-2	141	85	13	.946
2001	.259	48-47	135	18	35	5	0	5	12	.407	10	20	.320	0	4	1-2	86	92	19	.904
Total	s .323	180-179	530	95	171	30	3	34	102	.583	80	88	.417	1	4	5-7	308	232	43	.926

2004 GEORGIA TECH SOFTBALL 🖼

SENIOR SORAYA REDDICK



As a Junior (2003): Started in 57 of 59 games played in the outfield for the Yellow Jackets ... Ranked third on the Tech squad with a .248 batting average ... Hit three home runs on the season ... Tallied three doubles on the season ... Finished fourth on the

team with 19 RBIs ... Ended season with four stolen bases in six attempts ... Had 10 walks and committed just one error all season ... Posted multiple hits in 11 games for Jackets ... Top the performances came against Mercer on March 30 and Georgia Southern on April 21, ending 3-for-4 in both games ... Drove in a season-high three runs against Georgia Southern ... Went 2-for-3 with two home runs against Radford on March 22.

As a Sophomore (2002): Started 65 games in right field ... Led the Jackets with 14 stolen bases in 16 attempts ... Ranked second on the team with a .283 batting average and third with 53

hits ... Also homered once and tallied 19 runs batted in

... Named to the all-tournament team at the ACC Championship after batting .571 (4-for-7) ... Posted 11 multi-hit games on the year ... Made just one error in 61 chances in right field ... Ranked third on the team with a .984 fielding percentage ... Homered and drove in three runs in the first game at Troy State on March 13 ... Drove in four runs in a doubleheader sweep of Mercer on April 26 ... Went 2-for-3 against North Carolina in the ACC title game ... Was 3-for-4 with a double in a 3-2 loss to Florida State on May 19 in the NCAA Regional.

As a Freshman (2001): An outfield starter for much of the season ... Saw action in 47 games, making 42 starts, mainly in right field ... Tied for fourth on the team with 11 runs batted in ... Also added 24 hits ... Ranked fifth on the team with 12 runs scored ... Led Tech with seven stolen bases in 10 chances ... Posted a perfect fielding percentage in the outfield, making 34 putouts in as many chances ... Also made four assists ... Recorded six multi-hit games as a rookie, including a 3-for-3 outing against Tennessee Tech on March 9 ... She posted her lone home run of the season in that contest, while driving in all four runs in a 4-2 win.

High School: Earned two letters while at Seminole Presbyterian and lettered for three years at Walter L. Sickles ... Reddick was a member of Seminole Presbyterian's 1996 state runner-up team that won both the district and regional was part of the 1997 state winning team ... L. Sickles to the L. Sickles to the

with the

the

A member of both the St. Petersburg Times and Tampa Tribune all-state teams as an outfielder in 1996 and '97 ... Earned all-conference recognition in 1997 and was a member of the 1999 AAU All-Tournament team ... Selected to the 2000 AAU All-America team and was a second-team all-state pick by the St. Petersburg Times and the Tampa Tribune last season ... A member of the National Honor Society and the National Beta Club, also was a high honor roll student ... Rates receiving a Division I athletic scholarship as her memorable athletic most accomplishment.

> Personal: Soraya Ann Reddick ... Born July 1, 1982 ... Majoring in biology at Tech ... Parents are Dennis and Vivian Reddick.

FHSAA state final four ...



Reddick's Career Highs

- AB 4 (21 times), most recent: Stanford, 5/16/03
 R 2 (5 times), most recent: Miss. State, 4/14/03
- H 4, Tennessee Tech, 3/9/01
- RBI 3 (3 times), most recent: Ga. Southern, 4/21/03
- HR 2, Radford, 3/22/03
- BB 3, Princeton, 3/16/03

GETTING TO KNOW REDDICK

POST-SCHOOL AMBITION Attend Medical School

GREATEST INFLUENCE ON ATHLETIC CAREER Father

ATHLETE SHE MOST ADMIRES Derrick Brooks (Tampa Bay)

> FAVORITE T.V. SHOW C.S.I

FAVORITE MOVIE Bad Boys II, Coming To America

CD PLAYING IN CAR RIGHT NOW Outkast-The Love Below

> FAVORITE MUSICIAN(S) Jay-Z, Nelly

SINGLE GREATEST SPORTS MOMENT TO DATE Winning the ACC Tournament in 2002

ANOTHER SPORT YOU WOULD WANT TO PLAY AT TECH Football

> OTHER SCHOOLS THAT RECRUITED YOU South Florida, Wingate


MOST INTERESTING THING YOU DID LAST SUMMER Attended Summer School

PERSON YOU'D MOST LIKE TO MEET Oprah Winfrey

BEST FRIEND ON ANOTHER TEAM Tiffany Stewart (South Florida)

							F	REDI	bick;	's Car	EER	Stat	ISTICS							
YEAR	AVG.	GP-GS	AB	R	Н	2B	3B	HR	RBI	SLG%	BB	SO	OB%	SF	SH	SB-ATT	PO	Α	Е	FLD%
2003	.248	59-57	161	22	40	4	1	3	19	.342	10	40	.297	0	1	4-6	65	2	1	.985
2002	.283	69-65	187	21	53	6	2	1	19	.353	19	32	.346	2	5	14-16	56	4	1	.984
2001	.197	47-42	122	12	24	4	2	1	11	.287	6	31	.234	0	2	7-10	34	4	0	1.000
Totals	.249	175-164	470	55	117	14	5	5	49	.332	35	103	.301	2	8	25-32	155	10	2	.988

PAGE 8 🎃 2004 GEORGIA TECH SOFTBALL



Named to the 2003 Verizon Academic All-District III First Team

As a Junior (2003): Appeared in 27 games for the Jackets, starting in 23 ... Ended the season with a 13-6 overall mark, allowing 2.53 runs per game ... In the NCAA Regional, she was perfrect against Southern University on May 15, retiring all 15 batters she faced, fanning 11 of them ... Tallied 107 strikeouts on the season ... Posted five shutouts on the year . Ranked second on the Tech squad with 132.2 innings pitched ... Finished in the top 10 in the ACC in games started (fifth), shutouts (sixth), wins (seventh), strikeouts (seventh), appearances (seventh). complete games (seventh), innings pitched (ninth) and opponent batting average (ninth) ... Threw a three-hit complete game shutout versus UMKC on March 7, fanning 10 Kangaroo hitters ... Struck out seven Golden Grizzly batters in a win over Oakland on Feb. 21, allowing no earned runs in six innings of work ... Had a complete-game shutout against Chattanooga on Feb. 11, surrendering just two hits ... Tallied complete-game shutouts versus Furman and Mercer on Feb. 18 and March 30 ... ACC Academic Honor Roll.

As a Sophomore (2002): Posted a record of 17-7 with a 2.07 earned run average ... Tallied three shutouts and 13 complete games in 24 starts ... Fanned 90 batters ... Her 17 victories tied for second on the Tech single-season win list ... Led the ACC with a 1.46 ERA in league games ... Won eight consecutive decisions from March 22 to April 13 ... Also posted two saves ... Had two shutouts in conference play, blanking Maryland on March 24 and North Carolina on April 5 ... Finished the season ranked fifth on Tech's career win list and third on the career strikeout chart ... Tossed nine scoreless innings in a 1-0 win at Georgia Southern on February 16 ... Posted a season-high seven strikeouts in a complete-game win over Samford on April 24 ... Allowed just three hits in a 1-0 loss to No. 25 Georgia on April 28.

As a Freshman (2001): Became Tech's top pitcher as a rookie ... Led the Jackets in a number of pitching categories, including wins, strikeouts, saves, shutouts and complete games ... Finished the season with a 12-18 record, while recording three solo shutouts and four saves, along with 119 strikeouts ... Her four saves led the Atlantic Coast Conference and ranked among the national leaders ... Her season was among the most productive in Tech history, as her 25 complete games equaled the third-best single-season mark, her 119 strikeouts were the third-best total and her 200.0 innings pitched were fourth all-time ... Top outing came in Tech's win over 16th-ranked Florida State, as she held the Seminoles to one run on five hits in eight innings, while fanning six batters ... For her efforts, she was named the ACC Pitcher of the Week, as she won three straight decisions that week, including a pair of victories over Harvard on March 27 ... ACC Academic Honor Roll.

High School: Was a four-year letterwinner at Westlake High School, and served as team captain for two seasons ... Set a pair of career records while at Westlake, as she finished her career as the school's all-time strikeout leader and recorded the most shutouts in school history ... Voeltz fanned 582 batters in 482.1 innings of work in her career ... Was named first-team All-Ventura County all three years she was a member of Westlake team ... Led the league in strikeouts in 1998 and '99, along with being named team MVP all three years ... Member of the All-Marmonte League second team in 1997 & '98, and was named to the first team in 1999 ... In the summer, helped lead the Southern California Stealth to a third-place finish at last year's 18 & under nationals as she went 22-6 with a 0.80 ERA ... Participated in both

22-6 with a 0.80 ERA ... Participated in both the Daily News All-Star game and the Ventura County All-Star game ... Was a member of the National Charity League and the honor roll while at Westlake ... Graduated in the top 10 percent of her high school class.

Personal: Erin Lynn Voeltz ... Born Oct. 17, 1982 ... Majoring in management and marketing at Tech ... Parents are Randy and Linda Voeltz Father Randy played football at South Dakota State, and her cousin Kelly played on the Sacramento State volleyball team.

SENIOR ERIN VOELTZ king Maryland on March ... Finished the season and third on the career ess innings in a 1-0 win 6 ... Posted a season-



Voeltz's Career Highs

- IP 10.0, Georgia Southern, 4/4/01
- K 11, Southern, 5/15/03
- H* 0, Southern, 5/15/03
- R*
 0 (11 times), most recent: Southern, 5/15/03

 ER*
 0 (21 times), most recent: Southern, 5/15/03
- *must have pitched at least five innings

GETTING TO KNOW VOELTZ

POST-SCHOOL AMBITION Be happy and love what I'm doing in my life

GREATEST INFLUENCE ON ATHLETIC CAREER Parents

FAVORITE BOOK A Walk to Remember by Nicholas Sparks

FAVORITE T.V. SHOW Friends and Reality Shows

> FAVORITE MOVIE Monsters Inc.

CD PLAYING IN CAR RIGHT NOW Toby Keith

FAVORITE MUSICIAN(S) Lonestar, Toby Keith, Garth Brooks

FAVORITE VACATION SPOT Any Lake or Beach

SINGLE GREATEST SPORTS MOMENT TO DATE Winning the ACC title in 2002 and throwing a perfect game in 2003 NCAA Regional

> OTHER SCHOOLS THAT RECRUITED YOU Hawaii, Kentucky

MOST INTERESTING THING YOU DID LAST SUMMER Became a Certified Ropes Instructor

PERSONS YOU'D MOST LIKE TO MEET

My Grandfathers


BEST FRIEND ON ANOTHER TEAM Jacqui Goodchild (Boston College)

PAGE 9

							V		z's (Саг	REER	s Sτ/	ATIST	rics								
YEAR	W-L	ERA	APP	GS	CG	SH/CB	sv	IP	н	R	ER	BB	SO	2B	3B	HR	B/AVG.	WP	PO	Α	Ε	FLD%
2003	13-6	2.53	27	23	13	5/1	0	132.2	124	54	48	59	107	21	4	9	.254	4	3	32	1	.972
2002	17-7	2.07	33	24	13	3/2	2	162.1	125	58	48	52	90	17	3	9	.215	2	4	31	1	.972
2001	12-18	1.72	37	26	25	3/1	4	200.0	177	80	49	64	119	26	3	14	.247	3	5	42	5	.904
Totals	42-31	2.05	97	73	51	11/4	6	495.0	426	192	145	175	316	64	10	32	.238	9	12	105	7	.944

2004 GEORGIA TECH SOFTBALL 🤤

SENIOR TASHA WAUGH



As a Junior (2003): Started in 37 of 51 games played in for Tech ... Ended the post-season with two home runs and four RBIs in seven games ... Tallied 19 hits in 110 at bats for the season ... Tied for second on the Tech squad with five home runs ... Drove in 16 runs and had a .355 slugging percentage ... Ranked fifth on the team with five doubles ... Allowed only three passed balls and carried a .990 fielding percentage behind the dish ... Had a pinch-hit double for a RBI versus Chattanooga on Feb. 11 ... Went 2-for-3 with a home run and RBI versus nationally-ranked Oregon State on March 8 ... Smacked a pinchhit home run against Mississippi State on April 14 ... Had two RBIs against Southern University in the NCAA Regional on May 15.

As a Sophomore (2002): Saw action in 50 games, making 35 starts mainly at designated player ... Also played at first base and catcher ... Tied for third on the team with three home runs ... Also drove in 15 runs ... Owned five multi-hit games ... Drove in the game-winning run in the bottom of the ninth in the 1-0 victory over Maryland in the ACC tournament ... Went 2-for-4 with two homers and three RBI in the second game at Jacksonville State on April 20 ... Drove in a pair of runs against Rutgers on Feb. 22 and Georgia Southern on April 3 ... Hit her first homer of the season against Virginia on April 7 ... Posted a .951 fielding percentage on 82 chances ... ACC Academic Honor Roll.

As a Freshman (2001): One of the Jackets top power hitters, as she made 43 starts and saw action in 47 games as a rookie ... Tied for the team lead with five home runs ... Also added 26 hits, which ranked sixth on the team ... Led the Yellow Jackets with 19 runs batted in and ranked second with a .398 slugging percentage ... Also Tech's top fielding catcher, making just two errors and ending the season with a .986 fielding percentage, which ranked fourth on the team ... Proved to be a patient batter, tying for the team lead with 16 walks ... Posted six multi-hit games, with her top performances coming the Georgia State Tournament ... In Tech's wins over Campbell and Georgia State, she went a combined 5-for-6 with eight RBI and five runs scored ... She hit home runs in each of her first two atbats in the Campbell game ... Her solo shot in the fourth proved to be the winning run in the Jackets' 4-3 win at Marvland.

High School: Lettered for four years as a catcher for coach Stan Irvine at Oologah-Talala High School ... Helped lead team to the Oklahoma 4A state title in 1999 ... Named to the all-conference team four-straight years from 1995-99 ... Was also an all-district pick and an allregion selection in 1999 ... Was the Tulsa 7 Offensive Player of the Year in 1999 and earned all-state recognition in '99 ... Holds the Oologah-Talala school record for home runs in a career ... Competed for the Oklahoma Mavericks Metro A Softball team and

participated in the Oklahoma All-State games. along with the NSA All-State Games ... Was the valedictorian of her senior class and a member of the National Honor Society ... President of the school's Christian Fellowship and the Key Club ... Named to the list of Who's Who Among High School Athletes and was a member of the State Honor Society.

Personal: Tasha Lynn Waugh ... Born Oct. 13, 1981 ... Majoring in psychology at Tech ... Parents are Jeff and Debbie Waugh.



Waugh's Career Highs

- AB 4 (12 times), most recent: Mercer, 3/30/03
- 2. Jacksonville State, 4/20/02 R
- н 2 (12 times), most recent: Oregon State, 3/8/03
- RBI 5, Campbell, 3/2/01
- 2 (2 times), lacksonville State, 4/20/02 HR BB
- 3 (2 times), most recent: Ga, Southern, 4/4/01

GETTING TO KNOW WAUGH

POST-SCHOOL AMBITION Obtain a Master's Degree in Social Work

GREATEST INFLUENCE ON ATHLETIC CAREER Father

FAVORITE BOOK In the Grip of Grace by Max Lucado

FAVORITE T.V. SHOW Joan of Arcadia, 7th Heaven, C.S.I

FAVORITE MOVIE Hope Floats, Fast and the Furious

CD PLAYING IN CAR RIGHT NOW CeCe Winans

FAVORITE MUSICIAN(S) Rebecca St. James, Staci Pricco, Garth Brooks, Jeremy Camp

FAVORITE VACATION SPOT The Beach

SINGLE GREATEST SPORTS MOMENT TO DATE Winning the ACC Tournament in 2002

ANOTHER SPORT YOU WOULD WANT TO PLAY AT TECH Volleyball


> **OTHER SCHOOLS THAT RECRUITED YOU** Texas Weslevan

MOST INTERESTING THING YOU DID LAST SUMMER Took a friend to see the ocean for the first time

PERSON YOU'D MOST LIKE TO MEET Joyce Myers

							,	WAI	JGH'	s Cari	EER \$	STAT	STICS							
YEAR	AVG.	GP-GS	AB	R	н	2B	3B	HR	RBI	SLG%	BB	SO	OB%	SF	SH	SB-ATT	PO	Α	Е	FLD%
2003	.173	51-37	110	8	19	5	0	5	16	.355	7	37	.222	0	2	0-0	191	10	2	.990
2002	.195	50-37	118	6	23	5	0	3	15	.314	5	31	.226	1	1	0-1	73	5	4	.951
2001	.220	47-43	118	10	26	6	0	5	19	.398	16	27	.309	2	1	0-0	115	21	2	.986
Totals	.197	148-117	346	24	68	16	0	13	50	.355	28	95	.255	3	4	0-1	379	36	8	.981

2004 GEORGIA TECH SOFTBALL PAGE IO



Named to the 2003 Verizon Academic All-District III Second Team

As a Junior (2003): Started in 56 games for Tech in the outfield Ranked second on the Jacket squad with a .368 post-season batting average ... Ended the NCAA Regional Tournament, in Tuscaloosa, Ala., with a .364 average, tallying four hits, one double and three RBIs ... Had 33 hits. four doubles and two home runs in 154 at bats on the season ... Scored 16 times during the course of the year ... Ranked second on the Tech squad with eight stolen bases ... Carried a .288 on-base percentage and a .279 slugging percentage ... Drove in 17 runs for the Jackets ... Tallied 10 multi-hit games ... Had a career-high five runs batted in against Mercer on March 30, ending the doubleheader 5-for-9 with eight RBIs ... Went 2-for-3 with a home run versus Bradley on March 1.

As a Sophomore (2002): Made 66 starts in center field ... Finished the season ranked second on the team with 29 runs batted in and third with four home runs ... Also scored 26 runs and swiped nine bases, ranking third among Jackets in both categories ... Tied for fourth in the ACC with five triples ... Had seven multi-hit games, including a 3-for-4 day with three RBI against Syracuse on March 8 and a 3-for-4 effort against Jacksonville State on April 20 ... Homered and drove in five runs, including a grand slam, in a 5-1 win over Virginia, on March 31 ... Posted two or more hits in four consecutive games from April 20-26 ... Made just two errors in center field, posting a .969 fielding percentage in 64 chances ... ACC Academic Honor Roll.

As a Freshman (2001): Played in 47 games as a rookie, making 40 starts, primarily in center field ... One of Tech's top outfielders, as her speed proved to be a major plus in center field ... Ranked fourth on the team with 15 runs scored and was second with six stolen bases ... Was only thrown out once in seven attempted steals ... Top game of the season came in Tech's first win over Eastern Michigan on March 6 ... She tripled, drove in a run and scored twice in two at-bats in that contest ... ACC Academic Honor Roll.

High School: Earned three letters in softball at Foothill High School and also lettered for two seasons on the volleyball team ... Was the team captain of the softball team in 2000 ... Helped lead team to a 1998 undefeated Tri-County Athletic League season ... Earned TCAL allleague honors in 1998 ... Team won the 1999 and 2000 East Bay Athletic League titles ... Was a member of the 2000 California All-State team for medium-size schools. along with being named to the Valley Times Top 100 athletes ... Named an EBAL first-team All-League selection in 1999 and 2000 ... Foothill High School Female Athlete of the Year and Outstanding Offensive Player in 2000 ... Her Foothill team was ranked seventh in the national high school rankings ... A standout in the field for the Falcons as she posted a .990 fielding percentage while playing both first base and outfield.

> Personal: Sara Lynn Wissmann ... Born Sept. 12, 1982 ... Majoring in management at Tech ... Parents are Karl and Lori Wissmann.



Wissmann's Career Highs

AB 5, Mercer, 3/30/03

SENIOR SARA WISSMANN

- R 2 (5 times), most recent: Mercer, 4/26/02
- H 3 (3 times), most recent: Mercer, 3/30/03
- RBI 5 (2 times), most recent: Mercer, 3/30/03
- HR 1 (6 times), most recent: Mercer, 3/30/03
- **BB** 2 (5 times), most recent: Auburn, 5/2/03

GETTING TO KNOW WISSMANN

POST-SCHOOL AMBITION Sports Management, Sports Bar Owner

GREATEST INFLUENCE ON ATHLETIC CAREER Parents and Old Coaches

ATHLETE SHE MOST ADMIRES John Elway

FAVORITE BOOK

FAVORITE T.V. SHOW Friends

FAVORITE MOVIE Dumb & Dumber, Gladiator

CD PLAYING IN CAR RIGHT NOW Toby Keith

FAVORITE MUSICIAN(S) Garth Brooks, Sublime, Lynard Skynard

FAVORITE VACATION SPOT Lake Almanor

SINGLE GREATEST SPORTS MOMENT TO DATE Drove in five runs and hit a grand slam against Virginia (3/31/01)

ANOTHER SPORT YOU WOULD WANT TO PLAY AT TECH Football

> OTHER SCHOOLS THAT RECRUITED YOU Santa Clara, Columbia


MOST INTERESTING THING YOU DID LAST SUMMER Went Camping for two weeks

PAGE II

	WISSMANN'S CAREER STATISTICS																			
YEAR	AVG.	GP-GS	AB	R	Н	2B	3B	HR	RBI	SLG%	BB	SO	OB%	SF	SH	SB-ATT	PO	Α	Ε	FLD%
2003	.214	59-56	154	16	33	4	0	2	17	.279	16	38	.288	0	2	8-10	59	2	2	.968
2002	.257	69-66	187	26	48	6	5	4	33	.406	14	34	.310	1	3	9-11	59	3	2	.969
2001	.125	47-40	88	15	11	2	1	0	1	.170	3	19	.163	0	9	6-7	48	3	6	.895
Totals	.214	175-162	429	57	92	12	6	6	51	.312	33	91	.273	1	14	23-28	166	8	10	.946



JUNIOR LIZ BARTLE



As a Sophomore (2003): Played in 39 games for the Yellow Jackets, starting in 23 of them ... Tallied 13 hits in 70 at bats ... Slugged four doubles, one home run and drove in eight runs for Tech ... Had a .293 onbase percentage and a .286 slugging percentage ... Named ACC Player of the Week on March 6, after hitting .636, with five runs batted in, three doubles and one home

for the week ... Went 3-for-3, with two RBIs, a double and a home run against Bradley on March 1 ... Finished 4-for-6, with two doubles and two RBIs in a doubleheader versus Georgia State on

2003

run

March 2 ... Posted a 2-for-3 performance against Georgia Southern on Feb. 16, tallying a double and two RBIs in the game.

At Young Harris (2002): Set single-season school records for home runs (15) and runs batted in (52) at Young Harris College ... Earned all-conference honors as a catcher/designated player ... Named to conference's all-tournament team ... Ranked among the NJCAA's top 10 in homers.

High School: Team captain as a senior at J.P. Taravella High School in Coral Springs, Fla. ... Also earned three letters at Plantation High School in Plantation, Fla. ... First-team all-state selection as a senior ... Runner-up for state player of the year in 2001 ... Four-time all-county selection ... Competed in North-South All-Star Game ... Also swam for four season and played three years of basketball ... Held over a 3.0 grade point average all three years of high school.

Personal: Elizabeth Leona Bartle ... Daughter of Rick and Denise Bartle ... Born Sept. 28, 1983, in Plantation, Fla. ... Majoring in management at Tech ... Brother Ricky plays baseball at St. Andrews Presbyterian College in Laurinburg, N.C. ... Sister Tino plays softball at Pensacole Junior College ... Father played football and mother played volleyball at Youngstown State.



Bartle's Career Highs

- AB 4 (2 times), most recent: St. Mary's, 3/6/03
- 2, Bradley, 3/1/03 R H 3. Bradley, 3/1/03
- RBI 2 (3 times), most recent: Georgia State, 3/2/03
- 1, Bradley, 3/1/03 HR
- RR 2 (3 times), most recent: Alabama, 4/26/03

GETTING TO KNOW BARTLE

POST-SCHOOL AMBITION Pursue a career in Sports Management

GREATEST INFLUENCE ON ATHLETIC CAREER Father

ATHLETE SHE MOST ADMIRES Mike Vick (Atlanta Falcons)

> **FAVORITE BOOK** A Stranger is Walking

FAVORITE T.V. SHOW The Simpsons

> **FAVORITE MOVIE** Finding Nemo

FAVORITE MUSICIAN(S) Bush

FAVORITE VACATION SPOT Orlando, Fla.

SINGLE GREATEST SPORTS MOMENT TO DATE Winning a Regional Championship in high school

ANOTHER SPORT YOU WOULD WANT TO PLAY AT TECH Cheerleading

OTHER SCHOOLS THAT RECRUITED YOU


North Carolina, St. John's, Boston

MOST INTERESTING THING YOU **DID LAST SUMMER** Worked for Delta

PERSON YOU'D MOST LIKE TO MEET John F. Kennedy

BARTLE'S CAREER STATISTICS YEAR AVG. GP-GS AB R н 2B 3B HR RBI SLG% BB SO OB% SF SH SB-ATT PO Α Е FLD% 13 30 0 0 .186 39-23 70 5 4 0 1 8 .286 11 .293 1 1 0-0 0 .000

2004 GEORGIA TECH SOFTBALL 24 GE 12



As a Sophomore (2003): Started in all 62 games for the Jackets ... Led Tech in the postseason with a .381 batting average ... Went 5-for-8 in the ACC Tournament with two doubles en route to being selected to the alltournament team ... Finished second on the Tech squad with a .272 batting average, 28 runs batted in, .393 slugging percentage and .353 on-base percentage ... Was a perfect 5-for-5 in stolen bases ... Carried a .964 fielding percentage at first base ... Led the team with five sacrifice fly hits and ranked second on the team with seven sacrifice bunts ... Tallied the third most walks (20) on the team ... Tied for first on the squad with two triples ... Tallied 48 hits in 173 at bats, along with 29 runs scored, seven doubles and three home runs ... Recorded 11 multihit games for Tech ... Went 3-for-3 in the opening game of the Mississippi State doubleheader on April 14, ending with a career-high four RBIs ... Hit a grand slam home run against Georgia State on March 2 ... Finished the Mercer (3/30) game 3for-4, with three RBIs.

As a Freshman (2002): Started 63 games, mostly at first base ... Also saw action at second base and in the outfield ... Ranked

JUNIOR KATIE DONOVAN fourth on the team with a .267 batting average and tied for third with 26 runs scored ... Also finished the season with 29 walks and a .374 on-base percentage, ranking

second on the team in both areas ... Had 46 hits,

including nine doubles and three triples ... Posted 10

multi-hit games ... Also swiped five bases in five attempts ... A key part of Tech's postseason run, as she was named to the all-tournament teams for both the ACC Championship and NCAA Regional ... Hit safely in six of the Jackets' eight postseason games (12-for-29) ... Tied a school record with four hits against Florida

State in the NCAA Regional on May 19 ... Also had three

hits against the Seminoles in regional play on May 17

... Plated Tech's first run with a single in the Jackets' 2-

0 win over No. 21 Florida State at the conference tourney

... Drove in the game-winning runs in a 3-1 win over No. 18 Alabama with a two-run single in the 10th inning at

the NCAA Regional on May 16 ... ACC Academic Honor

High School: Three-year letterwinner as a second

baseman at Harrison High School ... All-county

honorable mention choice in 1999 and 2000 ... Helped

Heisman.

Harrison to Georgia state title in 2000, as well as

three regional titles (1998-2000) ... Served as

team captain for one season ... Also played

basketball for two seasons, earning one letter

... Honor roll student ... Member of Beta Club

... Student government representative ...

Nominated for Wendy's High School

Personal: Katherine Alanna

Donovan ... Born March 30, 1983

... Daughter of Sam and Martha

Donovan ... Majoring in

management at Tech.

Roll.

Donovan's Career Highs 5 (2 times), most recent: Fla. State, 5/19/02 3 (2 times), most recent: Mercer, 3/30/03 4, Florida State, 5/19/02 4 (2 times), most recent; Miss, State, 4/14/03 1 (3 times), most recent: Miss. State, 4/14/03

3. Charleston Southern, 3/23/02 RR

AB

н

RBI

HR

GETTING TO KNOW DONOVAN

POST-SCHOOL AMBITION Pursue a Nursing Degree and work in Hospital Administration

GREATEST INFLUENCE ON ATHLETIC CAREER Parents

> **FAVORITE BOOK** The Bible

FAVORITE T.V. SHOW Friends, Sportscenter

FAVORITE MOVIE Sweet Home Alabama

CD PLAYING IN CAR RIGHT NOW Toby Keith-SHOCKI'NY'ALL

FAVORITE MUSICIAN(S) Third Day, Tim McGraw, Toby Keith

FAVORITE VACATION SPOT Any Place Warm with a Beach

SINGLE GREATEST SPORTS MOMENT TO DATE Winning ACC Championship in 2002 and going to NCAA Tournament

OTHER SCHOOLS THAT **RECRUITED YOU** Auburn, Tennessee Tech

MOST INTERESTING THING YOU **DID LAST SUMMER** A spontaneous road trip to Tybee Island.


BEST FRIEND ON ANOTHER TEAM Marianne Novak (Tennessee Tech)

PAGE 13

DONOVAN'S CAREER STATISTICS YEAR AVG. GP-GS AB R н 2B 3B HR **RBI SLG%** BB SO OB% SF SH SB-ATT PO Α Е FLD% 2003 .277 62-62 181 29 48 7 2 3 28 .393 20 26 .353 5 7 5-5 303 23 12 .964 172 46 9 3 0 15 .355 29 21 .374 8 5-5 27 10 2002 .267 68-63 26 326 .972 Totals .277 130-125 345 55 94 16 5 43 .374 49 47 .364 6 15 10-10 629 50 22 3 .969

2004 GEORGIA TECH SOFTBALL

JUNIOR KIRIN KUMAR



As a Sophomore (2003): Started in 55 of the 60 games played in for Tech ... Led the Jackets in the NCAA Regional, in Tuscaloosa, Ala., with a .375 batting average, going 3-for-8 with an RBI ... Hit .238 for the season ... Posted a .301 onbase percentage ... Had three stolen bases in four attempts ... Scored 13 times on the year ... Had 11 walks on the season ... Drove in 11 runs for Tech ... Tallied five multi-hit games on the season ... Opened up the season with a 2-for-3 performance against Boston College on Feb. 8, ending with a season-high two runs batted in ... Scored the insurance run against North Carolina in the opening game of the ACC Tournament on May 9.

As a Freshman (2002): Started 44 games, mostly in left field ... Posted a .256 average at the plate (30-for-117), while tallying four doubles and 12 runs batted in ... Led Tech with 11 sacrifice bunts ... Raised her batting average from .184 on March 19 to .282 on April 6 ... Owned five multi-hit games ... Went 2-for-2 with two runs scored and two RBI in the first game versus Georgia Southern on April 3 ... Had stolen five bases in seven attempts ... Provided solid defense in the outfield, committing just one error in 43 chances ... Posted a .977 fielding percentage ... ACC Academic Honor Roll.

High School: Three-time letterwinner and two-time team captain at Fountain Valley High School ... First-team all-league choice as a senior ... Earned defensive player of the year honors in 2000 and '01 ... Holds season school records for sacrifice bunts, lowest strikeout percentage and highest fielding percentage ... Earned all-tournament honors at the 2001 Woodbridge Tournament, while leading her team to the victory ... As a senior, participated in the North vs. South and American vs. National all-star games ... Also played basketball for three seasons, serving as team captain one year ... Earned second-team all-league honors as a junior point guard ... Four-year honor roll student.

Personal: Kirin Sood Kumar ... Daughter of Vipin and Preeti Kumar ... Born Sept. 30, 1983 ... Majoring in management at Tech.



 Kumar's Career Highs

 AB
 4 (9 times), most recent: Mercer, 3/30/03

 R
 2 (2 times), most recent: Ga. Southern, 4/3/02

 H
 2 (10 times), most recent: Mercer, 3/30/03

 RBI
 2 (2 times), most recent: Mercer, 3/30/03

 RBI
 2 (2 times), most recent: BC, 2/8/03

 HR
 0

 BB
 1 (17 times), most recent: FSU, 5/4/03

GETTING TO KNOW KUMAR

POST-SCHOOL AMBITION Eventually attend Graduate School

> GREATEST INFLUENCE ON ATHLETIC CAREER Family

ATHLETE SHE MOST ADMIRES Brett Butler

> FAVORITE T.V. SHOW C.S.I

FAVORITE MOVIE Bend It Like Beckham

CD PLAYING IN CAR RIGHT NOW Mixed CD

> FAVORITE MUSICIAN(S) RDB

FAVORITE VACATION SPOT India

SINGLE GREATEST SPORTS MOMENT TO DATE Receiving an at-large bid for regionals last year and winning ACC title in 2002

ANOTHER SPORT YOU WOULD WANT TO PLAY AT TECH Basketball

OTHER SCHOOLS THAT RECRUITED YOU Long Island, Louisiana-Monroe

MOST INTERESTING THING YOU DID LAST SUMMER Traveled to India

PERSON YOU'D MOST LIKE TO MEET John F. Kennedy or the Rock

								Kun	IAR'	s Cari	EER S	Stati	STICS							
YEAR	AVG.	GP-GS	AB	R	н	2B	3B	HR	RBI	SLG%	BB	SO	OB%	SF	SH	SB-ATT	PO	Α	Е	FLD%
2003	238	60-55	143	18	34	3	0	0	8	.259	11	16	.301	0	9	3-4	54	0	1	.982
2002	.256	59-44	117	25	30	4	0	0	12	.291	5	2	.290	1	11	5-7	41	1	1	.977
Totals	.246	119-99	260	43	64	7	0	0	20	.273	16	18	.296	1	20	8-11	95	1	2	.980

PAGE IH 🏐 2004 GEORGIA TECH SOFTBALL

JUNIOR ALL-AMERICAN CANDIDATE JESSICA SALLINGER



As a Sophomore (2003): Led the ACC in strikeouts (337), strikeouts per game (9.46), opponent batting average (.139) and complete games (32) ... Finished second in the conference with nine complete game shutouts and 41 appearances ... Tallied 22 wins on the season, third in the ACC ... Earned All-ACC honors ... Ended the

season with a 22-17 overall mark ... Posted a team best 1.26 ERA, finishing 36th in the NCAA ... Ranked 11th in the nation in strikeouts per game ... Went 1-2 at the NCAA Regional, in Tuscaloosa, Ala., with an 1.92 ERA ... Fired a nine-inning nohitter against perennial power Stanford in the elimination bracket of the regional, striking out three Cardinal hitters in the 1-0 win ... Threw 22 innings at the regional, striking out 17, walking nine and surrendered six earned runs en route being named to the NCAA Regional tournament team ... Her 22 wins are second most by a Tech pitcher in any season, bettered only by her 28 wins ... Tied her single-season records in games and strikeouts ... Broke her school record with 19 consecutive innings pitched from Feb. 25-March covering a four-game span ... Struck school record 17 (9.0 innings) against Oakland on Feb. 23 and

Maryland (9.0 innings) on March 22 ... Had 14 games with 10 or more strikeouts ... Tallied eight one-hitters on the season, highlighted by a one-hit, 1-0 loss to NCAA runnerup California (8.0 innings), striking out seven on March 8 ... Fanned 15 batters in 7.2 innings on March 23 against Troy State ... Threw a four-hit, complete game to down the 17th ranked Alabama Crimson Tide 2-1 on April 26 ... Struck out 15 Princeton batters in a one-hitter on March 16.

As a Freshman (2002): One of the nation's most dominant pitchers ... Named the ACC Rookie of the Year and earned all-region honors from the NFCA ... Established Tech singleseason records with 28 victories, 337 strikeouts, 32 complete games and 257.0 innings pitched ... Led the team and ranked second in the ACC with a 1.17 ERA ... Named MVP of the ACC Championship, as she recorded all three of Tech's victories in the tournament ... She allowed just one earned run, while striking out a league record 29 batters, in 23 innings at the event ... At the tournament, she also posted a 17-inning scoreless inning streak ... Also named to the all-tournament team for the NCAA Regional, where she earned three wins and recorded 50 strikeouts in 35.2 innings pitched ... Ended the season ranked 12th nationally in both strikeouts per seven innings (9.2) and victories ... Also finished 44th nationally in ERA ... Ranked among the ACC's top three in all 10 pitching categories ... Led the conference in strikeouts and opponent batting average ... Notched 14 double-digit strikeout games, including a school-record 15 against Chattanooga at the NCAA Regional on May 18 ... Also fanned 14 at Jacksonville State on April 20 ... Struck out 13 on five occasions, highlighted by a nine-inning win over Maryland in the ACC tourney and

a 10-inning victory over Alabama at the NCAA Regional ... Struck out 12 and allowed just four hits in a win over then-No. 17 lowa on March 8 ... Allowed just one run and five hits in a win over No. 25 Georgia on April 28 ... Tossed a five-inning no-hitter in her collegiate debut against Gardner-Webb on Feb. 10 ... Also nohit Georgia Southern six days later ... Had 32 complete games in 36 starts, while tossing 12 shutouts ... Went 3-1 with a 2.04 ERA in conference play ... Went 3-for-16 at the plate with one ble.

High School: Georgia Pitcher of the Year in 2001 ... Led Harrison to state title as a senior ... Named a Georgia All-Star in 2000-01 ... Three-time first-team all-state selection (1999-2001) ... Posted a 0.00 earned run average as a senior ... Tossed a one-hitter in the North-South All-Star game ... Also lettered in basketball for two years ... Graduated with honors.

Personal: Jessica Carmen Sallinger ... Daughter of Bob and Sherri Sallinger ... Born Aug. 2, 1983 ... Father played for the New York Mets ... Majoring in management.



Sallinger's Career Highs IP 10.0, Alabama, 5/16/02 K 17 (2 times), most recent: Maryland, 3/22/03 H 0 0 3 times), most recent Stanford, 5/16/03 R* 0, (21 times), most recent Stanford, 5/16/03 *must have pitched at least five innings GETTING TO KNOW SALLINGER POST-SCHOOL AMBITION

Play Softball Professionally

GREATEST INFLUENCE ON ATHLETIC CAREER Father

ATHLETE SHE MOST ADMIRES John Smoltz (Atlanta Braves)

> FAVORITE BOOK Polor Express

FAVORITE T.V. SHOW Friends

FAVORITE MOVIE Pirates of the Caribbean

CD PLAYING IN CAR RIGHT NOW Dixie Chicks Live

> FAVORITE MUSICIAN(S) Jimmy Buffett, Lonestar

FAVORITE VACATION SPOT Cayman Islands

SINGLE GREATEST SPORTS MOMENT TO DATE Winning ACC title in 2002

ANOTHER SPORT YOU WOULD WANT TO PLAY AT TECH Water Polo

OTHER SCHOOLS THAT RECRUITED YOU Florida State, Georgia State, Georgia

BEST FRIEND ON ANOTHER TEAM Emily Pritchett (Georgia State)

PAGE IS

						SALI		SER'S	Сар	REE	r P	тсн	NG S	Бта	гізт	ics						
YEAR	W-L	ERA	APP	GS	CG	SH/CB	sv	IP	Н	R	ER	BB	SO	2B	3B	HR	B/AVG.	WP	PO	Α	Е	FLD%
2003	22-17	1.26	41	35	32	9/1	0	249.1	117	66	45	98	337	19	2	12	.139	5	11	38	7	.875
2002	28-9	1.17	43	36	32	12/2	3	257.0	154	58	43	127	337	23	4	10	.176	0	12	47	2	.967
Totals	50-26	1.22	84	71	64	21/3	3	506.1	271	124	88	225	674	42	6	22	.158	5	23	85	9	.923
						SAL	LIN	ger's	CA	REE	R F	וודדו	NG S	TAT	ISTI	cs						
YEAR	AVG.	GP-G	S AE	3 R	Н	2B 3B	HF	r RBI	SLO	G%	BB	SO	OB%	5	SF	SH	SB-A	TT	PO	Α	Е	FLD%
2002	.188	7-4	16	6 O	3	1 0	0	0	.2	50	0	4	.188		0	0	0-0)	12	47	2	.967

2004 GEORGIA TECH SOFTBALL 👒

double.

t o

all-

t h e

single

in 2002

complete

o w n

scoreless

out a

2

SOPHOMORES AMY HOSIER & LAUREN SCHLECHTE




As a Freshman (2003): Played in 44 games for the Jackets, starting in nine of them ... Provided depth in the outfield ... Tallied two hits, one double and one RBI in 29 at bats ... Made all seven plays in the outfield for a 1.000 fielding percentage ... Walked four times on the season and had one sacrifice bunt ... Top performance came in the ACC Tournament as she went 1-for-2, with a double and a run scored against Virginia on May 10 ... Went 1-for-3 against Auburn on May 2.

High outfielder High

а

School: Earned four letters as an for coach Ray Baker at Lakewood School ... Served as team captain for two seasons ... First-team all-conference selection in 1999 and 2001 ... Earned honorable mention all-state honors as senior ... Helped team to 1998 Colorado state title ... Played in the Colorado Coaches Girl's Softball Association All-Star Game ... Also played three years of basketball as a point quard ... Team captain one season ... Fouryear academic letterwinner ... Honor Roll student for four years.

Personal: Amy Jean Hosier ... Daughter of Neil and Carrie Gardner ... Born Nov. 21, 1983, in Denver, Colo. ... Majoring in management.



As a Freshman (2003): Started in 28 of the 32 games played in for Tech ... Posted a .941 fielding percentage at third base ... Had a .292 on-base percentage ... Tallied 15 hits, four RBIs, three doubles and one home run in 78 at bats ... Walked 10 times on the year ... Finished a perfect 2-for-2 against nationally-ranked Oregon State with two doubles and a walk on March 8 ... Went 2-for-3, with a home run and two runs batted in versus Princeton on March 16.

High School: Four-year softball at Oakville High second-team all-state base in 2001 ... Twoconference honoree 01) ... First-team alldistrict as a senior ... Also played basketball for two seasons, earning team MVP honors in 1999 ... Member of student council ... Four-year class representative Member of French Club and National French Honor Society Honor Roll student for all four Earned Who's Who Award as freshman and senior ... historian for C.O.E.

Personal: Lauren Christine ... Daughter of Don and Schlechte ... Born March 1984, in St. Louis, Mo. ... Majoring in science, technology and culture.

letterwinner in School ... Earned honors at third time all-(2000-


> years ... а Served as

н

Schlechte Julie 26.



Hosier's Career Highs 3 (3 times), most recent: Auburn, 5/2/03 1 (11 times), most recent: Virginia, 5/10/03 1 (2 times), most recent: Virginia, 5/10/03 н RBI 1, Florida State, 5/9/03 HR 1 (4 times), most recent: Virginia, 5/10/03 BB GETTING TO KNOW HOSIER ATHLETE SHE MOST ADMIRES FAVORITE BOOK FAVORITE T.V. SHOW FAVORITE MOVIE CD PLAYING IN CAR RIGHT NOW SINGLE GREATEST SPORTS MOMENT TO DATE Winning a State title in high school ANOTHER SPORT YOU WOULD WANT TO PLAY AT TECH Water Polo BEST FRIEND ON ANOTHER TEAM Beth Skidmore and Katie Clark



4 (5 times), most recent: Georgia Southern, 4/21/03 AB 1 (5 times), most recent: Mississippi State, 4/14/03 2 (2 times), most recent; Princeton, 3/16/03 RBI 2, Princeton, 3/16/03 HR 1, Princeton, 3/16/03 RR 2, Mississippi State, 4/14/03

GETTING TO KNOW SCHLECHTE POST-SCHOOL AMBITION GREATEST INFLUENCE ON ATHLETIC CAREER ATHLETE SHE MOST ADMIRES Rolen (St. Louis Card FAVORITE BOOK mortem by Patricia Cornwell FAVORITE T.V. SHOW FAVORITE MOVIE CD PLAYING IN CAR RIGHT NOW board Confessional: Unplu FAVORITE MUSICIAN(S) Dave Matthews Band FAVORITE VACATION SPOT Hawaii ANOTHER SPORT YOU WOULD WANT TO PLAY AT TECH Backetball OTHER SCHOOLS THAT RECRUITED YOU Missouri, McKendree PERSON YOU'D MOST LIKE TO MEET

								Hc	SIER	's Ca	REEI	r St	ATISTIC	cs						
YEAR	AVG.	GP-GS	AB	R	Н	2B	3B	HR	RBI	SLG%	BB	SO	OB%	SF	SH	SB-ATT	PO	Α	Е	FLD%
2003	.069	44-9	29	11	2	1	0	0	1	.103	4	10	.182	0	1	0-1	6	1	0	1.000
								Sсні	ECH	те's C		ER	Statis	TICS						
YEAR	AVG.	GP-GS	AB	R	н	2B	3B	HR	RBI	SLG%	BB	SO	OB%	SF	SH	SB-ATT	PO	Α	Е	FLD%
2003	.192	34-28	78	5	15	3	0	1	4	.269	10	42	.292	0	0	0-0	36	44	5	.941

2004 GEORGIA TECH SOFTBALL PAGE 16

FRESHMEN KRISTINA HULL & SARAH WOOD



High School: Was a four-year letterwinner at Rampart High School and Doherty High School ... Named 5A all-state in 2003 ... Garnered first team all-county and all-area honors in 2001, 2002 and 2003 ... Colorado Springs allstar as a senior ... Honorable mention all-area in 2000 ... Elected team captain ... Lettered in basketball in four seasons as a forward/center ... Selected as team captain as a senior ... Second team 5A all-area in 2002-03 ... Was a two-year letterwinner in track at Rampart High School ... Competed in the 4x400, 300-meter hurdles, 4x200, 4x800, high jump and long jump ... Helped relay teams earn all-state and all-area honors in 2000 ... Member of the school Choir and DECA ... Graduated in the top seven percent of her class ... National Honor Roll.

Personal: Born Kristina Kaye Hull on March 3, 1985, in Madison, Wis. ... Nickname is Kris ... Parents are Mitch and Peggy Hull ... Has an older sister, Courtney (21) and a younger brother, Calyn (16) ... Father was a Big 10 champion at the University of Wisconsin in wrestling and was an alternate for the United States Olympic team ... Enjoys singing ... Majoring in science, technology and culture.



High School: Was a four-year letterwinner at Walton High School under coach Nada Hlohovsky ... Garnered all-state, all-county and all-league honors as a junior and senior ... Voted as the Player of the Year as a senior ... Named most valuable player in 2001 and 2002 ... Helped guide her team to a regional championship in 2001 ... Participated in the North-South All-Star game ... Fanned 173 batters in 149 innings pitched and carried a 0.49 ERA as a senior ... Hit .344 with 21 runs scored, four home runs and drove in 24 runs in senior season ... Member of the FCA and the Interact Community Service club ... Recipient of the Ray Kroc Youth Achievement Award in 2003 ... Part of the Champions for Christ.

Personal: Born Sarah Kathryn Wood on Jan. 17, 1985, in Atlanta, Ga. ... Youngest of four children ... Parents are Richard and Vicky Wood ... Has two older sisters, Andry Kennedy (32) and Heather Wood (20), and one older brother, Nick (20) ... Majoring in international affairs. GETTING TO KNOW HULL

POST-SCHOOL AMBITION Become a Broadcaster on ESPN

GREATEST INFLUENCE ON ATHLETIC CAREER Parents

> ATHLETE SHE MOST ADMIRES Nicole Trimboli (Nebraska)

> > FAVORITE BOOK A Child Novelist

FAVORITE T.V. SHOW Everything on MTV, Friends, Reality Shows

> FAVORITE MOVIE Sister Act 2

FAVORITE MUSICIAN(S) Jason Mraz

FAVORITE VACATION SPOT Colorado Springs

SINGLE GREATEST SPORTS MOMENT TO DATE Leading her high school basketball team to the state title game after holding the other team's best player to eight points.

ANOTHER SPORT YOU WOULD WANT TO PLAY AT TECH Basketball

OTHER SCHOOLS THAT RECRUITED YOU Middle Tennessee State, Troy State, Wisconsin

PERSON YOU'D MOST LIKE TO MEET Colin Ferrell

GETTING TO KNOW WOOD

POST-SCHOOL AMBITION Travel the World

GREATEST INFLUENCE ON ATHLETIC CAREER Parents and Pitching Coach (Stacy Tamborra)

ATHLETE SHE MOST ADMIRES Michelle Smith and John Smoltz (Atlanta Braves)

> FAVORITE BOOK The Bible

FAVORITE T.V. SHOW Trading Spaces

FAVORITE MOVIE Legally Blonde

CD PLAYING IN CAR RIGHT NOW David Crowder Band-Illuminate

> FAVORITE MUSICIAN(S) Third Day

FAVORITE VACATION SPOT Hilton Head

SINGLE GREATEST SPORTS MOMENT TO DATE Threw 52 consecutive scoreless innings in state playoffs

ANOTHER SPORT YOU WOULD WANT TO PLAY AT TECH Football

OTHER SCHOOLS THAT RECRUITED YOU NC State, Georgia, Troy State

BEST FRIEND ON ANOTHER TEAM Lindsey Gerheim (West Point)

PAGE 17

2004 GEORGIA TECH SOFTBALL

HEAD COACH EHREN EARLEYWINE



After serving as the top assistant coach in the two most successful seasons in Georgia Tech softball history, Ehren Earleywine enters his first season as head coach.

A member of the U.S.A men's fastpitch softball squad, Earleywine served as the Yellow Jackets' hitting and infield coach, as well as the squad's first base coach in 2002 and 2003.

Tech made its only NCAA Tournament appearances in these two seasons and captured the team's first Atlantic Coast Conference title in 2002. Tech won 90 games in that span, including a school record 52 in 2002 where the Yellow Jackets came within one win of the College

World Series.

Under his guidance, Tech broke 16 hitting records and tied two ACC records. As the infield coach, Earleywine helped guide the Jackets to a school record .974 fielding percentage in 2002 and a final ranking of fourth in the country. Georgia Tech's defense led the ACC in both 2002 and 2003.

A standout in men's major fastpitch softball, Earleywine has been a four-time member of Team U.S.A (1998, '99, 2002, '03), including being named captain for the last two years. In 2002, Team USA captured its first-ever Gold Medal in the Pan Am Qualifier, where he hit .429. At the 2003 Pan Am Games, hosted by the Dominican Republic, Earleywine helped lead the United States to a Silver Medal. He is a six-time ASA All-American and was an All-World selection in 1999 by the International Softball Congress.

Prior to coming to Tech, Earleywine was an assistant

baseball coach at Texas A&M-

PAGE 18

Corpus Christi in 2000. He guided the Islander offense to a team batting average of .322 in their inaugural season.

Before Texas A&M-Corpus Christi, Earleywine was head coach at Westminster College from 1997-99. He led the Blue Jays to an overall record of 65-44 and one conference title during his tenure. He also served as an assistant coach from 1994-97, under the guidance of former Major League Baseball outfielder, Phil Bradley.

Earleywine played one year of collegiate baseball at Southwest Missouri State before transferring to Westminster College for the remainder of his collegiate career. During his three seasons for the Blue Jays, Earleywine set seven school records and became a two-time all-conference selection.

A graduate of Westminster College in 1994, Earleywine earned a bachelor's degree in business administration.


A native of Jefferson City, Mo., Ehren and his wife Lisa, reside in Atlanta with their son Connor.

The Earleywine File Full Name: Ehren Earleywine Birthdate: Nov. 4, 1970 Education: Westminster College, B.S. in business administration.

Coaching Background

2003-present: Head coach, Georgia Tech
2001-03: Assistant coach, Georgia Tech, top assistant in charge of hitters and infielders.
2000: Assistant coach (baseball), Texas A&M-Corpus Christi, in

charge of hitters.



1997-99: Head coach (baseball), Westminster College, led team to conference title in 1999 and guided Blue Jays to an overall record of 65-44.


1994-97: Assistant coach (baseball), Westminster College, helped with infielders and hitters.

Playing Career

1998-2003: Member of Team USA men's fastpitch team ... helped team win Gold in 2002 Pan Am qualifier and guided Team USA to a Silver Medal in 2003 Pan Am Games ... Named co-captain for 2002 and 2003 ... Six-time ASA All-American selection and 1999 All-World selection by International Softball Congress

1991-94: Three-year letterwinner at Westminster College ... Holds seven school records.


1990-91: One-year letterwinner at Southwest Missouri State.



Earleywine Family: Ehren with Wife Lisa and son Connor.



2004 GEORGIA TECH SOFTBALL



John Bargfeldt enters his first season as assistant coach at Georgia Tech. Bargfeldt will handle the pitchers and catchers for the Yellow Jackets.

Bargfeldt has taught in a baseball/softball academy over the last three years in Indianapolis, Ind. The camps emphasized pitching, catching, hitting and fielding.

Before getting into softball, Bargfeldt was an assistant baseball coach at Anderson College in 1981. He worked with the pitchers and helped guide the team to its best winning percentage in school history.

As a collegian, Bargfeldt was a three-year letterwinner in baseball and football at Anderson University. He was named most valuable player in baseball in 1976 and football in 1977. He has since been inducted into the school's Hall of Fame.

Bargfeldt was drafted in the 31st round by the Chicago Cubs in 1977 as a pitcher/ outfielder and played minor league baseball for three seasons.

Bargfeldt recently served on the ASA Men's National Selection Committee and helped select the team that won the first ever Gold Medal at the 2002 Pan AM Games Qualifier. He has also served on the ASA Board of Directors from 2000-02 and was an ASA National Player Representative for that same two-year span.

Bargfeldt participated in men's fastpitch for 17 years and was an ASA All-American five times. He helped lead his major fastpitch team to an ASA National Championship in 1999 and a World title in 2000.

A 1981 graduate of Anderson University, Bargfeldt earned a bachelor's degree in physical education. The Fishers, Ind., native resides in Kennesaw, Ga., with his wife, Barbara, daughter Alexya (14) and son Jeb (8). His oldest son, Kenny (19), is on a baseball scholarship at Ball State University.



Serita Brooks enters her first season as assistant coach at Georgia Tech. Brooks works with the outfielders and assists with hitting and recruiting.

Before coming to Tech, Brooks worked at Champions Fastpitch Academy for the past year as an instructor for hitting and fielding.


The former All-American played for two seasons at Florida State and ranks among the school's all-time leaders in career stolen bases and batting average. She led the Seminoles to two straight NCAA Regional finals and final rankings of 15 and 17, in 2001 and 2000, respectively.

Brooks helped the Seminoles win the 2000 Atlantic Coast Conference Championship en route to garnering All-America (2nd team), all-region, All-ACC and All-ACC Tournament honors. Brooks was a two-time All-ACC, allregion and All-NCAA Tournament performer for the Seminoles from 2000-01.

In 2000, Brooks led the ACC in batting average (.401), hits (99), triples (8) and stolen bases (42). She also led the league in runs scored (58), triples (5) and stolen bases (55) in 2001. Brooks ranks fourth in Seminole history with 97 career stolen bases and a lifetime batting average of .351. She stands fifth in the ACC in career stolen bases.

Prior to attending Florida State, Brooks lettered for two seasons at North Florida C.C., earning all-conference honors in both seasons.

A native of Tuscaloosa, Ala., Brooks graduated from Florida State University with a bachelor's degree in sports management in 2002. She received an associate's degree from North Florida Community College in Art in 1999.




Felicia Coursey enters her first season as volunteer assistant coach at Georgia Tech. Coursey will work with the infielders and assist with hitting and on-campus recruiting.

Coursey was a two-year letterwinner for the Yellow Jackets from 2002-03. She ended her career with a lifetime batting average of .245 and a .982 fielding percentage at second base. Coursey hit 13 doubles, eight triples, four home runs and drove in 29 runs over the course of two seasons.

As a senior, Coursey started in all 62 games for the Jackets at second base. She hit .245 and led the team with 11 stolen bases. Posted a .985 fielding percentage in the middle of the infield. Ranked second on the team with 10 doubles, while driving in 18 runs, hitting two triples and two home runs. Tallied 13 multi-hit games for the Jackets.

In the classroom, Coursey garnered ACC Academic Honor Roll honors in both seasons she played at Tech.

The Conyers, Ga., native is majoring in science, technology and culture at Tech.



2004 GEORGIA TECH SOFTBALL PAGE 19





Administrative Assistant

Tonya Austhof is in her third season as Administrative Assistant for the Tech softball program. She also works with baseball, cross country, swimming and diving, tennis, track and field and volleyball.



* NN CRO 5BY Strength & Conditioning Coach

Ann Crosby enters her first year as strength and conditioning coach for the Georgia Tech softball team. Crosby also works with the men's and women's tennis teams.

Prior to coming to Tech, Crosby worked as the strength coach for the WUSA Champion Carolina Courage. She was with the Courage for three seasons.

Crosby also worked as a strength coach at Northwestern University from 1998-2001. She worked with all 19 teams at NU.

A native of Freeland, Mich., Crosby attended Western Michigan University where she graduated in 1998 with a bachelor's degree in exercise science, with an emphasis on biomedical science.

She, and her new husband Jon Crosby, reside in Atlanta.



SCOTT MacDONALD

Asst. Director of Sports Information

Scott MacDonald enters his first year as Assistant Sports Information Director at Georgia Tech. MacDonald serves as the primary contact for softball, men's and women's swimming and diving and men's and women's track and field.

Before coming to Tech, MacDonald served as an intern at the University of North Carolina in 2002-03. At Carolina, he was the primary contact for men's and women's cross country, softball and wrestling. Prior to Carolina, MacDonald was a graduate assistant at Oakland University in the sports information office from 1999-2002. There he worked with men's and women's basketball, baseball, women's soccer, softball and swimming and diving, along with serving as a part-time pitching coach for the baseball team. MacDonald graduated from Oakland with a master's degree in Public Administration in 2002.

As a collegiate athlete, MacDonald was a four-year letterwinner in baseball at Henry Ford C.C. (1994-96) and St. Andrews Presbyterian College (1996-98). He earned all-region and all-conference honors at Henry Ford after going 8-3 in 1996, leading the Hawks to two straight conference titles and a regional final in 1996, falling to eventual NJCAA II national champion Grand Rapids C.C.

At St. Andrews, MacDonald finished16-8 as the No. 1 starter and ranked nationally in strikeouts and ERA.

The Bloomfield Hills, Mich., native, also lettered in golf for two seasons at St. Andrews (1998-99). He graduated from SAPC in 1999 with a degree in sports management.



Ashley Roberts is in her first season as trainer for the Tech softball team. Roberts is a first-year graduate assistant at Georgia Tech.

A 2003 graduate of Erskine College in Due West, S.C., Roberts is pursuing her master's degree is sports medicine from Georgia State University. She graduated from Erskine with a degree in athletic training and a minor degree in biology.

Roberts, who is a Certified Athletic Trainer and a member of the National Athletic Trainers Association, worked with the men's basketball, men's cross country and women's soccer teams at Erskine College.

She is a native of Anderson, S.C.



ROB SKINNER

Dir. of Homer Rice Center/ Sports Nutrition

Rob Skinner is in his seventh year as the Director of Sports Nutrition at Georgia Tech. He is a registered and licensed dietitian (RD/LD), and is a certified American College of Sports Medicine Health Fitness Instructor. He has been a consultant for professional, collegiate and high school athletes and has worked at the U.S. Diving Training Camp.

Prior to coming to Georgia Tech, he gained a bachelor of science in both Education and Nutrition. Skinner has also completed a masters in exercise physiology from Georgia State. Prior to moving to the Flats, he was an Infantry Officer in the U.S. Army. He is married to the former Barbara Zomberg.



ROBERT SM/TH

Academic Services

Robert Smith enters his second year as academic advisor for the softball team. Additionally, Smith works with baseball and men's and women's swimming and diving.

Smith attended the University of Edinburgh in Scotland and graduated in 1996. He went on to receive a master's degree in American History at the University of Georgia in 1998. Smith is currently working on his PhD in History at Georgia.

Smith, and his wife Carolanne, reside in Atlanta.



ADMINISTRATION Dave Braine



Dr. G. Wayne Clough President

The chief engineer of Georgia Tech's determined effort to provide technological leadership in a changing world is Dr. G. Wayne Clough, the InstituteÕs tenth president and the first alumnus to serve in that capacity.

His leadership has made undergraduate education more dynamic. He implemented a required

computer initiative for all students, and oversaw the revision of the curriculum to include web-based enhancements. The next step was a broad initiative to engage students more fully with faculty in the classroom and research lab, and to create more student leadership opportunities. The positive impact is reflected in higher guality students and higher retention rates.

Sponsored research has also increased every year since Clough became president. Research expenditures now exceed \$340 million a year as Tech moves into exciting interdisciplinary fields like bioengineering, sustainable technology, and nanoscience.

CloughÕs skills as a civil engineer are evident in reshaping the campus to meet the needs of TechÕs world-class programs and students. He has overseen the construction of more than a dozen academic and research buildings, with several more on the drawing board. The campus is fully wired with 1,700 miles of fiber-optic cable and offers a comprehensive wireless environment as well.

To provide the additional resources required to reach this goal, Clough engineered the Campaign for Georgia Tech, which raised a record \$712 million in five years for 54 endowed faculty chairs, 233 endowed scholarships, eleven new buildings, and a host of academic, research and athletic programs.

Beyond campus, he gives Georgia Tech a face and voice in Washington, D.C., as a member of the PresidentÕs Council of Advisors on Science and Technology and the executive committee of the U.S. Council on Competitiveness, and as chair of the National Academy of Engineering committee on the Engineer of 2020.

Since Septemger, 2001, he has represented the Atlantic Coast Conference (ACC) on the National Collegiate Athletic Association (NCAA) Division I Board of Directors.

A native of Douglas, Georgia, Wayne Clough received his bachelorŐs and masterŐs degrees in civil engineering from Georgia Tech in 1964 and 1965. He earned a Ph.D. in civil engineering from the University of California, Berkeley in 1969.

He was provost and vice president for academic affairs at the University of Washington in Seattle when he answered the call to return to his alma mater as president in September of 1994. Prior to that, he had spent a decade at Virginia Tech as head of the Department of Civil Engineering, then as Dean of the College of Engineering. He also served on the faculties of Duke and Stanford universities.

A specialist in geotechnical and earthquake engineering, he is the author of more than 120 papers and reports, six book chapters, and several widely used geotechnical computer codes. He is presently a consultant to the San Francisco Bay Area Rapid Transit System for ongoing major seismic retrofitting. His other interests include technology and higher education policy, economic development, diversity in higher education, and technology in a global setting.

Closer to home, he serves on the Board of Advisors for Noro-Moseley Partners, the SoutheastŐs largest venture capital fund, and on the Board of Directors of Total System Services of Columbus, Ga. He is a member of the executive committees for the Metro Atlanta Chamber of Commerce and Central Atlanta Progress, and a trustee of the Georgia Research Alliance. Georgia Trend magazine routinely includes Clough on its list of the 100 most influential Georgians.

Among his many national awards for teaching and research, Clough holds seven from the American Society of Civil Engineers and is one of a select few to have been twice awarded the Norman Medal, civil engineeringŐs oldest honor. In 2001 he received the National Engineering Award from the American Association of Engineering Societies. He has been a member of the National Academy of Engineering for more than a decade.

Wayne and Anne Robinson Clough have been married for more than 30 years and have two grown children.



A national leader in his field, Georgia Tech Director of Athletics Dave Braine has made a career out of building successful programs. As he enters his seventh year at Tech, he has overseen tremendous growth in the Yellow Jackets' overall

DIRECTOR OF ATHLETICS

athletics program while positioning Georgia Tech for the future with ambitious building projects.

Braine, 60, has steered the Georgia Tech Rambling Wreck into the new millennium in successful fashion, using the Yellow Jackets' rich tradition as a guiding light along the way. He follows in the footsteps of four Tech greats of the past–John Heisman, William Alexander, Bobby Dodd and Dr. Homer Rice.

The centerpiece of Tech's current building campaign is the expansion of the historic football facility, Bobby Dodd Stadium at Grant Field, which will be complete this fall. The \$70 million project that raises capacity to 55,000 while adding numerous other amenities and improvements was completed in less than two years.

Also part of the project is the new Russ Chandler Baseball Stadium, a \$9.1 million facility completed in 2002 that seats 4,157 and is one of the nation's finest baseball parks.

This fall, Tech's men's and women's swimming and diving programs will move into one of the nation's most impressive aquatics venues. The Georgia Tech Aquatics Center will feature the competition pool from the 1996 Olympic Games in an enclosed, 1900-seat arena capable of hosting major national events.

Georgia Tech's overall athletics program has enjoyed unprecedented success during Braine's tenure, highlighted by a school-record bowl streak for the football program as well as remarkable growth in women's athletics and continued excellence in sports such as baseball and golf.

Other athletics highlights during Braine's tenure include six Top 10 national team finishes, No. 1 national rankings in baseball and golf, and nine Atlantic Coast Conference team titles in six different sports. Individual accomplishments range from Troy Matteson's 2002 NCAA title in golf to four NCAA runner-up finishes in women's track and cross country to Angelo Taylor's gold medal in track at the 2000 Sydney Olympic Games.

The addition of women's swimming and diving in 2001-02 is further evidence of Georgia Tech's commitment to women's athletics under Braine. In U.S. News & World Report's inaugural ranking of collegiate athletics programs in 2002, Tech was rated number two in the nation in gender equity.

Braine began his administrative career in 1978 when he was named an assistant director of athletics at Virginia. He then took a similar post at Fresno State in 1983 and was promoted to associate athletics director a year later. In 1985, Braine became Director of Athletics at Marshall University, where he remained until he was named Director of Athletics at Virginia Tech on January 1, 1988.

Braine's career as an assistant football coach included a two-year stint as the secondary coach at Georgia Tech in 1974-75 under Pepper Rodgers and also featured stops at Virginia (1976-77), VMI (1969-70) and Richmond (1971-73).

The Grove City, Pa., native earned both his bachelor's (1965) and master's (1966) degrees from the University of North Carolina, where he was a three-time football letterman. Braine is married to the former Carole Bowles of Richmond, Va., and the couple has four children and five grandchildren.





Paul Griffin Mo Sr. Assoc. Director of Athletics Assi

Mollie Simmons Mayfield Mary Asst. Dir. of Athletics for Business Assoc. Dir. o

Mary McElroy Assoc. Dir. of Athletics/S.W.A



Faculty Rep. for Athletics

2004 GEORGIA TECH SOFTBALL






Jack Thompson

Sr. Assoc. Director of Athletics

Bobby Robinson Jac Asst Director of Athletics Sr Assoc





2003: A Return to the NCAA Tournament

After advancing to the NCAA Regional final in 2002, the Georgia Tech softball team made its second straight appearance in the NCAA Tournament last season, receiving an at-large bid. The Yellow Jackets were selected as the No. 4 seed in the Tuscaloosa Regional, finising in fourth place with a 2-2 mark.

Tech ended the season with an overall record of 38-25. It was the seventh time in school history that the Yellow Jackets surpassed the 30-win plateau.

At the NCAA Tournament, Tech opened play against Big Ten opponent Illinois on May 15. Despite pounding out eight hits and overcoming a three-run deficit in the second inning, Tech dropped the opening game of the regional to the Fighting Illini, 5-3.

In Tech's next ballgame, junior pitcher Erin Voeltz (Westlake, Calif.) was perfect, throwing the first perfect game/no-hitter of her collegiate career against Southern University, as the Jackets cruised in five innings, 9-0. Voeltz struck out a career-high 11 in the game. Providing offense for Tech were juniors Tara Knudsen (Thornton, Colo.) and Tasha Waugh (Talala, Okla.) each smashing two home runs.

Not to be outdone by her counterpart in the next game, sophomore Jessica Sallinger (Kennesaw, Ga.) answered Voeltz's perfect game with a no-hitter against perennial power Stanford as Tech squeaked by the Cardinal, 1-0, in nine innings on May 16. Senior Lindsay Wood (Marietta, Ga.) delivered the gamewinning hit as she sent a ball into the corner for a double to provide the Jackets with the only run of the game. Sallinger ended the game with three strikeouts and four walks.

Game 11 of the NCAA Regional pitted Georgia Tech against Massachusetts. Sallinger threw another gem for the Jackets, allowing just two hits in the game while striking out eight. However, that was not enough for the Rambling Wreck as UMass starter Kaila Holtz fired a three-hitter to propel the Minutewomen to a 2-0 victory and end Tech's season. Earning NCAA all-tournament honors for the second consecutive season was Sallinger. She ended the NCAA Tournament with an overall record of 1-2, striking out 17 batters in 22 innings and carrying an ERA of 1.91.

The 2003 Atlantic Coast Conference Tournament was held in Tallahassee, Fla., where Tech claimed its first ACC title in 2002. As the No. 3 seed, Tech knocked off No. 2 seed North Carolina in the opener by a 3-1 tally. Waugh delivered the game-winning tworun homer for the Jackets to send Tech to the semifinals against top-seeded Florida State.

In the semifinals, the 10th-ranked Seminoles held a 5-0 lead heading into the seventh inning. After a pair of infield singles and a hit-batsman, Tech loaded the bases with nobody out. The Seminoles, who hadn't won an ACC crown in two straight seasons (North Carolina 2002 and Georgia Tech 2003), brought in All-ACC pitcher Casey Hunter to nail the door shut.

After an RBI fielder's choice by Amy Hosier (Lakewood, Colo.), senior Felicia Coursey (Conyers, Ga.) and pinch hitter Liz Bartle (Coral Springs, Fla.) came through with singles to score two more runs to cut the deficit to two, 5-3. Hunter then retired the final out of the game on a strikeout as the Seminoles advanced to the title game.


For the right to meet FSU in the finals, Virginia and Georgia Tech met for the first time since the regular season split in Charlottesville, Va., back on April 5.

Holding a 3-1 lead heading into the bottom of the sixth inning, Jackets' ace Sallinger had things under control. Then lightning struck as Tech committed two errors and a passed ball as UVa tied the score at 3-3. The Cavaliers then scored the go ahead run on a botched run down by the Jackets as Virginia scored three runs on one hit to down Tech 4-3.

Tech ended the regular season 35-21. The Yellow Jackets faced six ranked opponents and earned a split with No. 17 Alabama. Georgia Tech had many close calls

2004 GEORGIA TECH SOFTBALL 👒





200 B E C C

Erin Voeltz in the press conference at the NCAA Tournament after she fired her first collegiate perfect game versus Southern.

against ranked opponents as defending national champion, No. 8 California, downed the Jackets 1-0, while Pac-10 powers Oregon State (No. 17) and Oregon (No. 23) escaped with one and three-run wins, respectively.

The Jackets put together two five-game winning streaks and had a season-high sixgame streak from March 9-18. During the sixgame span, Tech dropped non-conference opponents Virginia Tech (6-0), Georgia State (5-1, 7-3), Princeton (8-1, 4-0) and Arkansas (3-2). The Razorbacks ended the streak in the second game of the doubleheader with a narrow 3-2 win in the nightcap.

Georgia Tech finished the year with a record of 6-3 against in-state foes. No. 8 Georgia held home turf against the Jackets 6-0 and 1-0, returning the favor delivered by Tech the year before in Atlanta. The Rambling Wreck outscored the Peach State opponents 44-15.

Collecting hardware for the Yellow Jackets were Knudsen and Sallinger. Knudsen garnered All-ACC honors for the second straight season, leading the league in home runs per game (0.21). Sallinger led the league with 337 strikeouts, tying her school record from a year ago en route to being named All-ACC.

Tech led the ACC in fielding percentage (.970) for the second straight season and the pitching staff broke the school record with 459 strikeouts.

PAGE 23

2003 RESULTS

Date	Opponent	Result	rhe	rhe	Innings	Overall	ACC	Pitcher of record	Attendance	Time
2/8/03	vs Boston College-1	W 7-4	771	4 6 0	7	1-0-0	0-0-0	Voeltz, E. (W 1-0)	625	2:08
2/8/03 2/9/03	at #20 South Carolina-1 vs UNC Greensboro-1	0-8 L 0-1 L	020	8 4 0 1 4 1	5 7	1-1-0 1-2-0	0-0-0	Sallinger, J (L 0-1) Sallinger, J (L 0-2)	625 468	1:25
2/9/03	vs Boston College-1	W 2-1	270	1 9 0	(8)	2-2-0	0-0-0	Sallinger, J (W 1-2)	468	2:03
2/11/03	at Chattanooga	W 2-0	2 4 0	0 2 0	7	3-2-0	0-0-0	Voeltz, E. (W 2-0)	226	1:38
2/11/03	at Chattanooga	0-2 L	0 1 2	2 2 0	7	3-3-0	0-0-0	Sallinger, J (L 1-3)	220	1:36
2/16/03	Georgia Southern	W 7-2	770	2 5 1	6	4-3-0	0-0-0	Voeltz, E. (W 3-0)	76	2:06
2/18/03	at Furman	W 4-0	4 9 1	0 2 3	7	5-3-0	0-0-0	Voeltz, E. (W 4-0)	76	2:00
2/18/03	at Furman	W 1-0	1 4 2	0 1 0	6	6-3-0	0-0-0	Sallinger, J (W 2-3)	76	1:28
2/21/03	vs Illinois-2	2-3 L	281	3 8 1	(8)	6-4-0	0-0-0	Sallinger, J (L 2-4)	311	2:14
2/21/03	vs Oakland-2	0-1 L	0 4 1	1 1 0	7	6-5-0	0-0-0	Voeltz, E. (L 4-1)	311	1:35
2/22/03	at Florida-2	2-9 L	2 4 2	992	7	6-6-0	0-0-0	Voeltz, E. (L 4-2)	321	2:21
2/23/03	vs Oakland-2	W 3-2	382	262	(9)	7-6-0	0-0-0	Sallinger, J (W 3-4)	321	2:14
2/25/03	Troy State	W 6-5	6 10 1	581	(9)	8-6-0	0-0-0	Sallinger, J (W 4-4)	83	2:30
2/25/03	Troy State	W 5-0	552	0 1 2	5	9-6-0	0-0-0	Sallinger, J (W 5-4)	83	1:19
3/1/03	vs Bradley-3	W 8-0	8 1 2 0	0 1 0	5	10-6-0	0-0-0	Sallinger, J (W 6-4)	45	1:13
3/1/03	vs Manhattan-3	W 7-0	700	0 0 0	1	11-6-0	0-0-0	None	0	FORF
3/2/03	vs Georgia State-3	2-3 L	290	3 4 3	7	11-7-0	0-0-0	Sallinger, J (L 6-5)	55	1:40
3/2/03	vs Georgia State-3	W 11-2	11 8 0	274	5	12-7-0	0-0-0	Voeltz, E. (W 5-2)	43	1:25
3/6/03	at St. Mary's College	3-6 L	382	6 10 2	7	12-8-0	0-0-0	Goodman, T. (L 0-1)	47	1:55
3/7/03	vs #23 Oregon-4	1-2 L	1 1 1	2 5 3	7	12-9-0	0-0-0	Sallinger, J (L 6-6)	125	1:54
3/7/03	vs Missouri-Kansas City-4	W 3-0	3 5 2	0 3 0	7	13-9-0	0-0-0	Voeltz, E. (W 6-2)	77	1:45
3/8/03	vs #8 California	0-1 L	0 1 1	1 1 0	(8)	13-10-0	0-0-0	Sallinger, J (L 6-7)	156	1:44
3/8/03 3/9/03	vs #17 Oregon State-4	1-4 L W 6-0	1 5 2 6 9 0	4 6 0 0 5 2	7 7	13-11-0		Voeltz, E. (L 6-3)	<u>113</u> 109	1:45 1:43
3/9/03	vs Virginia Tech-4 at Georgia State	W 6-0	590	121	7	14-11-0		Sallinger, J (W 7-7) Sallinger, J (W 8-7)	53	1:43
3/12/03	at Georgia State	W 7-3	790	373	7	16-11-0		Sallinger, J (W 9-7)	53	1:44
3/16/03	Princeton	W 8-1	8 11 2	150	7	17-11-0		Goodman, T. (W 1-1)	138	2:03
3/16/03	Princeton	W 4-0	4 12 0	0 1 0	7	18-11-0	0-0-0	Sallinger, J (W 10-7)	138	1:35
3/18/03	Arkansas	W 3-2	3 4 1	272	7	19-11-0	0-0-0	Sallinger, J (W 10-7)	73	1:42
3/18/03	Arkansas	2-3 L	2 4 1	3 3 1	7	19-12-0	0-0-0	Sallinger, J (L 11-8)	73	1:56
3/22/03	vs Lipscomb-5	W 3-2	3 6 1	2 4 1	7	20-12-0		Goodman, T. (W 2-1)	113	1:32
3/22/03	vs Radford-5	W 5-3	580	360	7	21-12-0		Voeltz, E. (W 7-3)	104	2:03
3/22/03	vs Maryland-5	W 1-0	1 2 0	0 2 0	(9)	22-12-0	0-0-0	Sallinger, J (W 12-8)	151	1:51
3/23/03	vs Troy State-5	2-3 L	260	3 2 0	(8)	22-13-0	0-0-0	Sallinger, J (L 12-9)	136	1:49
3/26/03	Harvard	W 5-2	570	281	7	23-13-0	0-0-0	Voeltz, E. (W 8-3)	72	1:28
3/26/03	Harvard	W 3-2	3 5 1	222	(8)	24-13-0	0-0-0	Sallinger, J (W 13-9)	72	1:43
3/30/03	at Mercer	W 14-0	14 13 1		7	25-13-0	0-0-0	Voeltz, E. (W 9-3)	60	2:25
3/30/03	at Mercer	W 10-1	10 14 1		7	26-13-0		Sallinger, J (W 14-9)	60	1:59
4/2/03	at #8 Georgia	0-6 L	021	640	7	26-14-0		Voeltz, E. (L 9-4)	483	1:39
4/2/03	at #8 Georgia	0-1 L	0 1 0	1 3 0	7	26-15-0	0-0-0	Sallinger, J (L 14-10)	483	1:50
4/5/03	at Virginia*	1-6 L	1 4 0	683	7	26-16-0		Goodman, T. (L 2-2)	325	1:56
4/5/03	at Virginia*	W 2-0	250	0 4 2	7	27-16-0		Sallinger, J (W 15-10)	325	1:50
4/6/03	at Maryland*	W 5-1	580	111	7	28-16-0		Sallinger, J (W 16-10)	78	2:05
4/6/03	at Maryland*	W 1-0	1 2 0	0 3 1	7	29-16-0		Voeltz, E. (W 10-4)	78	1:50
4/14/03 4/14/03	Mississippi State Mississippi State	W 9-1	990 582	1 9 2 3 3 0	5 7	30-16- 0 31-16- 0		Voeltz, E. (W 11-4)	102	1:29 1:35
4/14/03	North Carolina*	W 5-3 1-3 L		360	7	31-16-0		Sallinger, J (W 17-10) Sallinger, J (L 17-11)	102	1:33
4/17/03	at Georgia Southern	W 4-2	1 2 0 4 10 1	272	7	31-17-0		Voeltz, E. (W 12-4)	71	2:09
4/21/03	at Georgia Southern	W 6-1	672	1 2 2	7	33-17-0		Sallinger, J (W 18-11)	71	1:55
4/23/03	at Auburn	0-1 L	0 0 0	1 1 1	(10)			Sallinger, J (L 18-12)	273	1:53
4/26/03	at #17 Alabama	2-3 L	2 3 0	382	7	33-19-0		Voeltz, E. (L 12-5)	718	1:58
4/26/03	at #17 Alabama	W 2-1	2 9 1	1 4 2	7	34-19-0		Sallinger, J (W 19-12)	718	2:16
5/2/03	Auburn	W 2-0	2 4 1	0 1 2	7	35-19-0		Sallinger, J (W 20-12)	109	1:34
5/4/03	#12 Florida State*	0-4 L	0 2 1	4 8 1	7	35-20-0		Voeltz, E. (L 12-6)	222	1:39
5/4/03	#12 Florida State*	0-6 L	0 4 3	6 5 0	7	35-21-0		Sallinger, J (L 20-13)	222	2:03
5/9/03	vs North Carolina-6	W 3-1	3 6 1	1 2 3	7	36-21-0		Sallinger, J (W 21-13)	730	1:54
5/10/03	vs #10 Florida State-6	3-5 L	380	571	7	36-22-0		Sallinger, J (L 21-14)	682	1:59
5/10/03	vs Virginia-6	3-4 L	382	4 5 0	7	36-23- 0		Sallinger, J (L 21-15)	682	2:12
5/15/03	vs Illinois-7	3-5 L	390	590	7	36-24- 0	3- 4- 0	Sallinger, J (L 21-16)	403	2:05
		14/ 0.0	9 10 0	0 0 1	5	37-24-0	3-4-0	Voeltz, E. (W 13-6)	331	1:25
5/15/03	vs Southern University-7	W 9-0		001		0. 2. 0				
	vs Southern University-7 vs #17 Stanford-7	W 9-0	1 5 1	0 0 0	(9)	38-24-0		Sallinger, J (W 22-16)	289	2:00

* = Conference game; 1 = Gamecock Invitational, Columbia, S.C.; 2 = Cox Communications Classic, Gainesville, Fla.; 3 = Georgia State Invitational, Atlanta, Ga.; 4 = National Invitational Softball Tournament, Sunnyvale, Calif.; 5 = Buzz Classic, Marietta, Ga.; 6 = ACC Championship, Tallahassee, Fla.; 7 = NCAA Regional, Tuscaloosa, Ala.

() extra inning game



2003 STATISTICS

Overall: 38-25 Home: 11-4 Away: 14-11 Neutral: 13-10 ACC: 3-4

BATTING STATISTICS

No Player Avg.	GP-GS	AB	R	н	2B	3B	HR	RBI	тв	SLG%	BBH	HBP	so	GDP	OB%	SF	SH S	SB-ATT	РО	Α	E	FLD%
23 - Tara Knudsen	62-62	181	31	56	12	0	13	39	107	.591	33	4	37	2	.427	0	0	2-3	81	55	11	.925
11 - Katie Donovan277	62-62	173	29	48	7	2	3	28	68	.393	20	3	26	0	.353	5	7	5-5	303	23	12	.964
1 - Soraya Reddick	59-57	161	22	40	4	1	3	19	55	.342	10	1	40	1	.297	0	1	4-6	65	2	1	.985
22 - Felicia Coursey245	62-62	204	30	50	10	2	2	18	70	.343	19	1	32	0	.311	1	1	11-17	133	74	3	.986
21 - Tara Neff	56-51	137	18	33	2	0	0	2	35	.255	6	1	39	0	.278	0	4	2-2	37	50	4	.956
7 - Kirin Kumar238	60-55	143	18	34	3	0	0	8	37	.259	11	2	16	1	.301	0	9	3-4	54	0	1	.982
16 - Lindsay Wood234	56-53	145	13	34	8	0	5	25	57	.393	21	0	33	1	.331	0	3	0-0	279	19	0	1.000
2 - Sara Wissmann214	59-56	154	16	33	4	0	2	17	43	.279	16	0	38	0	.288	0	2	8-10	59	2	2	.968
9 - Lauren Schlechte192	34-28	78	5	15	3	0	1	4	21	.269	10	1	42	0	.292	0	0	0-0	36	44	5	.941
18 - Liz Bartle	39-23	70	5	13	4	0	1	8	20	.286	11	0	30	2	.293	1	1	0-0	0	0	0	.000
13 - Tasha Waugh173	51-37	110	8	19	5	0	5	16	39	.355	7	0	37	4	.222	0	2	0-0	191	10	2	.990
5 - Peri Zakin	35-3	22	4	3	0	0	0	1	3	.136	1	0	5	0	.174	0	1	0-0	2	0	0	1.000
12 - Amy Hosier	44-9	29	11	2	1	0	0	1	3	.103	4	0	10	0	.182	0	1	0-1	6	1	0	1.000
Totals	63-63	1607	210	380	63	5	35	186	558	.347	169	13	385	11	.313	7	32	35-48	1262	366	50	.970
Opponents	63-63	1471	135	270	42	7	24	120	398	.271	171	23	459	9	.278	2	64	52-69	1262	527	69	.963

LOB - Team (365), Opp (343). DPs turned - Team (16), Opp (17). IBB - Team (3), Neff, T. 1, Hosier, A. 1, Knudsen, T. 1, Opp (7). Picked off - Hosier, A. 2, Bartle, L. 1.

PITCHING STATISTICS

Pitcher ERA	W-L	APP	GS	CG	SHO/CBO	sv	IP	Н	R	ER	BB	SO	2B	3B	HR	BF	B/Avg	WP	HBP	BK	SFA	SHA
6 - Jessica Sallinger 1.26	22-17	41	35	32	9/1	0	249.1	117	66	45	98	337	19	2	12	841	.139	5	12	0	0	32
10 - Erin Voeltz 2.53	13-6	27	23	13	5/1	0	132.2	124	54	48	59	107	21	4	9	488	.254	4	9	0	2	27
14 - Tiffany Goodman 1.63	2-2	12	4	2	0/0	0	38.2	29	15	9	14	15	2	1	3	142	.204	0	2	1	0	5
Totals 1.70	37-25	63	62	47	16/1	0	420.2	270	135	102	171	459	42	7	24	1471	.184	9	23	1	2	64
Opponents 2.78	25-37	63	62	30	12/1	2	420.2	380	210	167	169	385	63	5	35	1607	.236	22	13	0	7	32

PB - Team (6), Waugh, T. 3, Wood, L. 2, Schlechte, L 1, Opp (11). **Pickoffs** - Team (1), Wood, L. 1, Opp (3). **SBA/ATT** - Wood, L. (34-45), Sallinger, J (30-40), Waugh, T. (17-22), Voeltz, E. (15-19), Goodman, T. (7-10), Schlechte, L (1-1).

Yellow	Jackets in the NCAA	
Jessica Sallinger	337 Strikeouts	6th
Jessica Sallinger	9.5 Strikeouts per game	11th
Jessica Sallinger	1.26 ERA	36th

(L-R): Junior Jessica Sallinger and senior Erin Voeltz combined for 444 strikeouts last season. The Yellow Jacket pitching staff went on to break the all-time school record for a single season with 459 in 2003, edging past the old record of 457 set in 2002.



2004 GEORGIA TECH SOFTBALL 🏐 PAGE 25

ATLANTIC COAST CONFERENCE RECAP 2003 FINAL ATLANTIC COAST CONFERENCE SOFTBALL STANDINGS

and the second s	A	CC		0	Overal				10					
Team	W	L	Pct.	W	L	Т	Pct.	Home	Away	Neu	vs. NFCA	Last 10	Streak	
Florida State	8	0	1.000	46	11	0	.807	25-4	15-1	6-6	3-4	8-2	Lost 2	
North Carolina	4	3	.571	40	22	1	.643	15-3	9-9-1	16-10	2-12	4-6	Lost 1	
Georgia Tech	3	4	.429	38	25	0	.603	10-4	14-11	14-10	2-9	4-6	Lost 1	
Virginia	3	5	.375	37	26	0	.587	18-6	5-13	14-7	0-7	6-4	Lost 1	
Maryland	1	7	.125	27	18	0	.600	16-3	2-4	9-11	0-3	9-1	Lost 1	

2003 ACC SOFTBALL CHAMPIONSHIP

May 9

Game 1:	#4 Virginia d. #5 Maryland 4-0
Game 2:	#3 Georgia Tech d. #2 North Carolina 3-1
Game 3:	#1 Florida State d. Virginia 10-1 (5)

May 10

Game 4:	Maryland d. North Carolina	-8 (9)
Game 5:	Florida State d. Georgia Tech	5-3
Game 6:	Virginia d. Maryland	6-3
Game 7:	Virginia d. Georgia Tech	4-3

May 11

Game 8:	Florida State d. Virginia 10-2	(5)
	Florida State wins 2003 ACC Championship	

2003 ACC ALL-TOURNAMENT TEAM

Georgia Tech: Katie Donovan; Maryland: Crystal Rizzuto; Virginia: Heather Feild, Erin Horn, Sara Larguier, Johanna Kaiser, Jessica Taylor; Florida State: Shandra Colzie, Casey Hunter, Elisa Vasquez.

2003 Tournament MVP

Lesley Palmer, Florida State

2003 ALL-ACC TEAM

Monica Cyphert, Jr., Maryland; Tatiana George, So., Florida State; Jaclyn Holden, Fr., UNC; Casey Hunter, Jr., Florida State; Tara Knudsen, Jr., Georgia Tech; Sara Larquier, Fr., Virginia; Ruby Rojas, Jr., Virginia; Jessica Sallinger, So., Georgia Tech; Brandi Stuart, Sr., Florida State; Tiffany Tolleson, Sr., UNC; Jessica van der Linden, Jr., Florida State; Elisa Vasquez, Jr., Florida State.

2003 ACC Player of the Year: Jessica van der Linden, FSU 2003 ACC Rookie of the Year: Crystal Cox, UNC 2003 ACC Coach of the Year: Dr. JoAnne Graf, FSU

2003 INDIVIDUAL STATISTICAL LEADERS (NCAA RANK)

Batting Average: ... Jessica van der Linden, FSU, .412 (T-29th) Home Runs Per Game: Tara Knudsen, GT, 0.21 Runs Batted In Per Game: Jaclyn Holden, UNC, 0.83 Stolen Bases Per Game: Tiffany Tolleson, North Carolina, 0.73 (5th) Doubles Per Game: Jaclyn Holden, UNC, 0.41 (2nd) Triples Per Game: Megan Welch, UNC, 0.08 Saves: Crystal Cox, UNC, 3 Victories: Casey Hunter, FSU, 27 (T-14th) Earned Run Average: Jessica Sallinger, GT, 1.26 (36th) Strikeouts: Jessica Sallinger, Georgia Tech, 337 (11th)

2003 Team Statistical Leaders

Batting:	. Florida State, .297
ERA:	. Florida State, 0.86
Fielding:	















THE ACC VS. NON-CONFERENCE OPPONENTS

(154-70,	.688)
----------	-------

(134 70, 1000)
America East 4-0
Atlantic 10 4-3
Atlantic Sun 21-2
Big East
Big South 12-2
Big Ten
Big XII
Big West
Colonial 11-1
Conference USA
Horizon 1-0
Ivy League 4-0
Metro Atlantic 1-0
Mid-American 6-1
Mid-Continent 2-1
Mid-Eastern 11-0
Missouri Valley 1-1
Mountain West 0-1
Northeast 4-1
Ohio Valley 1-1
Pacific-10
Patriot 0-0
Southeastern 12-15
Southern
Southland 1-2
Southwestern 1-0
Sun Belt 4-1
Western Athletic 1-3
Independents 2-1
vs. USA Today/NFCA
Home
Road 32-21

Neutral 59-44 **2003 NCAA SOFTBALL CHAMPIONSHIP**

Region 8 at Tuscaloosa, Ala.

		٨	Лā	ŧγ	1	5	

Illinois d. Georgia Tech	5-3
Georgia Tech d. Southern University	
May 16	
Georgia Tech d. Stanford	1-0 (9)
May 17	
Massachusetts d. Georgia Tech	

Region 4 at Gainesville, Fla.

May 15	
Texas Arlington d. Florida State	1-0
May 16	
Oregon State d. Florida State	2-1

Region 2 at Fresno, Calif.

May 15	
Michigan State d. North Carolina 9-1 (5))
May 16	
North Carolina d. Long Island 10-2 (5))
May 17	
Fresno State d. North Carolina 2-0)

NCAA All-Tournament Team

Jaclyn Holden	North Carolina
Jessica Sallinger	. Georgia Tech



THE ATLANTIC COAST CONFERENCE

Consistency. It's the mark of true excellence in any endeavor.

However, in today's intercollegiate athletics, competition has become so balanced and so competitive that it is virtually impossible to maintain a high level of consistency.

Yet the Atlantic Coast Conference has defied the odds. Now in its 51st year of competition, the ACC has long enjoyed the reputation as one of the strongest and most competitive intercollegiate conferences in the nation. And that is not mere conjecture, the numbers support it.

Since the league's inception in 1953, ACC schools have captured 86 national championships, including 43 in men's competition and 42 in women's, while 121 men and 35 women have earned the coveted title of NCAA champion.

2002-03 IN REVIEW

During the 2002-03 academic year, the ACC won three national team titles and 10 individual NCAA crowns.

The ACC's 2002-03 national champions were Wake Forest in field hockey, Virginia in men's lacrosse and Clemson in men's golf. Overall, 101 ACC teams took part in post-season play and compiled a 75-57-2 record (.567).

A total of 168 student-athletes from the ACC earned first, second or third team All-America honors this past year. In addition the ACC produced three national Players of the Year, one national Rookie of the Year

2002-03 ACC Champions Men's Champions			
Football	Florida State		
Cross Country	NC State		
Soccer	Maryland		
Indoor Track & Field	Florida State		
Wrestling	North Carolina		
Swimming	Virginia		
Basketball	Duke		
Lacrosse	Virginia		
Outdoor Track & Field	Florida State		
Tennis	Duke		
Golf	Clemson		
Baseball	Georgia Tech		

Women's Champions

Cross Country	NC State, Wake Forest
Field Hockey	Wake Forest
Volleyball	Georgia Tech
Soccer	North Carolina
Indoor Track & Field	North Carolina
Swimming	Virginia
Basketball	Duke
Lacrosse	Maryland
Outdoor Track & Field	North Carolina
Tennis	Duke
Rowing	Virginia
	Duke
Softball	Florida State



On May 8, 1953, the Atlantic Coast Conference was formed in Greensboro, N.C. In the 50 years since, the league has developed into a national leader in intecollegiate athletics. During the 2002-03 season, the ACC commemorated 50 years of excellence in intecollegaite athletics. Fifteith Anniversary Teams were selected in all of the conference's sports.

Georgia Tech's **Anne Knobbe, Stephanie Weitman and Laura Williams** were selected to the Anniversary team.

and four national Coach of the Year recipients.

The ACC placed at least one team in the top 10 nationally in 15 of the 21 sports sponsored by the league for which polls were available. In all, 27 ACC teams finished their season with a top 10 ranking.

The Championships

The ACC will conduct championship competition in 25 sports during in 2003-04, including 12 for men and 13 for women.

The first ACC championship was held in swimming on February 25, 1954, at NC State. The 12 sports for men include football, cross country, soccer, basketball, swimming, indoor and outdoor track, wrestling, baseball, tennis, golf and lacrosse.

Women's sports were initiated in 1977 with the first championship held in tennis at Wake Forest, October 6-8. Championships for women are now conducted in cross country, volleyball, field hockey, soccer, basketball, swimming, indoor and outdoor track, tennis, golf, lacrosse, softball and rowing.

A History

The Atlantic Coast Conference was founded on May 8, 1953, at the Sedgefield Inn near Greensboro, N.C., when the seven charter members–Clemson, Duke, Maryland, North Carolina, North Carolina State, South Carolina and Wake Forest–withdrew from the Southern Conference. On June 14, 1953, those seven schools met in Raleigh, N.C., where a set of by-laws was adopted and the name officially became the Atlantic Coast Conference, which was suggested by Duke's Eddie Cameron and unamimously approved.

2004 GEORGIA TECH SOFTBALL

On December 4, 1953, conference officials met again at Sedgefield and officially admitted Virginia. The first, and only, withdrawal of a school from the ACC came on June 30, 1971 when South Carolina tendered its resignation.

The conference operated with seven members until April 3, 1978, when Georgia Tech was admitted. The Atlanta school withdrew from the Southeastern Conference in January of 1964.

The ACC expanded to nine members on July 1, 1991, with the addition of Florida State.

ACC MEMBERS

- **CLEMSON**–Charter member of the SIAA in 1894, charter member of the SC in 1921, charter member of the ACC in 1953.
- **DUKE**–Joined the SC in December, 1928; charter member of the ACC in 1953.
- FLORIDA STATE–Charter member of the Dixie Conference in 1948, joined the Metro Conference in July, 1976; joined the ACC September 15, 1990.
- **GEORGIA TECH**–Charter member of the SIAA in 1894, charter member of the SC in 1921, charter member of the SEC in 1932, joined the ACC in July, 1979.
- MARYLAND–Charter member of the SC in 1921, charter member of the ACC in 1953.
- NORTH CAROLINA-Charter member of the SIAA in 1894, charter member of the SC in 1921, charter member of the ACC in 1953.
- NC STATE-Charter member of the SC in 1921, charter member of the ACC in 1953.
- VIRGINIA–Charter member of the SIAA in 1894, charter member of the SC in 1921, resigned from SC in December 1936, joined the ACC in December, 1953.
- WAKE FOREST-Joined the SC in February, 1936, charter member of the ACC in 1953.

PAGE 27

THE ULTIMATE TROPHY A GEORGIA TECH DEGREE

TECH IN THE

NATIONAL RANKINGS

CONSISTENTLY THE ONLY TECHNOLOGICAL UNIVERSITY RATED AMONG THE NATION'S TOP 10 PUBLIC UNIVERSITIES.

ACCORDING TO U.S. NEWS & WORLD REPORT, GEORGIA TECH RANKS AS THE ... • NO. 9 PUBLIC UNIVERSITY IN THE COUNTRY • NO. 5 GRADUATE ENGINEERING COLLEGE • NO. 5 UNDERGRADUATE ENGINEERING COLLEGE • NO. 1 INDUSTRIAL ENGINEERING

PROGRAM

ADDITIONALLY, TECH HAS SEVEN UNDERGRADUATE AND GRADUATE ENGINEERING PROGRAMS RANKED AMONG THE NATION'S TOP 10.



FOUR-TIME ACADEMIC ALL-AMERICAN DAN DYKE

DIVERSITY

BLACK ISSUES IN HIGHER EDUCATION RATES THE INSTITUTE AS THE NATION'S NO. 1 PRODUCER OF AFRICAN-AMERICAN ENGINEERS AND NO. 2 IN THE NUMBER OF ENGINEERING BACHELOR'S DEGREES AWARDED TO ALL MINORITIES.

TECH CURRICULUM GEORGIA TECH OFFERS 30

UNDERGRADUATE DEGREE PROGRAMS IN THE FOLLOWING SIX COLLEGES:

COLLEGE OF ARCHITECTURE
 COLLEGE OF COMPUTING
 DUPREE COLLEGE OF BUSINESS
 COLLEGE OF ENGINEERING
 IVAN ALLEN COLLEGE
 COLLEGE OF SCIENCES





TRACK STANDOUT MISHANTA REYES


GEORGIA TECH'S UNIQUE CAMPUS FEATUR OUTSTANDING HOUSING FACILITIES, WHICH UNDERWE A \$170 MILLION FACELIFT IN PREPARATION FOR T 1996 OLYMPIC GAMES, RESULTING IN T CONSTRUCTION OF 4,700 NEW STUDENT BED


DORMITORIES FEATURE APARTMENT-STY ACCOMODATIONS WITH PRIVATE BATHROO KITCHEN AND SITTING AREAS IN EACH SUITE, AS WE AS INTERNET ACCES

GEORGIA INSTITUTE OF TECHNOLOGY

THE ULTIMATE TROPHY A GEORGIA TECH DEGREE

ALL-AROUND EXCELLENCE ATHLETIC SUCCESS AT GEORGIA TECH





SCOTT SCHNUGG (ABOVE LEFT) TEAMED WITH ROGER ANDERSON TO BECOME TECH'S FIRST TENNIS ALL-AMERICANS SINCE 1988.


ONLY THE SECOND SOFTBALL PLAYER TO EARN ALL-AMERICA HONORS, TARA KNUDSEN (ABOVE RIGHT) IS A TWO-TIME ALL-ACC PERFORMER FOR TECH. SHE WAS AN NFCA ALL-AMERICAN IN 2002, LEADING TECH TO ITS FIRST ACC TITLE.

CK & FIELD

8

A NINE-TIME ALL-ATLANTIC COAST CONFERENCE ATHLETE IN HIS CAREER, BRENDON MAHONEY (RIGHT) WAS ONE OF 56 ALL ACC SELECTIONS IN 2003.

CHRIS BOSH (LEFT) WAS CHOSEN FOURTH IN THE 2003 NBA DRAFT, BECOMING THE HIGHEST DRAFT PICK SINCE STEPHON MARBURY WAS ALSO CHOSEN FOURTH IN 1996. BOSH BECAME TECH'S SIXTH LOTTERY PICK (ONE OF THE TOP 13 PICKS) SINCE THE LOTTERY WAS IMPLEMENTED IN 1985.



A TWO-WAY STAR AS A PITCHER AND DESIGNATED HITTER, MICAH OWINGS (LEFT) WAS NAMED THE ACC ROOKIE OF THE YEAR IN BASEBALL, AND WAS THE ONLY FRESHMAN SELECTED TO BASEBALL AMERICA'S ALL-AMERICAN TEAM.

FALLON STOKES (RIGHT) EARNED ALL-ACC HONORS IN LEADING TECH TO THE NCAA TOURNAMENT FOR THE FIRST TIME SINCE 1993.

> TROY MATTESON (LEFT) BECAME THE FIFTH THREE-TIME ALL-AMERICAN GOLFER IN TECH HISTORY AND WAS THE RECIPIENT OF THE BYRON NELSO NATIONAL PLAYER OF THE YEAR AWA

G

IN HER SOPHOMORE YEAR, LYNNETTE MOSTER (LEFT) BECAME TECH'S FIRST ALL-AMERICAN IN VOLLEYBALL. SHE WAS ONE OF 10 ALL-AMERICANS FOR TECH IN 2003.

NAT DORSEY (RIGHT) HELPED TECH TO ITS FOURTH CONSECUTIVE BOWL GAME IN 2002. DORSEY WAS ALSO ONE OF FIVE FOOTBALL ALL-CONFERENCE SELECTIONS.

CHAMPIONSHIP FACILITIES

a a a

GEORGIA TECH'S HUGH SPRUILL STRENGTH AND CONDITIONING CENTER IS ONE OF THE NATION'S TOP WEIGHT TRAINING FACILITIES.

IRON ATHLETES







CHAMPIONSHIP FACILITIES THE HOME OF THE YELLOW JACKETS

TECH'S OUTSTAND FACILITIES F STUDENT-ATHLET INCLUDE THE ED ATHLETICS CENTER, T ANDREW HEARN, S ACADEMIC CENTER A THE HOMER RI CENTER FOR SPOT PERFORMAN

ACC HONOR ROLL: THE HONOR ROLL IS COMPRISED OF THOSE STUDENT-ATHLETES WHO PARTICIPATED IN A VARSITY-LEVEL SPORT AND REGISTERED A GPA OF 3.0 OR BETTER. THE SOFTBALL TEAM HAD SIX MEMBERS ON THE 2002-03 ACC HONOR ROLL.

LISTED BELOW ARE THOSE EARNING RECOGNITION: ELIZABETH CARLS FELICIA COURSEY KATIE DONOVAN ERIN VOELTZ SARA WISSMANN PERI ZAKIN AMESHALL OF FRMESHAL



THE TOTAL PERSON PROGRAM PREPARING OUR ATHLETES FOR TODAY AND TOMORROW

From national titles to Olympic medals, Georgia Tech's nationally-renowned athletics program has produced many champions. But more importantly, as a result of the Total Person Program, Tech is developing wellrounded student-athletes who go on to winning performances in a wide range of endeavors.

Through this multifaceted program, the brainchild of retired Director of Athletics Dr. Homer Rice, Rambling Wreck student-athletes have the opportunity to learn the elements of success beyond the classroom or playing field. Athletic careers are fleeting, but Tech studentathletes gain skills that remain with them for a lifetime, preparing for the career and personal challenges ahead.

During his 17-year stay on the Flats from 1980-97, Rice rebuilt Georgia Tech's athletic fortunes with an emphasis not just in fund-raising and facilities but in equally important areas such as academic support, career placement and life skills.

Since Rice started the Total Person Program in 1980, it has developed into the most comprehensive student-athlete support system in the country. Rice's model has been adopted nationwide as the foundation for the NCAA's Life Skills Program. Because of the success of the Total Person Program, Georgia Tech was one of three schools chosen to consult with the NCAA on this project.

Current Director of Athletics Dave Braine has built upon the foundation laid by Rice with a continued emphasis on all aspects of the student-athlete's life.

"The concerns of the student-athlete must always come first," says Braine. "I want to make sure that all student-athletes have an opportunity to graduate. It is always our goal to give back a better person than we brought in."

Addressing virtually every area of a well-rounded educational experience, the Total Person Program focuses on the following components:

Life Skills

The foundation of the Life Skills component is the ASPIRE program: Athletes' Successful Planning in Reaching Excellence. It is an interactive workshop that challenges studentathletes to live up to their potential in every area. Incorporated with the program is training and discussion on choices, habits, life mission and goals.

All freshmen student-athletes participate in the ASPIRE program by attending weekly seminars, on topics ranging from time management and media training to drug and alcohol awareness and diversity.

Academic Support & Degree Completion

Georgia Tech offers one of the most comprehensive academic support programs in the country, giving every student-athlete the best possible opportunity to earn a degree that will open doors for a lifetime.

The centerpiece of the academic support program is the Andrew Hearn, Sr., Academic Center, an ultramodern facility for studying and tutoring located in the Edge Athletic Center. Tutoring is available in a wide range of subjects, and a highly-qualified staff of academic advisors monitor academic progress.

Career Planning & Placement

The career planning and placement program provides guidance well before the student-athlete's graduating semester. Programs are offered in resume writing, interviewing skills and dressing for success, and networking luncheons put students in contact with local business leaders. Student-athletes are assisted in the pursuit of summer employment opportunities that provide meaningful work experience to prepare them for the challenges of a competitive workplace.

Counseling & Wellness

The wellness program addresses a student-athlete's physical, mental, emotional and spiritual needs. In addition to a highly-qualified sports medicine program to treat and prevent injuries, student-athletes are educated in areas such as nutrition, drug and alcohol awareness, and stress management. Christian Fellowship meetings are held weekly.

Leadership

Tech student-athletes have the opportunity to develop leadership skills through the Student-Athlete Advisory Board, a group of representatives from each team that meets with athletic department administrators to help shape policies and address issues of concern.

Honors

Through institutional, conference and national awards, student-athletes are recognized for outstanding efforts in athletics and academics and are encouraged to pursue postgraduate scholarship awards. Through the annual Total Person Awards, two seniors are honored based on outstanding athletic achievement, scholarship and character, and a former student-athlete who utilized the principles of the Total Person Program is recognized. Other annual awards include the Bobby Dodd Scholarship, the Robert Cup and the All-Academic Team.

Community Outreach

Student-athletes are encouraged to give back to the community through a variety of service projects, including a mentoring program with local school children.

	TOTAL PERSON
ST	UDENT-ATHLETE AWARD
1986	Mark Price (basketball)
1987	Eric Smith (track/c.c.)
1988	Rick Strom (football)
1989	Tom Hammonds (basketball)
	Ida Neal (basketball)
1990	Jerry Mays (football)
4	Brian Oliver (basketball)
	Leigh Roberts (tennis)
1991	Theresa Gernatt (basketball)
++	Stefen Scotton (football)
1992	Greg White (basketball)
	Karen Lounsbury (basketball)
1993	Jeff Howard (football)
	Erika Lewis (tennis)
1994	Tracey Harrell (track/c.c.)
	Derek Mills (track)
1995	Paul Stevens (tennis)
	Jennifer Wagner (volleyball)
1996	Kerry Annel (volleyball)
	Drew Barry (basketball)
1997	Adam Easterling (baseball)
	Kisha Ford (basketball)
1998	Beth Mallory (track/c.c.)
	L.J. Yankosky (baseball)
1999	Lynn Houston (track)
	Jonas Motiejunas (track)
2000	Carolyn Clevenger (volleyball)
	Michael Johnson (track)
2001	Kori Jacobson (softball)
	Sergio Aguirre (tennis)
2002	Kyleen Bell (volleyball)
	George Godsey (football)
2003	Jaime Wong (tennis)
	Bryan Swarn (men's track)

TOTAL PERSON FORMER STUDENT-ATHLETE AWARD

1987	Frank Broyles (football)
1988	C.J. Silas (basketball)
1989	Bill Moore (tennis)
1990	Charlie Yates (golf)
1991	Paul Duke (football)
1992	Nelson Abell (tennis)
1993	George Mathews (football)
1994	Sam Nunn (basketball/golf)
1995	J.C. "Bud" Shaw (basketball)
1996	Bud Parker (tennis)
1997	Wade Mitchell (football)
1998	Kim King (football)
1999	Mark Price (basketball
2000	Dan Yates (golf)
2001	Eugene Clary
2002	Tommy Tolles (swimming)
2003	Randy Carroll (baseball)

THE SOUTHEAST'S ECONOMIC, EDUCATIONAL AND CULTURAL HUB

AND GEORGIA PACIFIC.

ATLANTA, THE HOME OF GEORGIA TECH, IS THE ECONOMIC, EDUCATIONAL, RECREATIONAL AND CULTURAL HUB OF THE SOUTHEASTERN UNITED STATES, AND A LAND OF UNLIMITED OPPORTUNITY FOR ALL THOSE WHO CALL THE CITY HOME.

BUSINESS LEADERS FROM AROUND THE WORLD RECENTLY RANKED METRO ATLANTA THE NUMBER ONE DESTINATION FOI BUSINESS RELOCATIONS. MORE THAN 700 OF THE FORTUNE 1,000 COMPANIES HAVE OPERATIONS IN ATLANTA. AMONG THE CORPORATIONS HEADQUARTERED HERE ARE DELTA AIR LINES THE COCA-COLA COMPANY, BELLSOUTH, THE HOME DEPOT,



No. 1 - The city with the highest quality of life in the U.S. (Corporate Resources Group) No. 1 - Number one destination for African Americans (Travel Ind. Assoc. of America, 2000 No. 1 - Busiest passenger airport in the world (Hartsfield International Airport, 2000) No. 1 - City of the 90's for new jobs created (U.S. Department of Labor, 2000) No. 2 - America's Hottest Cities (Business Expansion Management Magazine, 2000_ No. 2 - Nation's Best Cities for Business (Forbes, 2000) No. 2 - Nation's Most Livable Cities (Business Week, 1999)

I'M A RAMBLIN' WRECK FROM GEORGIA TECH

"I'm a Ramblin' Wreck from Georgia Tech and a Hell of an Engineer..." It was Sept. 30, 1961. The opponent was Rice University for the home opener. For the first time, the official Rambling Wreck car was unveiled to 43,501 fans at Grant Field, leading the Georgia Tech football team onto the field. It has happened at every home game since.

The event did not establish a new tradition, but it cemented one. The restored 1930 Model A Ford Sport Coupe was Tech's first official Rambling Wreck, and it was an instant success.

Since that time, the Rambling Wreck car has joined a much older tradition—the Yellow Jacket—as the official school mascot.

The current Wreck is the last in a line of distinctive white and gold cars on campus. While there was no official Rambling Wreck before 1961, several fraternities took turns driving various such vehicles.

Tech administrators decided in the late 1950s that the school needed an official car that would be known forever as the Rambling Wreck. Vice President and Dean of Students James Dull began a search for a pre-1940 vintage model, and finally found one—parked in front of his apartment building.

The owner, Capt. Ted J. Johnson, a Delta Air Line pilot, had just finished restoring the 1930 Ford Cabriolet Sport Coupe, which he intended to give to his son as a gift.

In May 1961, Johnson decided to let Tech have the car for \$1,000. He later returned the purchase price of the Wreck to the Athletic Association as a contribution to the Alexander-Tharpe Fund, fulfilling a desire to go on record as having given the Rambling Wreck to Georgia Tech.

The Wreck was again completely restored in 1982 under the supervision of Tech alumnus Pete George, manager of the Ford assembly plant in Hapeville, Ga.

THE YELLOW JACKET

The Yellow Jacket nickname and mascot are two of the most beloved trademarks of Georgia Tech athletic teams, but many conflicting accounts exist as to the origins and beginnings of the Yellow Jacket.

One thing that is clear, however, is that the nickname did not grow out of the familiar sixlegged insect, but that the mascot, known as "Buzz," grew out of the nickname. As far as can be determined, the first reference to Tech students as "Yellowjackets" appeared in the Atlanta Constitution in 1905 and came into common usage at that time.

Historians say the name, spelled as one word, was first used to describe the fans who attended Tech athletic events, dressed in yellow coats and jackets. The actual mascot was conceived at a later date, still undetermined.

Other common nicknames which have applied to Georgia Tech teams include Engineers, which is still used by some writers; the Techs, the first known nickname which was phased out sometime around 1910; and the Blacksmiths, which was common between 1902 and 1904 and is thought to be an invention of sportswriters.

The Golden Tornado is another nickname believed to be created by sportswriters. In 1917, Coach John Heisman led Tech's football team to its first national championship. Tech was the first team from the South to earn the honor, which was bestowed by the International News Service. Any subsequent Tech squad which approached that level of excellence was referred to as the Golden Tornado. The nickname was used as late as 1929, when Tech defeated California in the Rose Bowl.





THE RAMBLIN' WRECK SONG

It is doubtful that anything has ever meant as much to an American college as has this Tech fight song, a curious mixture of words and music that grew out of an old folk ballad, "The Sons of the Gamboliers." Since the early 1900's, it has helped make Tech's name known around the world.

The late Howard D. Cutter, a member of the first four-year graduating class who received his mechanical engineering degree in 1892, wrote in the November-December 1942 issue of the *Georgia Tech Alumnus* that the "Ramblin' Wreck" had its beginnings during the first two years after Tech opened in 1885, specifically, inspired when almost the entire student body traveled to Athens to see Tech's baseball team defeat Georgia.

In 1910, Michael A. Greenblatt, Tech's first bandmaster, discovered the band playing "Ramblin' Wreck" to the tune of "The Sons of the Gamboliers" and made his first arrangement of the song in the form of a handwritten manuscript.

When Frank Roman succeeded Greenblatt as bandmaster in 1911, he wrote a new adaptation of "Ramblin' Wreck," accompanied by many trumpet flourishes, that was played by every name band in the country and became nationally known on radio. His is the musical version that continues to be popular today.

The fame of the song spread to such proportions that in 1959 it was sung by Richard Nixon and Nikita Khrushchev at their historic face-to-face meeting in Moscow.

OLD GOLD AND WHITE

In the fall of 1891, before Georgia Tech organized a football team of its own, a game was scheduled between Auburn and Georgia. Due to the rivalry established in baseball games between Tech and Georgia (which remains strong after more than 100 years), the Tech students were invited to the game to cheer, of course, for Auburn.

At a mass meeting, the students appointed a committee to recommend colors to be worn and cheers to be used at the game. The committee suggested white and gold, and about 200 students attended the game wearing school colors for the first time.

GEORGE P. BURDELL

In 1927, a mythical student named George P. Burdell appeared on class rosters, registration forms and grade reports. He has since become one of the Institute's most notable students.

Burdell was the creation of student Ed Smith. While filling out an application form, Smith was struck with the impish idea of enrolling a non-existent student. He even turned in separate exam papers for Burdell, convincing professors that George was a student in good standing. Burdell received a bachelor's and later a master's degree from Tech.

Since Smith's graduation, other students have kept George P. Burdell alive at Tech and elsewhere. In the spring of 1969, the first quarter that Tech used completely computerized registration, Burdell beat the system by registering for every course the school offered—more than 3,000 credit hours.

RAT CAPS

Tech has several customs especially created for its freshmen. One of the oldest and proudest freshman traditions, wearing Tech's gold-colored rat cap, originated with the ANAK society in 1915. The term "rat" originally referred to first-year military students.

The rat cap has been a distinctive symbol of membership in Tech's freshman class. Freshmen decorate their rat caps by writing winning football scores upright, losing scores upside down, and tie scores sideways. Co-ops circle the top button.

THE RAMBLIN' WRECK FIGHT SONG

I'm a Ramblin' Wreck from Georgia Tech and a hell of an engineer,

A helluva, helluva, helluva, hell of an engineer,

Like all the jolly good fellows, I drink my whiskey clear,

I'm a Ramblin' Wreck from Georgia Tech and a hell of an engineer.

Oh, if I had a daughter, sir, I'd dress her in White and Gold, And put her on the campus, to cheer the brave and bold. But if I had a son, sir, I'll tell you what he'd do. He would yell, "To Hell with Georgia," like his daddy used to do

Oh, I wish I had a barrel of rum and sugar three thousand pounds,

A college bell to put it in and a clapper to stir it around. I'd drink to all good fellows who come from far and near. I'm a ramblin', gamblin', hell of an engineer.

WHITE AND GOLD Oh well it's up with the White and Gold

Down with the Red and Black

Georgia Tech is out for the victory

We'll drop the battle axe on Georgia's head

When we meet her, our team is sure to beat her

Down on the old farm there will be no sound

Till our bow-wows rip through the air

When the battle is over, Georgia's team will be found

With the Yellow Jackets swarming around.

GEORGIA INSTITUTE OF TECHNOLOGY



GLENN FIELD: HOME OF THE YELLOW JACKETS



The home of the Yellow Jacket softball team is Glenn Field, located near the Georgia Tech campus just off 14th and Mecaslin Streets.

With a seating capacity of up to 500 spectators, Glenn Field has been home to the Tech softball program since the inception of fastpitch play in 1987. The dimensions of the field are 190 feet to left, 220 feet to center and 190 feet to right.

GLEN	IN FIELD YEAR-B Records	Y-YEAR
Year	Record	Win%
1987	2-10	.167
1988	3-12	.200
1989	13-9-1	.578
1990	12-13	.480
1991	21-4-1	.840
1992	16-6	.727
1993	14-8	.636
1994	12-6	.667
1995	11-7	.611
1996	12-5	.706
1997	10-11	.476
1998	12-11	.521
1999	6-17	.261
2000	10-12	.455
2001	11-8	.579
2002	20-2	.909
2003	11-4	.733
Total	196-145-2	.574

The Jackets have experienced great success at Glenn Field, winning nearly 58 percent of their contests there since the field was constructed. Tech has gone 31-6 over the last two seasons for a program-best .838 winning percentage for any two-year stretch.

Glenn Field, maintained by Georgia Tech sports turf manager Shawn Teske and his crew, is continually being improved. Recent improvements include a warning track expansion, improved drainage and the addition of full windscreens.

A new, state-ofthe-art scoreboard was added for the 2002 season.

New turf for Tech's batting cages was added for this season.

Over the last few seasons, a warning track was added around the outfield and in front of the dugouts. A trailer was installed behind the backstop, housing a public address booth, concession stand and restroom.

Also, wall signage and flags of the ACC schools that compete in softball were added to enhance the appearance of the outfield.

Other recent improvements include a new irrigation system and

a second phone line for radio broadcasts.

Prior to the 1995 season, a new public address system was installed and the outfield fence was moved in, creating space for home and visitor bullpens and two batting cages.

The Yellow Jackets also enjoy an outstanding locker room facility in Alexander Memorial Coliseum at McDonald's Center. The locker room was given a facelift as part of an 11-month, \$10 million renovation of the building, which was the site of the boxing competition during the 1996 Centennial Olympic Games.



RECORD-SETTING CROWD:


The Jackets' April 28th doubleheader with Georgia in 2002 drew a Glenn Field record 679 fans. The Bulldogs, then ranked 25th, took game one, 1-0, while Tech took the second game, 2-1, on a Tara Knudsen home run off the scoreboard. Both teams went on to the NCAA Tournament.



DIRECTIONS TO GLENN FIELD:

Take exit 250 off of Interstate 75. If driving from the North, procede to 14th Street and turn right. If driving from the South, turn left onto 14th Street. Follow 14th Street to Mecaslin Street and turn right. The field is on the left.

PAGE 38 🎒 2004 GEORGIA TECH SOFTBALL



NFCA ALL-AMERICAN

Third-Team Shortstop

2002	. Tara Knudsen
First-Team Shortstop	
1997	Laura Williams

ALL-SOUTHEAST REGION

Fir	st	Т	ea	ım	

2002	Tara Knudsen
	Jessica Sallinger
1997	Laura Williams
1996	Stephanie Webb
Second Team	·
1999	Anne Knobbe
	Heather Sumrow
1997	Heather Sumrow
	Lauren Webb
1995	Stephanie Webb
	Stephanie Weitman
1994	Śtephanie Webb

NCAA REGIONAL ALL-TOURNAMENT TEAM

2003	Jessica Sallinger
2002	Katie Donovan
	Jamie Frost
	Jessica Sallinger
	Lindsay Wood

ACC COACH OF THE YEAR

2002	 Kate Madden
1995	 Regina Tomaselli

ACC PLAYER OF THE YEAR

1997 Laura Williams

ACC ROOKIE OF THE YEAR

2002	Jessica Sallinger
1997	Anne Knobbe
1994	Laura Williams
1992	. Stephanie Weitman

ALL-ACC

2003	Tara Knudsen
	Jessica Sallinger
	Tara Knudsen
	Lindsay Wood
	Anne Knobbe
1999	Anne Knobbe
1330	Lauren Webb
1997	Lauren Webb
	Laura Williams
1996	Terri Bolden
	Laura Williams

1995	Stephanie Weitman
	Laura Williams
1994	Stephanie Weitman
	Laura Williams
1993	Juanita Albarado
1992	Juanita Albarado
	Debbie Wilson

AA

RR

CC

DD

FF

GG

HH

11

KK

Albarado, Juanita (1990-93)

Anzek, Stephanie (1993)

Baldwin, Selena (1991)

Bolden, Terri (1994-97)

Bolton, Paige (1993-96) Borowsky, Lynne (1992-94)

Boyett, Lauren (1997-99)

Brown, Laura (1993-96) Brown, Mandy (1987)

Cain, Lynne (1987)

Cluff, Meador (1988) Coursey, Felicia (2002-03)

Deal, Miki (1998-99)

Donovan, Katie (2002-03)

El Sheshai, Dina (1990-93)

Ezell, Wendy (1988-91)

Frost, Jamie (1999-2002)

Ging, Melanie (1987-89) Goodman, Tiffany (2000-03)

Glantz, Erin (2001-02)

Grey, Jeanette (1996-98)

Gulakowski, Kim (1991-93)

Harper, Andrea (1992-1995)

Hawley, Erin (1998-2001) Holder, Sheri (1987-88)

Hosier, Amy (2003)

Howard, Kelli (1996) Howell, Melanie (1999)

Huffman, Kelly (1995)

Hulsey, Jan (1990-93)

Huskins, Shannon (1991)

Irwin, Donna (1987-88)

Johnson, Nikki (1994) Johnson, Shanna (1996)

Jones, Julie (1988)

Jones, Heather (1996-97)

Knobbe, Anne (1997-2000)

Knudsen, Tara (2001-03)

Krastins, Laila (1992-94)

Kumar, Kirin (2002-03)

Jacobson, Kori (1999-2001)

Jenkins, Melissa (1991, 1994)

Gunn, Ropekia (1990-92)

Camp, Christie (1991-93)

Caviness, Roberta (1990)

Choate, Wendy (1991-92)

Biggers, Jennifer (1998-2001) Bickford, Abby (1998-2000)

Bishop, Amy (1990-91, 1993)

Ballard, Lisa (1989)

Bartle, Liz (2003)

ACC TOURNAMENT MVP

2002 Jessica Sallinger

ALL-ACC TOURNAMENT

2003 Katie	Donovan
2002 Katie	Donovan
Soray	
Jessic	a Sallinger
Lind	say Wood
2000 Heathe	er Śumrow
1999 Anr	ie Knobbe
1998 Lau	
1997 L	ori Steiner
Ве	th Warren
Laura	a Williams
1996 Pa	
Laura	Williams
1995 L	
Lau	ren Webb
Stephanie	
1994 Stephanie	
Te	
1993 Juanita	
1992 Rope	
Juanita	

ALL-ACC METRO

1995	Lori Steiner
	Laura Williams

NFCA ACADEMIC ALL-AMERICAN

1997 Lauren Boyett
Lori Steiner
1996 Lori Steiner
Laura Williams

VERIZON ACADEMIC ALL-DISTRICT III

2003 Erin Voeltz (First Team) Sara Wissmann (Second Team)

GTE ACADEMIC ALL-DISTRICT III

1997	Laura Williams
1996	Lori Steiner
	Laura Williams
1995	Lori Steiner
	Laura Williams

ACC ACADEMIC HONOR ROLL

2003 - Elizabeth Carls, Felicia Coursey, Katie Donovan, Erir Voeltz, Sara Wissmann, Peri Zakin

2002 - Katie Donovan, Kirin Kumar, Mimi Utt, Tasha Waugh Sara Wissmann, Erin Voeltz

2001 - Jamie Frost, Erin Glantz, Tiffany Goodman, Erir Hawley, Kori Jacobson, Susanne Miller, Lacey Schanz, Eller Styer, Mimi Utt, Erin Voeltz, Sara Wissmann, Lindsay Wooc 2000 - Anne Knobbe, Susanne Miller, Lacey Schanz, Laurer Schwartz, Jamie Smith, Beth Warren

1999 - Lauren Boyett, Miki Deal, Melanie Howell, Kor Jacobsen, Lauren Schwartz, Jamie Smith, Beth Warren **1998** - Lauren Boyett, Miki Deal, Erin Ryan, Carye Schiller,

Erin Wall, Beth Warren, Lauren Webb

1997 - Lauren Boyett, Anne Knobbe, Erin Ryan, Lori Steiner, Heather Sumrow, Lauren Webb, Laura Williams

1996 - Terri Bolden, Paige Bolton, Erin Ryan, Lori Steiner, Laura Williams1995 - Paige Bolton, Erin Ryan, Lori Steiner, Laura Williams

1994 - Terri Bolden, Lynne Borowsky, Lori Steiner, Laura Williams

1993 - Juanita Albarado, Lynne Borowsky, Dina El Sheshai 1992 - Juanita Albarado, Deborah Wilson

1991 - Juanita Albarado

1990 - Cynthia Self

- 1989 Melanie Ging, Lisa Nea, Cynthina Self
- 1988 Lisa Neal, Cynthia Self

FASTPITCH LETTERWINNERS

La Benne, Karen (1991) Lord, Paige (1987-90)

HONOR ROLL

MM

McRae, Claudette (1988) Melgaard, Mandy (1996-97) Miller, Susanne (1998-2001)

NN Neal, Lisa (1987-90) Neff, Tara (2002-03)

PP Pogson, Deidre (1993)

RR

Reeder, Misty (1989-91) Reddick, Soraya (2001-03) Riddlehoover, Kathryn (1988-89) Robertson, Amy (1995) Rolin, Mechelle (1992-95) Ryan, Erin (1995-98)

SS

Sallinger, Jessica (2002-03) Sams, Tracy (1987-88) Schiller, Carey (1996-98) Schanz, Lacey (1998-2001) Schlechte, Lauren (2003) Schwartz, Lauren (1997-2000) Self, Cindy (1988-90) Shelton, Shannon (1989-92) Smith, Jamie (1996-97, '99-2000) Steiner, Lori (1994-97) Stricher, Melissa (1987) Styer, Ellen (1998-2001) Sumrow, Heather (1997-2000)

тт

Tannenbaum, Laurie (1987)

UU Utt, Mimi (1999, 2001-02)

VV Voeltz, Erin (2001-03)

ww

Wall, Erin (1995-98) Warren, Beth (1997, 1999-2000) **Waugh, Tasha (2001-03)** Webb, Lauren (1995-98) Webb, Stephanie (1993-96) Weitman, Stephanie (1992-95) Wells, Kim (1988) White, Heather (1991) White, Heather (1991) Whitworth, Suzanne (1987-89) Williams, Laura (1994-97) Wilson, Debbie (1992) **Wissmann, Sara (2001-03)** Wood, Lindsay (2000-03)

ZZ Zakin, Peri (2003)

Active players in **bold**

2004 GEORGIA TECH SOFTBALL DAGE 39

ALI-TIME SERIES RECORDS

Opponent Record
Akron
Alabama2-4
Arizona0-1
Arizona State0-1
Arkansas 1-1
Auburn
Augusta
Austin Peay 1-1 Baptist 1-3
Baptist
Boston College
Boston University
Bradley 1-1
Brown 0-1
California 0-1
Campbell 3-1
Canisius
Centenary0-1
Central Michigan0-1
Charleston Southern 3-2
Charlotte 15-9-1
Chattanooga 5-4
Coastal Carolina
College of Charleston 1-1
Columbus 2-11
Connecticut0-1
Delaware State 1-0
Delta State 0-1
DePaul 1-1
Drake 1-3
Drexel
East Carolina
Eastern Kentucky 1-1
Eastern Michigan
Elon
Evansville
Florida
Florida A&M
Florida Atlantic
Florida International0-1
Florida State
Fordnam
Furman 10-17 Gardner-Webb
George Mason
Georgia
Georgia College
Georgia Southern
Georgia State
Greensboro College 1-0
Harvard
Hiwassee
Huntingdon0-1
Illinois 1-2
Illinois-Chicago 1-4
lowa 1-0
Indiana 1-1
Indiana State 0-1
Jackson State 1-0
Jacksonville State 4-0
Kansas 1-0
Kennesaw State 0-2
Kentucky 1-0
Kutztown State 1-0
Lander College 0-2
Lee College
Limestone College 1-1
Lipscomb
Long Beach State 1-0
Long Island1-0
Louisana-Monroe 1-0
Louisiana Tech 1-2
Louisiana Tech 1-2 Maine
Louisiana Tech 1-2 Maine 1-0 Manchester 0-1
Louisiana Tech 1-2 Maine 1-0 Manchester 0-1 Manhattan 1-0
Louisiana Tech 1-2 Maine 1-0 Manchester 0-1

McNeese State
Mercer 43-12
Miami (Ohio) 1-0
Middle Tennessee State 0-2
Minnesota 0-3
Mississippi1-4
Mississippi State
Missouri Baptist0-1
Missouri-Kansas City 1-0
Morehead State
Morris Brown
Nicholls State
North Carolina
North Carolina A&T 1-0
UNC Asheville
UNC Greensboro
UNC Wilmington 10-2
Niagara 1-0
Northeastern Illinois 2-0
Northwestern 0-1
Northwestern State 1-0
Notre Dame 0-2
Oakland University (Mich.)
Ohio 1-2
Ohio State 0-1
Oklahoma State0-1
Oregon0-1
Oregon State 0-1
Penn State 0-1
Pittsburgh
Pillsburgh
Princeton
Radford
Rhode Island 1-0
Rutgers
Saginaw Valley State 1-1
Saint Andrews 2-0
Saint Francis 2-0
Saint Leo 0-1
Saint Louis0-1
Saint Mary's College
Samford
San Jose State0-1
Santa Clara 1-0
South Carolina0-19
Southern 1-0
USC-Aiken
USC-Spartanburg
South Florida
South Fiorida
Southern IIInois 1-3
Southern Mississippi0-4
Southeast Louisiana0-1
Southeast Missouri State 0-1
Southwestern Louisiana0-3
Southwest Missouri State 1-0
Stanford1-1
Stetson 1-2
Syracuse 1-0
Tennessee 1-2
Tennessee-Martin1-1
Tennessee Tech
Toledo
Towson
Troy State
UC-Santa Barbara0-1
Utah
Valdosta State
Valparaiso
Virginia 10-29
Virginia Tech 3-2
Wagner 1-0
West Georgia 3-6
Wichita State 1-1
Winthrop 14-12
Wisconsin0-3
Wisconsin-Lacrosse0-1
Wisconsin-Superior
Wright State
Youngstown State
2004 Opponents In Bold.

YEAR-BY-YEAR FASTPITCH RESULTS Year Record Pct. 2003 38-25 .603 2002 52-18 .743 2001 24-29 .453 2000 25-33 .431 1997...... 22-34 .393 1996 32-20 .615 1994...... 35-23 .603 1993...... 28-25 .528 1992...... 30-22 .577 1991...... 38-12-1 .770 1989...... 19-16-1 .542 <u>1988</u>..... 12-30 .286 1987 6-27 .182 Total 452-443-2 .505

YEAR-BY-YEAR FASTPITCH HEAD COACHES


Year	Coach(es)
2003	Kate Madden
2002	Kate Madden
2001	Kate Madden
2000	Kate Madden
1999	Kate Madden
1998	Regina Tomaselli
1997	Regina Tomaselli
	Regina Tomaselli
1995	Regina Tomaselli
1994	Regina Tomaselli
1993	Regina Tomaselli
1992	Regina Tomaselli
1991	Regina Tomaselli
1990 Judy S	ackfield/Nick Mazza
1989 Judy Sac	kfield/Butch Watkins
	Dennis Benedict
1987 Terry (Chambers/Tom Jones

YEAR-BY-YEAR FASTPITCH CAPTAINS

2003	
	Tiffany Goodman, Tara Neff,
	Lindsay Wood
	Jamie Frost, Mimi Utt
2001	Erin Hawley, Lacey Schanz,
	Susanne Miller, Jennifer Biggers,
	Ellen Styler
	Anne Knobbe, Lauren Schwartz,
	Jamie Smith, Heather Sumrow
1999	Anne Knobbe, Miki Deal
1998	Erin Wall
1997	Laura Williams
1996	Stephanie Webb
	Mechelle Rolin, Stephanie Weitman
1994	Lynne Borowsky, Andrea Harper
	Christie Camp, Juanita Albarado
1992	Shannon Shelton
1991	Wendy Ezell
1990	Paige Lord, Misty Reeder
1989	Paige Lord, Suzanne Whitworth
1988	Sheri Holder, Kim Wells
1987	Mandy Brown, Lori Stringer
	Lori Tannenbaum

2004 Opponents In Bold.

Maryland 12-15



CAREER RECORDS



Anne Knobbe (1997-2000) was a two-time All-ACC performer for the Jackets. Knobbe ranks in seven offensive categories for Tech and is the school's home run king and RBI champ.

Highest Career Batting Average

.323	Tara Knudsen	2001-03
.329	Anne Knobbe	
.343	Stephanie Webb	1993-96
.355	Stephanie Weitman	1992-95
.419	Laura Williams	

Highest Career Slugging Percentage

.583	Tara Knudsen	
.581	Anne Knobbe	
.578	Laura Williams	
.502	Stephanie Weitman	
.438	Stephanie Webb	

Most Career Home Runs

39	Anne Knobbe	
34	Tara Knudsen	2001-03
15	Lindsay Wood	
14	Stephanie Weitman	
13	Tasha Waugh	

Most Career Triples

31	Laura Williams	
15	Stephanie Webb	
12	Stephanie Weitman	
11	Jan Hulsey	
10	Ellen Styer	

Most Career Doubles44Lindsay Woo

44	Lindsay Wood	2000-03
40	Anne Knobbe	1997-2000
31	Stephanie Webb	1993-96
00		
30	Tara Knudsen	2001-03
30 30	Tara Knudsen Lori Steiner	

Most Career Hits

292	Laura Williams	
232	Stephanie Webb	
226	Stephanie Weitman	
213	Anne Knobbe	
198	Terri Bolden	
198	Lauren Schwartz	

Most Career RBI

172	Anne Knobbe	
123	Stephanie Weitman	
102	Tara Knudsen	
92	Laura Williams	
89	Lauren Webb	

Most Career Runs Scored

163	Laura Williams 1994-97	
140	Stephanie Webb 1993-96	
129	Terri Bolden 1994-97	
116	Lauren Schwartz 1997-2000	
115	Lauren Webb 1995-98	

Most Career Walks

80	Tara Knudsen	
76	Anne Knobbe 1997-2000	
68	Lori Stringer 1987-90	
63	Lauren Webb 1995-98	
60	Jamie Frost 1999-2002	
60	Lindsay Wood 2000-03	

Most Career Sacrifices

52	Heather Sumrow 1997-2000
49	Shannon Shelton 1989-92
46	Lauren Schwartz 1997-2000
34	Ellen Styer 1998-2001
28	Mechelle Rolin 1992-95

Most Career Stolen Bases

110	Laura Williams	1994-97
65	Lauren Schwartz	1997-2000
56	Terri Bolden	1994-97
49	Ropekia Gunn	1990-92
42	Lauren Schwartz	1997-98

Most Career Games Played

239	Jamie Frost 1999-2002
230	Lauren Schwartz 1997-2000
225	Anne Knobbe 1997-2000
219	Terri Bolden 1994-97
219	Heather Sumrow 1997-2000



CAREER DEFENSIVE LEADERS

Most C	areer Chances	1 1 1 1 1 1 1 1 1 1 1 1 1 1 1 1 1 1 1
1279	Lynne Borowsky	
1157	Wendy Ezell	
1032	Lindsay Wood	
1012	Ellen Styer	
996	Lori Steiner	

Most Career Put Outs

1167	Lynne Borowsky 199	92-94
1067	Wendy Ezell 198	39-91
880	Lori Steiner 199	94-97
835	Lindsay Wood 200)0-03
656	Juanita Albarado 199	90-93

Most Career Assists

556	Jamie Frost	
490	Ellen Styer	
472	Stephanie Webb	
440	Laura Williams	
352	Mechelle Rolin	


CAREER PITCHING LEADERS

Most Career Wins

50	Jessica Sallinger	2002-03
45	Erin Ryan	
42	Jamie Smith	1996-2000
42	Erin Voeltz	
		2001 00
34	Dina El Sheshai	

Lowest Career ERA

1.22	Jessica Sallinger	2002-03
1.30	Nikki Johnson	
1.42	Misty Reeder	1989-91
1.46	Amy Robertson	
1.61	Kim Gulakowski	





Most Career Complete Games

71	Jessica Sallinger	
53	Jamie Smith	
51	Erin Voeltz	2001-03
45	Erin Ryan	
41	-	

Most Career Strikeouts

674	Jessica Sallinger 2002-03	,
316	Erin Voeltz 2001-03	
281	Dina El Sheshai 1990-93	
258	Erin Ryan 1995-98	
188		

Most Career Innings Pitched

570.0	Jamie Smith	1996-2000
506.1	Jessica Sallinger	2002-03
495.0	Erin Voeltz	2001-03
481.1	Dina El Sheshai	1990-93
460.1	Erin Ryan	1995-98

Most Career Saves

17	Dina El Sheshai	
6	Erin Voeltz	2001-03
4	Kim Gulakowski	
3	Jessica Sallinger	
3	Carey Schiller	
3	Amy Robertson	

2004 GEORGIA TECH SOFTBALL 🎃 PAGE 43

SEASON RECORDS

Highest Season Batting Average

.478	Laura Williams 1997
.413	Laura Williams1996
.405	Sherri Holder
.402	Laura Williams1994
.383	Anne Knobbe

Highest Season Slugging Percentage

.743	Anne Knobbe 2000
.687	Tara Knudsen
.617	Laura Williams1996
.605	Anne Knobbe 1999
.604	Laura Williams1994

Highest Season On-Base Average

.560	Meador Cluff198	8
.503	Laura Williams199	7
.479	Laura Williams199	6
.467	Anne Knobbe	0
.464	Tara Knudsen 200	2

Most Home Runs in a Season

16	Anne Knobbe	2000
16	Tara Knudsen	2002
13	Tara Knudsen	2003
10	Anne Knobbe	1999
9	Anne Knobbe	1998

Most Triples in a Season

11	Laura Williams	1994
8	Laura Williams	1996
8	Laura Williams	1995
6	Felicia Coursey	2002
6	Stephanie Webb	1994
6	Stephanie Weitman	

Most Doubles in a Season

27	Lindsay Wood	2002
14	Lauren Webb	
13	Tara Knudsen	
12	Tara Knudsen	
12	Anne Knobbe	
12	Terri Bolden	
12	Lori Steiner	
12	Stephanie Webb	

Most Hits in a Season

87	Laura Williams 1997
80	Tara Knudsen
70	Laura Williams 1995
69	Laura Williams 1996
68	Stephanie Weitman 1994

Most RBI in a Season

62	Anne Knobbe	
51	Anne Knobbe	
51	Tara Knudsen	
41	Stephanie Weitman	
39	Tara Knudsen	

Most Runs Scored in a Season

49	Lauren Webb 1998
46	Tara Knudsen
46	Laura Williams 1994
43	Stephanie Webb 1993
43	Ropekia Gunn 1991

Most Walks in a Season

37	Tara Knudsen 2002	2
33	Tara Knudsen 2003	
29	Katie Donovan 2002	2
27	Felicia Coursey 2002	2
26	Anne Knobbe)

Most Sacrifices in a Season

25	Shannon Shelton 1990	
19	Lauren Schwartz 1999	
17	Heather Sumrow 1997	
17	Ellen Styer 2001	
14	Heather Sumrow	
14	Mechelle Rolin 1994	
14	Lynne Borowsky 1993	

Most Stolen Bases in a Season

32	Laura Williams1996
27	Laura Williams 1997
26	Laura Williams1994
26	Lauren Schwartz1998
25	Laura Williams 1995

Consecutive Game Hitting Streak

16	Laura Williams	1995
15	Laura Williams	1997
14	Laura Williams	1996
14	Laura Williams	1994
12	Amy Bishop	1991

Laura Williams was Tech's first All-American back in 1992. She holds 10 career and single-season records at Georgia Tech.



PAGE 44 🍏 2004 GEORGIA TECH SOFTBALL

SINGLE-SEASON INDIVIDUAL DEFENSE

Most C	Chances in a Season	1 1 10
464	Lindsay Wood	
462	Lynne Borowsky	
421	Erin Hawley	
417	Lynne Borowsky	
408	Lori Steiner	

Most Put Outs in a Season

Lindsay Wood	
Lynne Borowsky	
Erin Hawley	
Lori Steiner	
Lynne Borowsky	
	Lynne Borowsky Erin Hawley Lori Steiner

Most Assists in a Season

Lori Neal 199	90
Christie Camp 19	93
Nikki Johnson 19	94
Jamie Frost 200	
Ellen Styer	99
	Christie Camp

SINGLE-SEASON INDIVIDUAL PITCHING

Most Wins in a Season

28	Jessica Sallinger	
22	Jessica Sallinger	
17	Misty Reeder	
17	Nikki Johnson	
17	Erin Voeltz	

Lowest ERA in a Season

0.94	Kim Gulakowski 1991
1.13	Tiffany Goodman 2001
1.17	Jessica Sallinger 2002
1.26	Misty Reeder 1991
1.26	Jessica Sallinger 2003

Most Complete Games in a Season C - 11

32	Jessica Sallinger	
32	Jessica Sallinger	
28	Nikki Johnson	
26	Mimi Útt	
25	Erin Voeltz	2001
25	Jamie Smith	

Most Strikeouts in a Season

337	Jessica Sallinger 2002
337	Jessica Sallinger 2003
127	Nikki Johnson 1994
123	Mimi Utt
119	Erin Voeltz 2001

Most Saves In a Season

5	Dina El Sheshai 1993
5	Dina El Sheshai 1992
5	Dina El Sheshai 1991
4	Kim Gulakowski 1991
3	Jessica Sallinger 2002

Most Innings Pitched in a Season

257.0	Jessica Sallinger 2002
249.1	Jessica Sallinger 2003
240.2	Mimi Utt 1999
223.1	Jamie Smith 2000
	Nikki Johnson 1994

Scoreless Innings Streak

24	Misty Reeder	
20	Kim Gulakowski	
19	Erin Ryan	
17	Jessica Sallinger	
17 14	Jessica Sallinger Paige Lord	
••	Jessica Sallinger Paige Lord Paige Lord	

SEASON/GAME RECORDS

SINGLE-SEASON TEAM RECORDS

Most Games Won:	52 (2002)
Most Games Lost:	38 (1999)
Most Shutouts:	17 (2002)
Most Shutouts Allowed:	13 (1993)
Longest Winning Streak:	13 (1991)
Most Runs Scored:	312 (1994)
Most Runs Allowed:	260 (1999)
Most Hits:	494 (1994)
Most Hits Allowed:	475 (1999)
Most Walks:	198 (2002)
Most Walks Allowed:	199 (2002)
Most Strikeouts:	459 (2003)
Most Strikeouts Allowed:	

SINGLE-GAME INDIVIDUAL RECORDS

At Bats
Most recently: Felicia Coursey vs. Princeton, March 16, 2003
Runs
Lauren Schwartz, vs. Delaware State, Feb. 26, 1999
Hits
Most Recently: Tara Knudsen, vs. Mercer, March 30, 2003
Doubles
Anne Knobbe, vs. Samford, Feb. 18, 1998
Stephanie Webb, vs. St. Francis, April 1, 1994
Triples
Most Recently: Tara Knudsen vs. Syracuse, March 8, 2002
Home Runs
Most Recently: Tara Knudsen vs. Harvard, March 26, 2003
Runs Batted In
Stephanie Weitman, vs. Winthrop, March 27, 1992
Bases on Balls Three (Six times)
Most Recently: Soraya Reddick, vs. Princeton, March 16, 2003
Stolen Bases
Lauren Schwartz, vs. Mississippi, Feb. 27, 1998
Innings Pitched 11
Misty Reeder, vs. Valparaiso, March 8, 1989
Strikeouts
Jessica Sallinger, vs. Oakland, Feb. 23, 2003
Jessica Sallinger, vs. Maryland, March 22, 2003
Strikeouts (Seven Innings)
Jessica Sallinger, vs. Chattanooga, May 18, 2002
Putouts
Wendy Ezell, vs. Mercer, March 13, 1990
Assists
Nikki Johnson, vs. Coastal Carolina, March 25, 1994
Errors
Lori Steiner, vs. Eastern Michigan, Feb. 20, 1994

SINGLE-GAME TEAM RECORDS

Most Runs Scored: 26 vs. Delaware St., 2/26/99 Most Runs Allowed: 16 (4 times) Most recently vs. Indiana State, 3/1/97 Largest Margin of Victory: 25 vs. Delaware St., 2/26/99 Largest Margin of Defeat: 15 (Twice) vs. Indiana State, 3/1/97; vs. North Carolina, 4/25/96 Most Hits: 20 (Three Times) vs. Samford, 2/16/97; vs. Georgia Southern, 2/15/00; vs. Radford, 3/4/00 Most Hits Allowed: 17 (Two Times) vs. North Carolina, 4/25/96; vs. Tennessee, 2/20/99 Most Hits in a Doubleheader: 37 vs. Samford, 2/16/97 Most RBI: 23 vs. Delaware St., 2/20/99 Most RBI allowed: 14 vs. North Carolina, 4/25/96 Most Errors: 8 (Two Times) vs. Eastern Michigan, 2/20/94; vs. Charlotte,. 3/8/94 Most Errors Against: 8 vs. Charlotte, 2/25/96 Longest Game: 11 innings (Two Times) vs. Valparaiso, 3/8/89; vs. Mercer, 3/13/90

2004 GEORGIA TECH SOFTBALL 📖 PAGE 45

EAR-BY-YEAR RESULTS hW, L 2-0, 1-3 hW, L 2-1, 0-4 3/9 Baptist (2)

3/10

3/11

3/13

hW.

Tennessee Tech (2)

George Mason (2)

4-3 (8), 1-4

1987 Record: 6-27 Home: 4-10 Away: 2-13					
Date	Site	Score	Opponent		
3/3	hL, L		Samford (2)		
3/7	hL, W	2-7, 6-4	Georgia Southern (2)		
3/10	hL, L	1-8, 3-6	Columbus College (2)		
3/12	hL, L	3-5, 3-16	West Georgia (2)		
3/27	aW, L	6-3, 8-10	USC -Spartanburg (2)		
4/5	hL, W	1-9, 6-1	Tennessee Tech (2)		
4/7	aW, L	7-3, 1-2	Mercer-Macon (2)		
4/10	aL	0-5	West Florida %		
4/10	nL	6-7	Mercer %		
4/10	nL	7-8	Samford %		
4/10	nL	1-3	Mississippi College %		
4/11	nL	3-16	Delta State %		
4/14	aL, L	2-4, 5-6	Columbus College (2)		
4/16	hL, L	0-10, 0-11	Georgia State (2)		
4/20	aL, L	3-10, 3-13	Winthrop (2)		
4/22	aL, L	3-8, 2-10	West Georgia (2)		
4/28	aL, L	0-10, 3-11	Furman (2)		
4/30	hW, W	2-0, 3-2	Mercer-Macon (2)		
5/1	aL, L	1-11, 9-10	Samford (2)		

% — West Florida Invitational Pensacola Fla

	H: 6-11 A: 4	l-14
Site hL hW aL, W hL hL, L hL, L aU, L aU, L aU, L aU, L aU, L nW nL hL, L nW, M aL, L hW, W aL, L hW, W aL, L hL, L aL, L hV, M aL, L aL, L hV, M aL, L aL, M AL,	Score 4-10 9-5 3-4, 5-2 0-1 10-5 1-12 1-7, 0-14 0-6, 1-6 5-3, 5-10 4-0, 7-8 0-1, 0-5 1-5, 1-8 0-1, 0-4 1-12 2-3, 0-1 /1-0, 1-0 1-7, 1-8 0-3, 0-1 /1-10, 1-0 1-10, 1-0 1-10, 1-0 1-10, 1-0 1-10, 1-0 1-10, 1-0 1-10, 1-0 1-10, 1-0 1-10, 1-10 1-10, 1-10, 1-10 1-10, 1-10, 1-10 1-10, 1-10, 1-10, 1-10 1-10, 1-10, 1	P14 Characteristic Constants Component Huntington College UNC-Wilmington Samford (2) Valparaiso Greensboro College Baptist USC-Spartanburg (2) Winthrop (2) Georgia Southern (2) West Georgia (2) USC-Spartanburg (2) Winthrop (2) Columbus College (2) West Georgia % St. Leo % Columbus College % Samford (2) Samford (2) Columbus College (2) West Georgia # Georgia State Mercer-Macon (2) (2) Mercer-Macon (2) #
est Flori lumbus eit	da Invitation Invitational	al
Site hL, L hL hL, T aW, L hL, W hW, L nW nL nW nL nW nL hW, W hW, V aL, L aW	Score 0-9, 0-4 1-2 2-5, 2-2 2-1, 5-11 2-5, 1-0 4-2, 1-2 11-2 1-6 0-6 1-2 3-2 6-7 (4-2, 2-0 (1-0, 1-0 0-3, 0-2 5-0	A: 4-4 Opponent Virginia (2) Baptist Tennessee Tech (2) UNC-Wilmington (2) Valparaiso (2) George Mason (2) Wisconsin Superior % Maschester % Lee % Kutztown % Wisconsin-Lacrosse % Samford (2) St. Andrews (2) Mercer Macon(2) North Carolina A&T Georgia Southern (2)
	Site hL hL hL hL, W hL, L hW, L hL, L hW, L al, L nNL nL, L nW, L hL, L nW, L hL, L nW, W hL, L WW, W hL, L NW, W nL hL, NW, W nL hL, NN, N nNL nNW, N nNL nNW, W hW, L	$\begin{array}{llllllllllllllllllllllllllllllllllll$

Columbus College @

Mercer Macon (2)

hL, W 3-4 (9), 6-5 Georgia State (2)

aW, W 1-0, 1-0 Samford (2) # hW, W 3-2 (8),12-0 USC-Spartanburg (2)

4/14

4/18

4/20

4/23

4/25

— Forfeit

1990

2/18

3/3

3/4

3/4

3/5

aL 3-5

hW, W4-0, 5-1

 Becord:
 15-34
 H:
 12-13
 A:
 1-14

 Date
 Site
 Score
 Opponent

 2/17
 hW, W
 12-0 (5), 13-8
 USC-Aiken (2)

0-4, 3-13 (5) Furman (2)

East Carolina

UNC-Wilmington (2)

Lander (2)

hL, L 0-2 (10), 0-5 Virginia (2)

% — West Florida Invitational

@ — Columbus Invitational

aL, L

hL, L 0-3, 2-6

hW. L 4-2, 1-2

hL 1-8

hW, W5-4 (11), 5-1 Mercer (2) aL, L 0-1, 1-2 (10) UNC-Charlotte (2) 3/15 3/16 aL, L 1-2 (9), 1-6 Winthrop (2) hW, L 2-1, 2-5 (8) Winthrop (2) hW, L 2-1, 2-7 Limestone (2) 3/18 3/253/30 1-9 (5) Wichita State % nL 3/30 nL 0-10 (5) Florida State % 3/30 nl 1-5 Austin Peav % 3/31 3-4 So. Mississippi % nL 3/31 nW 2-1 (8) Samford % 3/31 nL 0-4 Oklahoma State % 4/3 hL, L 2-3, 0-2 Samford (2) 4/15 aL, L 1-7, 0-1 (9) Georgia State (2) 4/16 hW, W7-0, 2-0 Hiwassee(2) aL, W 45(8), 7-6(10) Samford (2) Hiwassee(2) 4/17 4/20 nW 4-0 Mercer @ 2-3 (9) 1-2, 1-2 4/20al Columbus @ 4/21 nL, L Maryville (2) @ 4/24 1-2 (8), 1-3 Mercer (2) aĽ, Ľ 4/27 4-11, 3-13 (6) Tennessee Tech (2) aL, L Southern Invitational, Birmingham, Ala @ - Columbus Invitational, Columbus, Ga. 1991 Record: 38-12-1 H: 21-4-1 A: 8-4 Site aW, W 7-0, 2-1 Opponent Date 2/16Samford (2) 2/23 hW, W4-0, 8-0 USC-Aiken (2) 2/25 2/27 hW, W6-0, 3-0 hW, W6-4, 3-1 Campbell (2) Georgia College (2) 3/4 hW, W3-1, 1-0 UNC-Wilmington (2) 3/7 3/8 hW, W2-1 (8), 2-1 hW, L 3-2, 5-7 Georgia State (2) Charleston So. (2) 3/11 hW, W5-3, 5-2 George Mason (2) hL, L 0-3, 1-2 (8) East Carolina (2) aW, L 4-3, 7-9 USC-Aiken (2) aW, W 7-5, 11-3 Georgia College 3/13 3/243/26 Georgia College (2) 4/3 hW, W10-0 (5), 5-2 Augusta (2) 4/6 nW 6-1 Austin Peav % 4/6 nW 4-0 Georgia College % 4/6 aL 1-7 Furman % 4/6 4/6 nW 8-6 East Carolina % 3-4 (8) nL Coastal Carolina % 4/6 nL 4-5 UNC-Charlotte % 4/7 4/9 hW, L 4-2, 0-2 Winthrop (2) aW 2-1 Mercer 4/12 nW 11-1 (6) UNC-Asheville @ 4/12nW 8-0 UNC-Wilmington @ 4/12 al 1-3North Carolina @ 4/13 nW 2-1 Mercer @ 4/13 0-5 East Carolina @ nL aL, W 1-2, 8-1 4/15Georgia Southern (2) 4/19 nŴ 5-0 Mercer & 4/19 aW 2-0 Columbus & 4/20nL 0-2(9)USC-Spartanburg & 4/20 nW Mercer & 2-1 4/20 4-0 nW USC-Spartanburg & 4/22 hW, W9-1, 9-1 Florida A&M (2) hW, W4-1, 7-1 4/26Samford (2) 4/27 hW, T 1-0, 4-4 (8) UNC-Charlotte (2) % — Furman Spring Fling, Greenville, SC @ — Lady Tar Heel Invitational, Chapel Hill, NC - Colúmbus Invitational, Columbus, Ga. 1992 Record: 30-22 (1-3) H: 16-6 A: 8-6 Site Score aL, L 2-8, 0-1 Date Opponent South Carolina (2) Saginaw Vally State(2) 2/27 hL, W 0-1, 5-0 USC-Aiken (2) 2/29 hW, W1-0, 5-1 3/1hL, W 1-4, 6-5 (8) Samford (2) aL, W 1-4, 3-1 3/4 UNC-Charlotte (2) hL, W 0-2, 2-0 Charleston Southern (2) 3/6 3/7 hW, W3-0, 2-1 Tennessee Tech (2) hW W7-3 8-7 Valdosta State (2) 3/9 3/11 hW, W11-1 (6), 3-2 Mercer (2) 3/14 3/27 hW, W5-1, 5-2 Morehead State (2) nL 0-3 Furman % 3/27 nW 12-2 (5) Winthrop % 3/27 nL Notre Dame % 2-6 nW 3/28 4-1 Georgia State % 3/28 nW 7-3 Georgia State % 3/28 nL 0-8 South Carolina % 4/3nL 0-2 North Carolina @ 4/3 Coastal Carolina @ 2-3nl 4/3 nW 8-6 (8) East Carolina @ 4/4 4/4 nL 0-6 North Carolina @ Coastal Carolina @ nL 0-4 4/8 4/10 4/11 aL, W 2-3 (8), 5-4 (8) Samford (2) UNC-Greensboro (2) UNC-Wilmington & aW, W 3-1, 6-4 nW 11-1 (6) 4/11 nL 0-10 (6) Florida State & 4/11 4/12 aW 4-3 North Carolina & 4-1 nW Winthrop & 4/12 1-7 East Carolina & nL

4/22 4/25 4/26 4/29 4/30	aL, W hW, W aW, W	2-0, 3-4 2-5, 3-2 /2-0, 4-3 /3-0, 8-1 0-3, 1-5	Furman (2) Georgia State (2) Georgia Southern (2) Mercer (2) Kennesaw State (2)
			Birmingham, Ala. reenville, S.C. hapel Hill, N.C. Ilahasee, Fla.
	C Cham	pionship, Ta	llahasee, Fla.
1993 Record: Date 2/18 2/20 2/23 2/26 2/26 2/27 3/6 3/7 3/9 3/10 3/20 3/20 3/20 3/20 3/21 3/21 3/21 3/21 3/21 3/21 3/21 3/21	Site aW, M aL, W nL aL, W nW aL, L nW nW aL, L nW nW aL nW nW aL nW nW nW hW hW hW hW hW hW hW hW hW hW hW hW hW		A: 5-11 Opponent Mercer (2) South Carolina (2) Tennessee Tech (2) Minnesota % DePaul % Samford % SW Louisiana % Florida State (2) Florida State (2) Florida A&M (2) Winthrop (2) Flurna (2) UNC-Charlotte @ South Carolina @ UNC-Charlotte @ South Carolina @ UNC-Charlotte @ South Carolina & Ohio & Akron & Mercer ~ UNC-Charlotte ~ Georgia State ~ North Carolina ~ Drexel ~ Mercer (2) UNC-Charlotte ! Winthrop ! East Carolina ! North Carolina ? Drexel ~ Mercer (2) UNC-Charlotte ! Winthrop ! East Carolina ! Coastal Carolina ? North Carolina ? North Carolina ? North Carolina ? Florida State Georgia State (2) Georgia Sta
& —Wir ~ — Bu ! — Tar I	aL, L uisiana (uth Carc nthrop Ir zz Class Heel Inv	ivitational, R sic, Marietta,	apel Hill, N.C.
1994 Record: Date 2/17 2/19 2/19 2/20 2/20 2/20 2/20 2/27 2/28 3/4 3/8 3/10 3/20 3/23 3/25 3/25 3/26 3/26 3/26 3/26 3/26 3/26 3/26 3/26	Site aW, W aL aL aV, W hL, L aL, W aL, W aL, W aL, W hW, L hW, W NW nW nW nW nW nW nW nW nW nW nW nW nW nW	$\begin{array}{c} \textbf{2.5)} \text{ H: 10-4}\\ \textbf{5core}\\ \textbf{(60, 8-1)}\\ \textbf{2.9}\\ \textbf{5.6}\\ \textbf{-}\\ \textbf{-}$	Opponent Mercer(2) Eastern Michigan % South Carolina % Eastern Michigan % South Carolina % Samford (2) Virginia (2)* Louisiana Tech (2) Florida State (2)* UNC-Charlotte (2) Florida State (2)* UNC-Charlotte (2) Furman (2) North Carolina (2)* North Carolina (2)* North Carolina (2)* Net Ellinios (2) Coastal Carolina @ St. Francis @ Marshall @ Col. of Charleston @ Radford ~ Wagner ~ St. Francis ~ Troy State ~ Tennessee State ~ Nicholls State ~

4/19

4/19

4/23

nl 4-5

nl 2-3

hW, W9-1, 5-4

Florida State

Georgia Southern (2)

Virginia

hL, W 0-2, 11-3 (6) Samford (2) 4/194/22 nL Florida State 1-2 4/22 0-4 nL North Carolina ^ hW, W6-0, 6-4 4/25Mercer (2) hW, W8-0 (5), 4-2 Georgia Southern (2) 4/30 Conference Game % - South Carolina Round Robin, Columbia, S.C. @ - Winthrop Invitational, Rock Hill, S.C. ~ - Buzz Classic, Marietta, Ga. & - Tar Heel Invitational, Chapel Hill, N.C. ! — , Chattanooga, Tenn. ^ — ACC Tournament, Tallahassee, Fl. 1995 Record: 30-25 (3-3) H: 11-7 A: 9-5 Date 2/21 Site Score Opponent aL, W 0-1, 8-0 (6) Samford (2) aW, W 4-0, 11-2 2/23 Mercer (2) hL, L 4-9, 1-10 hL, L 0-7, 5-11 2/25 Florida State (2)* South Carolina (2) 2/263/1 hW, W 5-2, 11-3 (5) UNC-Charlotte (2) 3/43-4 Middle Tenn. St. % nL 3/4 1-3 Trov State % nl hL, W 2-5, 5-0 3/18 Winthrop (2) 3/21 aŴ, W 3-2, 8-0 North Carolina (2)* 3/22aW, L 9-3, 1-2 Virginia (2)* UNC-Greensboro @ 3/24 4-5 (8) nl 3/24 nW 4-3 (8) Georgia Southern @ Akron @ UNC-Charlotte @ 3/25 nl 3-7 11-1 (5) 3/25 nW 3/25 0-1 Eastern Kentucky @ nL hW, W3-2, 8-4 hW, W4-2, 8-1 Toledo (2) Maryland (2)* 3/293/30 UNC-Wilmington ~ 3/31 nW 6-1 3/31nW 8-0 (5) Maine ~ 3/31 Georgia Southern ~ nW 2-1 4/1 0-3 Bradley ~ nL Troy State ~ 4/1 nW 3-2 4/1 0-7 nl Nicholls State ~ 4/3 hW, W5-0, 8-2 Mercer (2) 4/5 2-6, 2-5 Georgia State (2) aL, Ĺ 4/8hW, W10-2, 7-2 Samford (2) 4/9 1-2, 0-1 South Florida (2) hL, L 4/11 aW, W 5-1, 5-3 Georgia Southern (2) 4/14nl 1-2 SE Missouri St. & 4/14 nW 10-2 Samford & 4/14 nL 0-1 SW Lousiana & Furman & George Mason & 4/15 nL 5-7 (11) 4/15 nW 8-1 4/15 Illinios-Chicago & nL 4/21nW 3_1 Virginia ' Florida State 4/21 nl 1-2 4/22 nW 7-4 Virginia ' 4/22 2-5 Florida State ^ nL aL, W 2-3, 5-1 Tenn-Chattanooga (2) 4/25* — Conference Game % - Georgia State Tournament, Atlanta, Ga. @ — Winthrop Invitational, Rock Hill, S.C. - Buzz Classic, Marietta, Ga. & -- , Chattanooga, Tenn. - ACC Tournament, Tallahassee, Fla. 1996 Results: 32-20 (4-3) H: 12-5 A: 10-8 Site aL, W Score Opponent Solution (2) Date 2/17 2/24 aL, L 0-1, 0-10 (5) South Carolina (2) aW, W 8-0 (5), 12-3 UNC-Charlotte (2) aW, L 3-2, 1-2 Winthrop (2) 2/25Winthrop (2) 2/26 hW, W 5-2, 4-3 Samford (2) 2/28 3/1 nW 11-3 George Mason % Eastern Michigan % 3/1 1-3 nL 3/2nW Radford % 3/3nW 6-0 Towson State % 3/3 Wisconsin % nL 1-2 3/5 hW, W14-4 (5), 3-2 Valparaiso (2) 3/7 hW, W10-0 (5), 4-2 Mercer (2) 3/16 hW, W5-2, 5-4 Virginia (2)* 0-1, 1-3 3/19 aL, Ĺ South Florida (2) aW, W 8-0, 5-1 3/20 Bethune-Cookman (2) aW, L 5-0, 0-5 3/21 Stetson (2) 3/23 aL, W 0-2, 3-1 Florida State (2)* 3/28hL, W 0-2, 1-0 Maryland (2)* 3/29 nl 1-5 North Carolina ~ 3/29 0-1 (9) Tenn-Martin ~ nL 3/29 nW 9-0 (5) Wichita State ~ 3/30 nW 4-3 Drexel ~ 13-0 (4) 4/5 nW Samford @ 4/5nW 5-4 (10) Nicholls State @ 4/6 nW 3-1 Florida Atlantic @ nŴ 4/6 5-4 Tennessee @ nW 2-1 Troy State @ 4/6 4/7nl 0-5Tennessee @ 4/9 hL, W 2-3, 3-1 Georgia State (2) 4/10 2-4, 6-7 hĽ, L Furman (2) 4/12 aW, W 5-3, 5-0 Mercer (2)



3-10

Florida State

Virginia

4/17 aL 0-6

4/17 nL 4/25 hL 1-16 (6) North Carolina*

* - Conference Game % — East Carolina Tournament, Greenville, N.C. ~ — Buzz Classic, Marietta, Ga.

@ - Samford Spring Invitational, Birmingham, Ala.

- ACC Tournament, Raleigh, N.C.

1997

1997		0.0.11.40.4	
Record: Date	: 22-34 (Site	(2-6) H: 10-1 Score	1 A: 5-11 Opponent
2/16	aW. V	V 7-6 (8), 14-1 (F	5)Samford (2)
2/21	nL	2-3	Ohio %
2/21	nL	2-11 (5)	Illinios-Chicago %
2/22 2/22	nW	7-1 (6) 1-0	UNC-Greensboro %
2/22	nW nl	4-6	Marshall % East Carolina %
3/1	nL	4-6 (8)	Georgia Southern @
3/1	nL	0-16 (5)	Indiana State @
3/2	nL	2-8	Georgia @
3/2 3/4	nL bw/ w	1-7 V15-7, 9-6	Tennessee Tech @ Samford (2)
3/6	al.l	2-5.3-4	UNC-Charlotte (2)
3/8	hW, V	V5-3, 9-2	North Carolina (2)*
3/10	hL, W	2-3 (8), 5-2	
3/12	hW, V	V9-3, 5-0	Winthrop (2)
3/13 3/15	hW	8-7 1-2, 5-1	Radford Georgia Southern (2)
3/23	aL, W hL, L	1-5, 5-8	Florida State (2)*
3/24	hL	1-5	Minnesota
3/25	hL, W	1-4, 6-4	Utah (2)
3/27	hŴ, L		Evansville (2)
3/28 3/28	nW nL	9-2 0-1 (8)	Youngstown State ~ Middle Tenn. St. ~
3/29	nW	4-0	Auburn ~
3/29	nW	5-4	Casisius ~
3/29	nL	1-9 (6)	SW Louisiana ~
4/1	aW, L	4-3, 2-5	Furman (2)
4/3 4/5	hL, L aL, W	3-4, 6-3	5) South Carolina (2) Georgia State (2)
4/6	hL, L	0-7, 1-6	South Florida (2)
4/8	aĽ, Ľ	1-2, 4-7	Mercer (2)
4/11	aL, L		Virginia (2)*
4/13	aL, L	1-2, 0-3 7-8	Maryland (2)*
4/17 4/18	nL nW	7-0 7-2	North Carolina ^ Virginia ^
4/19	nW	3-2 (8)	North Carolina ^
4/19	nL	0-9 (6)	Maryland ^
4/26	nL	6-8	Louisiana Tech &
4/26	nL	1-3	Ole Miss &
@ — Gi ~ — Bi	uzz Clas	sic, Marietta	Raleigh, N.C. ient, Atlanta, Ga. , Ga.
— AC	Clourn	ament, Mari	etta, Ga. , Oxford, Ms.
— AC & — Ol	Clourn	ament, Mari	etta, Ga.
& Ol 1998	e Miss F	ament, Mari Rebel Classic	etta, Ga. , Oxford, Ms.
- AC & - Ol 1998 Record	e Miss F 24-32 (Site	ament, Mari Rebel Classic (2-6) H: 12-1 Score	etta, Ga. , Oxford, Ms. 11 A: 4-14
- AC & - Ol 1998 Record: <u>Date</u> 2/15	e Miss F : 24-32 (<u>Site</u> aL, W	ament, Mari Rebel Classic (2-6) H: 12-1 <u>Score</u> 4-5, 9-8	etta, Ga. , Oxford, Ms. 1 A: 4-14 <u>Opponent</u> Georgia Southern (2)
- AC & - Ol 1998 Records <u>Date</u> 2/15 2/18	e Miss F : 24-32 (<u>Site</u> aL, W hL, W	(2-6) H: 12-1 Score 4-5, 9-8 2-3, 6-1	etta, Ga. , Oxford, Ms. 1 A: 4-14 <u>Opponent</u> Georgia Southern (2) Samford (2)
- AC & - Ol 1998 Records <u>Date</u> 2/15 2/18 2/20	e Miss F 24-32 (<u>Site</u> aL, W hL, W nL	(2-6) H: 12-1 Score 4-5, 9-8 2-3, 6-1 1-4	etta, Ga. , Oxford, Ms. 1 A: 4-14 <u>Opponent</u> Georgia Southern (2) Samford (2) Illinois-Chicago %
- AC & - Ol 1998 Records <u>Date</u> 2/15 2/18	e Miss F : 24-32 (<u>Site</u> aL, W hL, W	(2-6) H: 12-1 Score 4-5, 9-8 2-3, 6-1	etta, Ga. , Oxford, Ms. 1 A: 4-14 <u>Opponent</u> Georgia Southern (2) Samford (2) Illinois-Chicago % Campbell % Kentucky %
- AC & - Ol 1998 Record: <u>Date</u> 2/15 2/18 2/20 2/20 2/21 2/21	e Miss F 24-32 (<u>Site</u> aL, W hL, W nL nW nW nW	(2-6) H: 12-1 Score 4-5, 9-8 2-3, 6-1 1-4 1-3 6-2 10-1 (5)	etta, Ga. , Oxford, Ms. 1 A: 4-14 <u>Opponent</u> Georgia Southern (2) Samford (2) Illinois-Chicago % Campbell % Kentucky % Radford %
- AC & - Ol 1998 Record: <u>Date</u> 2/15 2/18 2/20 2/20 2/21 2/21 2/21 2/25	e Miss F 24-32 (<u>Site</u> aL, W hL, W nL nW nW nW hW, V	2-6) H: 12-1 Score 4-5, 9-8 2-3, 6-1 1-4 1-3 6-2 10-1 (5) V 6-5, 6-3	etta, Ga. , Oxford, Ms. 1 A: 4-14 <u>Opponent</u> Georgia Southern (2) Samford (2) Illinois-Chicago % Campbell % Kentucky % Radford % Mercer (2)
- AC & - Ol 1998 Record: 2/15 2/18 2/20 2/20 2/21 2/21 2/21 2/25 2/27	e Miss F = 24-32 (<u>Site</u> aL, W hL, W nL nW nW nW hW, V hW, L	2-6) H: 12-1 Score 4-5, 9-8 2-3, 6-1 1-4 1-3 6-2 10-1 (5) V6-5, 6-3 8-3, 0-1	tta, Ga. , Oxford, Ms. 1 A: 4-14 <u>Opponent</u> Georgia Southern (2) Samford (2) Illinois-Chicago % Campbell % Kentucky % Radford % Mercer (2) Ole Miss (2)
– AC & – Ol 1998 Record: 2/15 2/18 2/20 2/20 2/21 2/21 2/21 2/25 2/27 2/28	e Miss F = 24-32 (<u>Site</u> aL, W hL, W nL nW nW nW hW, V hW, L nL	2-6) H: 12-1 Score 4-5, 9-8 2-3, 6-1 1-4 1-3 6-2 10-1 (5) V6-5, 6-3 8-3, 0-1 2-4	etta, Ga. , Oxford, Ms. 1 A: 4-14 <u>Opponent</u> Georgia Southern (2) Samford (2) Illinois-Chicago % Campbell % Kentucky % Radford % Mercer (2) Ole Miss (2) Ole Miss @
- AC & - Ol 1998 Record: 2/15 2/18 2/20 2/20 2/21 2/21 2/21 2/25 2/27	e Miss F = 24-32 (<u>Site</u> aL, W hL, W nL nW nW nW hW, V hW, L	2-6) H: 12-1 Score 4-5, 9-8 2-3, 6-1 1-4 1-3 6-2 10-1 (5) V6-5, 6-3 8-3, 0-1	tta, Ga. , Oxford, Ms. 1 A: 4-14 <u>Opponent</u> Georgia Southern (2) Samford (2) Illinois-Chicago % Campbell % Kentucky % Radford % Mercer (2) Ole Miss (2)
– AC & – Ol 1998 Record: 2/15 2/18 2/20 2/20 2/21 2/21 2/25 2/27 2/28 2/28 3/1 3/1	e Miss F 24-32 (Site aL, W hL, W nL nW hW, V hW, V hW, V hW, V nL nL nW nW	ament, Mari Rebel Classic 2-6) H: 12-1 5-50-8 2-3, 6-1 1-3 6-2 10-1 (5) V6-5, 6-3 8-3, 0-1 2-4 0-2 16-0 (5) 8-7	tta, Ga. , Oxford, Ms. 1 A: 4-14 Opponent Georgia Southern (2) Samford (2) Illinois-Chicago % Campbell % Kentucky % Radford % Mercer (2) Ole Miss (2) Ole Miss (2) Ole Miss (2) Northwestern State @
- AC & - Ol 1998 Record: <u>2</u> /15 2/20 2/20 2/21 2/21 2/21 2/25 2/27 2/28 2/28 3/1 3/1	e Miss F e Miss F aL, W hL, W hL, W nL nW nW hW, V hW, V hW, V nL nL nW nW nW nW	ament, Mari Rebel Classic 2-6) H: 12-1 <u>Score</u> 4-5, 9-8 2-3, 6-1 1-4 1-3 6-2 10-1 (5) V6-5, 6-3 8-3, 0-1 2-4 0-2 16-0 (5) 8-7 2-1	etta, Ga. , Oxford, Ms. 1 A: 4-14 Opponent Georgia Southern (2) Samford (2) Illinois-Chicago % Campbell % Kentucky % Radford % Mercer (2) Ole Miss @ Tennessee Tech @ St. Louis @ Northwestern State @ Virginia Tech @
- AC & - Ol 1998 Record: 2/15 2/18 2/20 2/20 2/21 2/21 2/21 2/25 2/27 2/28 2/28 3/1 3/1 3/7	e Miss F 24-32 (<u>Site</u> aL, W hL, W nL nW nW hW, V hW, V hW, V hW, V nL nW nW nW nW nW nW	ament, Mari Rebel Classic 2-6) H: 12-1 <u>Score</u> 4-5, 9-8 2-3, 6-1 1-4 1-3 6-2 10-1 (5) V6-5, 6-3 8-3, 0-1 2-4 0-2 16-0 (5) 8-7 2-1 0-5, 0-6	etta, Ga. , Oxford, Ms. 1 A: 4-14 Opponent Georgia Southern (2) Samford (2) Illinois-Chicago % Campbell % Kentucky % Radford % Mercer (2) Ole Miss (2) Ole Miss (2) Tennessee Tech (2) St. Louis (2) Northwestern State (2) Virginia Tech (2) North Carolina (2)*
- AC & - Ol 1998 Record: <u>2</u> /15 2/20 2/20 2/21 2/21 2/21 2/25 2/27 2/28 2/28 3/1 3/1	e Miss F e Miss F aL, W hL, W hL, W nL nW nW hW, V hW, V hW, V nL nL nW nW nW nW	ament, Mari Rebel Classic 2-6) H: 12-1 <u>Score</u> 4-5, 9-8 2-3, 6-1 1-4 1-3 6-2 10-1 (5) V6-5, 6-3 8-3, 0-1 2-4 0-2 16-0 (5) 8-7 2-1 0-5, 0-6 2-6	tta, Ga. , Oxford, Ms. 1 A: 4-14 <u>Opponent</u> Georgia Southern (2) Samford (2) Illinois-Chicago % Campbell % Kentucky % Radford % Mercer (2) Ole Miss (2) Ole Miss (2) Ole Miss (2) Ole Miss (2) Ole Miss (2) Northwestern State @ Virginia Tech @ Northwestern State @ Virginia Tech @ North Carolina (2)* Southern Illinios
- AC & - Ol 1998 Record: <u>Date</u> 2/15 2/18 2/20 2/20 2/21 2/21 2/21 2/21 2/25 2/27 2/28 3/1 3/1 3/7 3/9	e Miss F : 24-32 (<u>Site</u> aL, W hL, W nL nW hW, V hW, V hW, V hW, V nL nL nW nW nW nW nW aL, L hL	ament, Mari Rebel Classic 2-6) H: 12-1 <u>Score</u> 4-5, 9-8 2-3, 6-1 1-4 1-3 6-2 10-1 (5) V6-5, 6-3 8-3, 0-1 2-4 0-2 16-0 (5) 8-7 2-1 0-5, 0-6	etta, Ga. , Oxford, Ms. 1 A: 4-14 Opponent Georgia Southern (2) Samford (2) Illinois-Chicago % Campbell % Kentucky % Radford % Mercer (2) Ole Miss @ Tennessee Tech @ St. Louis @ Northwestern State @ Virginia Tech @ North Carolina (2)* Southern Illinios Georgia State
- AC & - Ol 1998 Record: <u>Date</u> 2/15 2/18 2/20 2/20 2/21 2/21 2/25 2/27 2/25 2/27 2/28 3/1 3/1 3/7 3/9 3/10 3/11 3/23	e Miss F e Miss F aL, W aL, W nL nL nW nW hW, V hW, V hW, V hW, V hW, L nL nL nW nW aL, L hL	ament, Mari Rebel Classic 2-6) H: 12-1 Score 4-5, 9-8 2-3, 6-1 1-4 1-3 6-2 10-1 (5) V6-5, 6-3 8-3, 0-1 2-4 0-2 16-0 (5) 8-7 2-1 0-5, 0-6 2-1 0-8 (5), 3-6 5-7	etta, Ga. , Oxford, Ms. 1 A: 4-14 <u>Opponent</u> Georgia Southern (2) Samford (2) Illinois-Chicago % Campbell % Kentucky % Radford % Mercer (2) Ole Miss @ Tennessee Tech @ St. Louis @ Northwestern State @ North western State @ North Carolina (2)* Southern Illinios Georgia State South Carolina (2) Maryland*
– AC & – Ol 1998 Record: <u>Date</u> 2/15 2/18 2/20 2/20 2/20 2/21 2/25 2/27 2/28 2/28 3/1 3/1 3/1 3/7 3/9 3/10 3/11 3/23 3/24	e Miss F 24-32 (<u>Site</u> aL, W hL, W nL nW nW hW, L nL nW nW hW, L nL nW nW hW, L hL hL hL hL hL	ament, Mari ekel Classic 4-5, 9-8 2-3, 6-1 1-4 1-3 6-2 10-1 (5) V6-5, 6-3 8-3, 0-1 2-4 0-2 16-0 (5) 8-7 2-1 0-8 (5), 3-6 5-7 0-5	etta, Ga. , Oxford, Ms. 1 A: 4-14 <u>Opponent</u> Georgia Southern (2) Samford (2) Illinois-Chicago % Campbell % Kentucky % Radford % Mercer (2) Ole Miss (2) Northwestern State (2) Northwestern State (2) North Carolina (2)* Southern Illinios Georgia State South Carolina (2) Maryland*
– AC & – Ol 1998 Record: <u>Date</u> 2/15 2/18 2/20 2/20 2/20 2/20 2/21 2/25 2/27 2/28 2/28 3/1 3/1 3/1 3/1 3/7 3/9 3/10 3/11 3/23 3/24 3/25	e Miss F 24-32 (aL, W hL, W hL, W nW nW nW nW nW nW nW nW nW n	ament, Mari Rebel Classic 2-6) H: 12-1 <u>Score</u> 4-5, 9-8 2-3, 6-1 1-4 1-3 6-2 10-1 (5) V6-5, 6-3 8-3, 0-1 2-4 0-2 16-0 (5) 8-7 2-1 0-5, 0-6 2-6 2-1 0-8 (5), 3-6 5-7 0-5 0-8 (6), 4-8 (5), 4-8 (tta, Ga. , Oxford, Ms. 1 A: 4-14 <u>Opponent</u> Georgia Southern (2) Samford (2) Illinois-Chicago % Campbell % Kentucky % Radford % Mercer (2) Ole Miss @ Tennessee Tech @ St. Louis @ Northwestern State @ North Carolina (2)* Southern Illinios Georgia State South Carolina (2) Maryland* Maryland* Maryland* Marking (2)
– AC & – Ol 1998 Record: <u>Date</u> 2/15 2/18 2/20 2/20 2/20 2/21 2/25 2/27 2/28 2/28 3/1 3/1 3/1 3/7 3/9 3/10 3/11 3/23 3/24	e Miss F 24-32 (<u>Site</u> aL, W hL, W nL nW nW hW, L nL nW nW hW, L nL nW nW hW, L hL hL hL hL hL	ament, Mari ekel Classic 4-5, 9-8 2-3, 6-1 1-4 1-3 6-2 10-1 (5) V6-5, 6-3 8-3, 0-1 2-4 0-2 16-0 (5) 8-7 2-1 0-8 (5), 3-6 5-7 0-5	etta, Ga. , Oxford, Ms. 1 A: 4-14 <u>Opponent</u> Georgia Southern (2) Samford (2) Illinois-Chicago % Campbell % Kentucky % Radford % Mercer (2) Ole Miss (2) Northwestern State (2) Northwestern State (2) North Carolina (2)* Southern Illinios Georgia State South Carolina (2) Maryland*
- AC & - Ol 1998 Record: <u>Date</u> 2/15 2/18 2/20 2/20 2/20 2/21 2/25 2/27 2/28 2/28 3/1 3/1 3/1 3/1 3/10 3/11 3/25 3/26 3/27	e Miss F e Miss F aL, W nL nL nW nW hW, V hW, L nL nW nW hW, V hW, L nL nW nW nW aL, L hL hL hL hL hL hL nW nW nW nW nW nW nW nW nW nW	ament, Mari ekelel Classic 2-6) H: 12-1 <u>Score</u> 4-5, 9-8 2-3, 6-1 1-4 1-3 6-2 10-1 (5) V6-5, 6-3 8-3, 0-1 2-4 0-2 16-0 (5) 8-7 2-1 0-5, 0-6 2-6 2-1 0-8 (5), 3-6 5-7 0-8 (6), 4-8 5-3 7-1 2-1	eta, Ga. , Oxford, Ms. 1 A: 4-14 <u>Opponent</u> Georgia Southern (2) Samford (2) Illinois-Chicago % Campbell % Kentucky % Radford % Mercer (2) Ole Miss @ Tennessee Tech @ St. Louis @ Northwestern State @ Northwestern State @ North Carolina (2)* Southern Illinios Georgia State South Carolina (2) Maryland* Utah (2) Wright State UNC-Charlotte ~ Nicholls State ~
– AC & – Ol 1998 Record: <u>Date</u> <u>2/15</u> 2/15 2/20 2/20 2/20 2/21 2/21 2/25 2/27 2/28 3/1 3/1 3/7 3/9 3/10 3/11 3/23 3/24 3/25 3/26 3/27 3/28	e Miss F 2432 (t aL, W nL nL nW nW nW nW nW nW nW nW nW nW	ament, Mari Rebel Classic 2-6) H: 12-1 <u>Score</u> 4-5, 9-8 2-3, 6-1 1-4 1-3 6-2 10-1 (5) V6-5, 6-3 8-3, 0-1 2-4 16-0 (5) 8-7 2-1 0-8 (6), 4-8 5-3 7-1 2-4 (8)	etta, Ga. , Oxford, Ms. 1 A: 4-14 Opponent Georgia Southern (2) Samford (2) Illinois-Chicago % Campbell % Kentucky % Radford % Mercer (2) Ole Miss @ Tennessee Tech @ St. Louis @ North Wastern State @ Virginia Tech @ North Carolina (2)* South Carolina (2)* South Carolina (2) Maryland* Maryland* Maryland* Utah (2) Wright State UNC-Charlotte ~ Nicholls State ~ Florida Atlantic ~
– AC & – Ol 1998 Record: 2/15 2/15 2/20 2/20 2/20 2/21 2/21 2/25 2/27 3/1 3/1 3/7 3/9 3/10 3/11 3/7 3/23 3/24 3/25 3/27 3/27 3/27 3/27 3/28	e Miss R e Miss R 24-32 (aL, W hL, W hL, W nW hW, L nW nW hW, L nW nW aL, L hL hL hL hL hL hW nW nW nW nW nW nW nW nW nW n	ament, Mari lebel Classic 4-5, 9-8 2-3, 6-1 1-4 1-3 6-2 10-1 (5) V6-5, 6-3 8-3, 0-1 2-4 0-2 16-0 (5) 8-7 2-1 0-5, 0-6 2-6 2-1 0-5, 0-6 2-6 2-1 0-5 0-5 0-5 0-5 0-5 0-3 2-3 2-4 (8) 5-3 3-3 2-4 (8) 5-3 3-3 2-4 (8) 5-3 3-3 2-4 (8) 5-3 3-3 2-4 (8) 5-3 3-3 2-4 (8) 5-3 3-3 2-4 (8) 5-3 3-3 2-4 (8) 5-3 3-3 2-4 (9) 2-4 (9) 2-4 (9) 2-4 (9) 2-4 (9) 2-4 (9) 2-5 (9) 2-7 (9) (9) (9) (9) (9) (9) (9) (9) (9) (9)	ta, Ga. , Oxford, Ms. 1 A: 4-14 <u>Opponent</u> Georgia Southern (2) Samford (2) Illinois-Chicago % Campbell % Kentucky % Radford % Mercer (2) Ole Miss @ Tennessee Tech @ St. Louis @ Northwestern State @ Virginia Tech @ North Carolina (2)* Southern Illinios Georgia State South Carolina (2) Maryland* Utah (2) Wright State UNC-Charlotte ~ Nicholls State ~ Florida Atlantic ~ Drake ~
– AC & – Ol 1998 Record: <u>Date</u> <u>2/15</u> 2/15 2/20 2/20 2/20 2/21 2/21 2/25 2/27 2/28 3/1 3/1 3/7 3/9 3/10 3/11 3/23 3/24 3/25 3/26 3/27 3/28	e Miss F 2432 (t aL, W nL nL nW nW nW nW nW nW nW nW nW nW	ament, Mari Rebel Classic 2-6) H: 12-1 <u>Score</u> 4-5, 9-8 2-3, 6-1 1-4 1-3 6-2 10-1 (5) V6-5, 6-3 8-3, 0-1 2-4 16-0 (5) 8-7 2-1 0-8 (6), 4-8 5-3 7-1 2-4 (8)	etta, Ga. , Oxford, Ms. 1 A: 4-14 Opponent Georgia Southern (2) Samford (2) Illinois-Chicago % Campbell % Kentucky % Radford % Mercer (2) Ole Miss @ Tennessee Tech @ St. Louis @ North Wastern State @ Virginia Tech @ North Carolina (2)* South Carolina (2)* South Carolina (2) Maryland* Maryland* Maryland* Utah (2) Wright State UNC-Charlotte ~ Nicholls State ~ Florida Atlantic ~
– AC & – Ol 1998 Record: 2/15 2/15 2/20 2/20 2/20 2/21 2/25 2/27 2/28 2/28 2/28 3/1 3/1 3/1 3/7 3/9 3/10 3/11 3/23 3/24 3/24 3/25 3/26 3/27 3/27 3/28 3/28 3/28 3/28 3/28	e Miss R e Miss R 24-32 C Site aL, W hL, W hL, W hW, L nW nW hW, L hL hL hL hK hK hK hK hK hK hK hK hK hK	ament, Mari lebel Classic 4-5, 9-8 2-3, 6-1 1-4 1-3 6-2 10-1 (5) V6-5, 6-3 8-3, 0-1 2-4 0-2 16-0 (5) 8-7 2-1 0-8 (5), 3-6 5-7 0-8 (6), 4-8 5-3 7-1 2-1 2-4 (8) 5-3 2-0 0-2 1-4, 1-5 	etta, Ga. , Oxford, Ms. 1 A: 4-14 Opponent Georgia Southern (2) Samford (2) Illinois-Chicago % Campbell % Kentucky % Radford % Mercer (2) Ole Miss (2) Northwestern State (2) Northwestern State (2) North Carolina (2) Maryland* Utah (2) Wright State UNC-Charlotte ~ Nicholls State ~ Florida Atlantic ~ Corale - Florida Atlantic ~ UNC-Charlotte (2)
- AC & - Ol 1998 Record: 2/15 2/15 2/12 2/20 2/20 2/20 2/21 2/25 2/27 2/28 2/28 3/1 3/1 3/1 3/1 3/1 3/23 3/24 3/25 3/26 3/27 3/27 3/27 3/28 3/29 3/28 3/29 3/28 3/29 3/28	C TOUM e Miss F 24-32 (1 aL, W hL, W nL nL nW nW hW, V hW, L nL nW nW nW aL, L hL hL hL hL hL hL hL hL hL hL hL hL hL	ament, Mari ekele Classic 2-6) H: 12-1 <u>Score</u> 4-5, 9-8 2-3, 6-1 1-4 1-3 6-2 10-1 (5) V6-5, 6-3 8-3, 0-1 2-4 0-2 16-0 (5) 8-7 2-1 0-5, 0-6 2-6 2-7 0-5 0-8 (6), 4-8 5-3 2-0 0-2 1-4, 1-5 0-1 (9), 1-2 (1	etta, Ga. , Oxford, Ms. 1 A: 4-14 Opponent Georgia Southern (2) Samford (2) Illinois-Chicago % Campbell % Kentucky % Radford % Mercer (2) Ole Miss (2) Northwestern State (2) Northwestern State (2) North Carolina (2) Maryland* Utah (2) Wright State UNC-Charlotte ~ Nicholls State ~ Florida Atlantic ~ Drake ~ Georgia Southern ~ Florida Atlantic ~ UNC-Charlotte (2) (2) South Florida (2)
- AC & - Ol 1998 Record: <u>Date</u> 2/15 2/15 2/17 2/20 2/20 2/20 2/21 2/25 2/27 2/28 3/1 3/1 3/1 3/1 3/25 3/26 3/27 3/28 3/27 3/28 3/27 3/28 3/29 3/28 4/3 4/3 4/3	e Miss F 2432 (1 at, W hL, W hL, W hW, V hW, V hW, V hW, V hW, V hW, V hW, V hW, V hW, V hW, V hL, L hL hL, L hL, L L aL, L L aL, L L AL, L L AL, W NW	ament, Mari ekelel Classic 2-6) H: 12-1 <u>Score</u> 4-5, 9-8 2-3, 6-1 1-4 1-3 6-2 10-1 (5) V6-5, 6-3 8-3, 0-1 2-4 0-2 16-0 (5) 8-7 2-1 0-5, 0-6 2-6 0-8 (5), 3-6 5-7 0-5 0-8 (5), 3-6 5-7 0-5 0-8 (6), 4-8 5-3 2-1 2-4 (8) 5-3 2-1 2-4 (8) 5-3 2-1 0-2 0-2 0-2 0-2 0-5 0-6 0-7 0-5 0-7 0-5 0-7 0-7 0-7 0-7 0-7 0-7 0-7 0-7	eta, Ga. , Oxford, Ms. 1 A: 4-14 Opponent Georgia Southern (2) Samford (2) Illinois-Chicago % Campbell % Kentucky % Radford % Mercer (2) Ole Miss @ Tennessee Tech @ North western State @ North Carolina (2)* Southern Illinios Georgia State South Carolina (2)* South Carolina (2) Maryland* Maryland* Maryland* Urah (2) Wright State ~ Florida Atlantic ~ Drake ~ Georgia Southern ~ Florida Atlantic ~ Ilorida State (2)* South Florida (2) Florida State (2)*
- AC & - Ol 1998 Record: 2/15 2/15 2/20 2/20 2/20 2/21 2/25 2/27 2/28 2/28 2/28 3/1 3/1 3/7 3/9 3/10 3/11 3/7 3/9 3/10 3/11 3/23 3/24 3/25 3/26 3/27 3/27 3/27 3/28 3/28 3/28 3/28 3/28 3/28 3/28 3/28	e Miss F e Miss F aL, W hL, W nL nW nW hW, L nW nW hW, L hL hL hW aL, L hW nW nW nW nW nW nW nW nW nW n	ament, Mari ekel Classic 4-5, 9-8 2-3, 6-1 1-4 1-3 6-2 10-1 (5) V6-5, 6-3 8-3, 0-1 2-4 0-2 16-0 (5) 8-7 2-1 0-5, 0-6 2-6 2-7 0-8 (5), 3-6 5-3 2-7 0-8 (5), 3-6 5-3 2-4 (8), 5-3 2-3 2-4 (8), 4-8 5-3 2-3 2-4 (8), 4-8 5-3 2-4 (8), 4-8 5-3 2-4 (8), 4-8 5-3 2-4 (8), 4-8 5-3 2-4 (8), 4-8 5-3 2-4 (9), 1-2 (12, 1-5) (14, 1-5) (14, 1-5) (14, 1-5) (14, 1-5) (14, 1-5) (14, 1-5) (15, 1-6) 2-4 (16, 1-6) (16, 1-6) (etta, Ga. , Oxford, Ms. 1 A: 4-14 Opponent Georgia Southern (2) Samford (2) Illinois-Chicago % Campbell % Kentucky % Radford % Mercer (2) Ole Miss @ Tennessee Tech @ St. Louis @ Northwestern State @ Virginia Tech @ North Carolina (2)* Southern Illinios Georgia State South Carolina (2) Maryland* Utah (2) Wright State UNC-Charlotte ~ Nicholls State ~ Florida Atlantic ~ Drake ~ Florida Atlantic ~ INC-Charlotte (2) Ø) South Florida (2) Florida State (2)* I Georgia Southern ~ Florida State (2)* I Georgia Southern (2)*
- AC & - Ol 1998 Record: <u>Date</u> 2/15 2/15 2/20 2/20 2/20 2/21 2/25 2/27 2/28 3/1 3/1 3/1 3/2 3/28 3/26 3/27 3/28 3/28 3/27 3/28 3/27 3/28 3/28 3/27 3/28 3/28 3/27 3/28 3/28 3/27 3/28 3/27 3/28 3/27 3/28 3/27 3/28 3/27 3/28 3/27 3/28 3/27 3/28 3/27 3/28 3/27 3/28 3/27 3/28 3/27 3/28 3/27 3/28 3/27 3/28 3/27 3/28 3/27 3/28 4/3 4/3 4/3 4/3 4/3 4/3 4/3 4/3	e Miss F e Miss F aL, W hL, W nL nW nW hW, L nW nW hW, L hL hL hW aL, L hW nW nW nW nW nW nW nW nW nW n	ament, Mari ekel Classic 4-5, 9-8 2-3, 6-1 1-4 1-3 6-2 10-1 (5) V6-5, 6-3 8-3, 0-1 2-4 0-2 16-0 (5) 8-7 2-1 0-5, 0-6 2-6 2-7 0-8 (5), 3-6 5-3 2-7 0-8 (5), 3-6 5-3 2-4 (8), 5-3 2-3 2-4 (8), 4-8 5-3 2-3 2-4 (8), 4-8 5-3 2-4 (8), 4-8 5-3 2-4 (8), 4-8 5-3 2-4 (8), 4-8 5-3 2-4 (8), 4-8 5-3 2-4 (9), 1-2 (12, 1-5) (14, 1-5) (14, 1-5) (14, 1-5) (14, 1-5) (14, 1-5) (14, 1-5) (15, 1-6) 2-4 (16, 1-6) (16, 1-6) (eta, Ga. , Oxford, Ms. 1 A: 4-14 Opponent Georgia Southern (2) Samford (2) Illinois-Chicago % Campbell % Kentucky % Radford % Mercer (2) Ole Miss @ Tennessee Tech @ North western State @ North Carolina (2)* Southern Illinios Georgia State South Carolina (2)* South Carolina (2) Maryland* Maryland* Maryland* Urah (2) Wright State ~ Florida Atlantic ~ Drake ~ Georgia Southern ~ Florida Atlantic ~ Ilorida State (2)* South Florida (2) Florida State (2)*
- AC & - Ol 1998 Record: 2/15 2/15 2/20 2/20 2/20 2/21 2/25 2/27 2/27 2/28 2/28 2/28 2/28 2/28 3/1 3/1 3/7 3/9 3/10 3/11 3/23 3/24 3/26 3/27 3/27 3/28 3/28 3/28 3/28 3/28 3/28 3/28 3/28	e Miss F e Miss F aL, W hL, W nL nW nW hW, L nW nW hW, L hL hL hW aL, L hW nW nW nW nW nW nW nW nW nW n	ament, Mari ekel Classic 4-5, 9-8 2-3, 6-1 1-4 1-3 6-2 10-1 (5) V6-5, 6-3 8-3, 0-1 2-4 0-2 16-0 (5) 8-7 2-1 0-5, 0-6 2-6 2-7 0-8 (5), 3-6 5-3 2-7 0-8 (5), 3-6 5-3 2-4 (8), 5-3 2-3 2-4 (8), 4-8 5-3 2-3 2-4 (8), 4-8 5-3 2-4 (8), 4-8 5-3 2-4 (8), 4-8 5-3 2-4 (8), 4-8 5-3 2-4 (8), 4-8 5-3 2-4 (9), 1-2 (12, 1-5) (14, 1-5) (14, 1-5) (14, 1-5) (14, 1-5) (14, 1-5) (14, 1-5) (15, 1-6) 2-4 (16, 1-6) (16, 1-6) (etta, Ga. , Oxford, Ms. 1 A: 4-14 Opponent Georgia Southern (2) Samford (2) Illinois-Chicago % Campbell % Kentucky % Radford % Mercer (2) Ole Miss (2) Southers Illinois Georgia State South Carolina (2)* Maryland* Utah (2) Wright State UINC-Charlotte ~ Nicholls State ~ Florida Atlantic ~ Drake ~ Georgia Southern ~ Florida Atlantic ~ Drake ~ Georgia Southern ~ Florida State (2)* I Georgia Southern ~ Florida State (2)* I Georgia Southern (2) Samford (2) Virginia (2)*
- AC & - Ol 1998 Record: 2/15 2/18 2/20 2/20 2/21 2/25 2/27 2/28 2/28 2/28 2/28 2/28 3/1 3/1 3/1 3/1 3/2 3/27 3/27 3/27 3/27 3/27 3/28 3/29 3/29 3/28 3/29 3/28 3/29 3/28 3/29 3/28 3/29 3/28 3/29 3/28 3/29 3/29 3/28 3/29 3/21 3/29 3/28 3/29 3/28 3/29 3/28 3/29 3/216 3/29 3/28 3/29 3/21 3/21 3/21 3/29 3/28 3/29 3/21 3/21 3/21 3/21 3/21 3/21 3/21 3/21	C TOUM e Miss F 24-32 (1 aL, W hL, W nL nW nW, L nL nW nW, L nL nW nW, L hL, L hL, L hW nW nW nW nW nW nW nW nL hL, L hW nW nW nW nW nW nW nW nW nW n	ament, Mari ekebel Classic 2-6) H: 12-1 <u>Score</u> 4-5, 9-8 2-3, 6-1 1-4 1-3 6-2 10-1 (5) V6-5, 6-3 8-3, 0-1 2-4 0-2 16-0 (5) 8-7 2-1 0-5, 0-6 2-6 2-7 0-5 0-8 (6), 4-8 5-3 2-0 0-2 1-4, 1-5 0-1 (9), 1-2 (1) 2-3, 1-4 1-13 (5), 4-2 2-1 (9), 1-2 (1) (9), 1-2 (1) 2-3, 2-1 0-3, 2-0 V3-0, 4-3 2-1 0-3, 2-0 V3-0, 4-3 (5), 4-2 (1), 1-2 (1), 1-2	tta, Ga., , Oxford, Ms. 1 A: 4-14 Opponent Georgia Southern (2) Samford (2) Illinois-Chicago % Campbell % Kentucky % Radford % Mercer (2) Ole Miss (2) Northwestern State (2) Northwestern State (2)* Southern Illinios Georgia State South Carolina (2)* Maryland* Utah (2) Wright State UINC-Charlotte ~ Nicholls State ~ Florida Atlantic ~ UNC-Charlotte (2) Macyland* UNC-Charlotte (2) Macyland* UNC-Charlotte (2) Macyland* UNC-Charlotte (2) Macyland* UNC-Charlotte (2) Macyland* Locagia Southern ~ Florida State (2)* 1 Georgia Southern (2) Samford (2) Virginia (2)* Furman (2) Troy State (2)
- AC & - Ol 1998 Record: 2/15 2/18 2/20 2/20 2/20 2/21 2/25 2/27 2/28 2/28 3/1 3/1 3/1 3/1 3/1 3/25 3/26 3/27 3/28 3/27 3/28 3/27 3/28 3/27 3/28 3/27 3/28 3/27 3/28 3/27 3/28 3/29 3/28 4/3 4/5 4/5 4/5 4/16 4/20	C TOUR e Miss F 24-32 (1 aL, W AL, NL NL NW NW, V NW, V	ament, Mari ekel Classic 2-6) H: 12-1 <u>Score</u> 4-5, 9-8 2-3, 6-1 1-4 1-3 6-2 10-1 (5) V6-5, 6-3 8-3, 0-1 2-4 0-2 16-0 (5) 8-7 2-1 0-5, 0-6 2-6 2-1 0-8 (5), 3-6 5-7 0-5 0-8 (6), 4-8 5-3 7-1 2-4 (8) 5-3 2-1 0-1 (9), 1-2 (1 2-3, 1-4 1-3 (5), 4-2 2-1 0-1 (9), 1-2 (1 2-3, 1-4 1-3 (5), 4-3 1-0, 3-4 (5) 1-7, 2-10 (9), 4-3 V3-0, 4-3 1-0, 3-4 (5) 1-7, 2-10 (9), 4-5 V3-0, 4-3 1-7, 2-10 (9), 4-5 V3-0, 4-3 1-7, 2-10 (9), 4-5 V3-0, 4-3 1-7, 2-10 (8), 4-3 1-7, 2-10 (9), 4-5 V3-0, 4-3 V3-0, 4-3	etta, Ga. , Oxford, Ms. 1 A: 4-14 Opponent Georgia Southern (2) Samford (2) Illinois-Chicago % Campbell % Kentucky % Radford % Mercer (2) Ole Miss (2) Tennessee Tech (2) St. Louis (2) Northwestern State (2) North Carolina (2)* Southern Illinios Georgia State South Carolina (2) Maryland* Utah (2) Wright State UNC-Charlotte ~ Nicholls State ~ Florida Atlantic ~ Drake ~ Florida Atlantic ~ UNC-Charlotte (2) 0) South Florida (2) Florida State (2)* 1 Georgia Southerm (2) Samford (2) Virginia (2)* Furgina (2) Karola (2) Samford (2) Virginia (2)* Furgina (2) Maryland (2) Samford (2) Maryland (2) Samford (2) Maryland (2) Samford (2) Samford (2) Maryland (2) Samford (2) Maryland (2) Samford (2) Maryland (2) Samford (2) Samford (2) Samford (2) Maryland (2) Samford (2) Samford (2) Maryland (2) Samford
- AC & - Ol 1998 Record: 2/15 2/15 2/20 2/20 2/21 2/25 2/27 2/27 2/28 2/28 2/28 2/28 2/28 2/28	e Miss R e Miss R 24-32 2 Site aL, W hL, W hL, W hL, W hW, L nL nW nW hW, L hL hW nW nW nL hL hL hL hL hL hL hL hL hL, L hL hW nW nW nW nW nW nW nW nW nW nW nW nW nW	ament, Mari lebel Classic 4-5, 9-8 2-3, 6-1 1-4 1-3 6-2 10-1 (5) V6-5, 6-3 8-3, 0-1 2-4 0-2 16-0 (5) 8-7 2-1 0-5, 0-6 2-6 2-1 0-8 (5), 3-6 5-3 7-1 2-1 2-4 (8) 5-3 7-1 2-1 2-4 (8) 5-3 7-1 2-1 2-4 (8) 5-3 7-1 2-1 2-4 (8) 5-3 7-1 2-1 2-4 (8) 5-3 7-1 2-1 2-4 0-2 1-4, 1-5 0-8 (6), 4-8 5-3 2-0 0-2 1-4, 1-5 0-1 2-3, 1-4 1-3 (5), 1-2 (1) 2-3, 1-4 1-3 (2), 1-2 (1) 2-3, 1-4 (2) 2-4 (2) 2-4 (3), 3-6 (5), 3-6 (6), 3-6 (5), 3-6 (6), 3-6 (7), 3-7 (7), 3-7	etta, Ga. , Oxford, Ms. 1 A: 4-14 Opponent Georgia Southern (2) Samford (2) Illinois-Chicago % Campbell % Kentucky % Radford % Mercer (2) Ole Miss (2) Northwestern State (2) Northwestern State (2) North Carolina (2)* Southern Illinios Georgia State UNC-Charlotte ~ Nicholls State ~ Florida Atlantic ~ UNC-Charlotte (2) Mort Florida (2) Florida State (2)* Florida State (2)* I Georgia Southern ~ Florida State (2)* I Georgia Southern (2) Samford (2) Virginia (2)* Furman (2) Troy State (2) Southan (2) Georgia
- AC & - Ol 1998 Record: 2/15 2/18 2/20 2/20 2/20 2/21 2/25 2/27 2/28 2/28 3/1 3/1 3/1 3/1 3/1 3/25 3/26 3/27 3/28 3/27 3/28 3/27 3/28 3/27 3/28 3/27 3/28 3/27 3/28 3/27 3/28 3/29 3/28 4/3 4/5 4/5 4/5 4/16 4/20	C TOUR e Miss F 24-32 (1 aL, W AL, W nL nW nW hW, V nW nW nW nW nW aL, L hL, L hW nW nW nW nW nW nW nW nW nW n	ament, Mari ekel Classic 2-6) H: 12-1 <u>Score</u> 4-5, 9-8 2-3, 6-1 1-4 1-3 6-2 10-1 (5) V6-5, 6-3 8-3, 0-1 2-4 0-2 16-0 (5) 8-7 2-1 0-5, 0-6 2-6 2-1 0-8 (5), 3-6 5-7 0-5 0-8 (6), 4-8 5-3 7-1 2-4 (8) 5-3 2-1 0-1 (9), 1-2 (1 2-3, 1-4 1-3 (5), 4-2 2-1 0-1 (9), 1-2 (1 2-3, 1-4 1-3 (5), 4-3 1-0, 3-4 (5) 1-7, 2-10 (9), 4-3 V3-0, 4-3 1-0, 3-4 (5) 1-7, 2-10 (9), 4-5 V3-0, 4-3 1-7, 2-10 (9), 4-5 V3-0, 4-3 1-7, 2-10 (9), 4-5 V3-0, 4-3 1-7, 2-10 (8), 4-3 1-7, 2-10 (9), 4-5 V3-0, 4-3 V3-0, 4-3	etta, Ga. , Oxford, Ms. 1 A: 4-14 Opponent Georgia Southern (2) Samford (2) Illinois-Chicago % Campbell % Kentucky % Radford % Mercer (2) Ole Miss (2) Tennessee Tech (2) St. Louis (2) Northwestern State (2) North Carolina (2)* Southern Illinios Georgia State South Carolina (2) Maryland* Utah (2) Wright State UNC-Charlotte ~ Nicholls State ~ Florida Atlantic ~ Drake ~ Florida Atlantic ~ UNC-Charlotte (2) 0) South Florida (2) Florida State (2)* 1 Georgia Southerm (2) Samford (2) Virginia (2)* Furgina (2) Karola (2) Samford (2) Virginia (2)* Furgina (2) Maryland (2) Samford (2) Maryland (2) Samford (2) Maryland (2) Samford (2) Samford (2) Maryland (2) Samford (2) Maryland (2) Samford (2) Maryland (2) Samford (2) Samford (2) Samford (2) Maryland (2) Samford (2) Samford (2) Maryland (2) Samford
- AC & - Ol 1998 Record: 2/15 2/15 2/18 2/20 2/20 2/21 2/25 2/27 2/28 2/28 2/28 2/28 2/28 3/1 3/1 3/1 3/1 3/23 3/24 3/25 3/26 3/27 3/27 3/27 3/28 3/29 3/29 3/29 3/21 3/29 3/21 3/29 3/21 3/29 3/21 3/29 3/21 3/21 3/223 3/29 3/21 3/21 3/223 3/29 3/223 3/29 3/223 3/29 3/29 3	e Miss F e Miss F 24-32 (1 aL, W hL, W hL, N hW, L nW nW hW, L nW nW hW, L hW nW nW nW hL, L hL hL, L aL, L hW, NW nW nW nW nW nW nW nW nW nW n	ament, Mari lebel Classic 2-6) H: 12-1 <u>Score</u> 4-5, 9-8 2-3, 6-1 1-4 1-3 6-2 10-1 (5) V6-5, 6-3 8-3, 0-1 2-4 0-2 16-0 (5) 8-7 2-1 0-5, 0-6 2-6 2-7 0-8 (5), 3-6 5-3 2-7 0-8 (6), 4-8 5-3 2-4 (8) 5-3 2-4 (8) 5-3 2-4 (8) 5-3 2-4 (8) 5-3 2-4 (8) 5-3 2-4 (8) 5-3 2-4 (8) 5-3 2-4 (8) 5-3 2-4 (8) 5-3 2-4 (8) 5-3 2-4 (8) 5-3 2-4 (9), 1-2 (1) 2-3, 1-4 1-13 (5), 1-2 (1) 2-3, 1-4 1-13 (5), 2-6 (5) 3-6 5-3 2-1 0-2 1-4, 1-5 0-1 (9), 1-2 (1) 2-3, 1-4 1-13 (5), 2-6 (5) 3-6 1-4 2-1 (9), 1-2 (1) 2-3, 1-4 1-13 (5), 2-6 (5) 3-6 1-13 (5), 2-6 (8) 3-7 0-2 1-4 1-13 (9), 1-2 (1) 1-7, 2-10 (6) 2-3 1-4 1-7, 2-10 (6) 2-3 1-4 1-7, 2-10 (6) 2-4 2-1 0-2 2-3 1-4 1-7, 2-10 (9), 4-5 (5) 3-6 1-7, 2-10 (9), 4-5 (5) 3-7, 2-10 (9), 4-5 (5) 3-6 1-7, 2-10 (9), 4-5 (5) 3-6 2-7 (9), 4-5 (5) 3-6 (9), 4-8 (5), 3-6 (9), 1-2 (1) (9), 4-5 (5), 3-6 (1) (9), 4-2 (1) (9), 4-5 (1) (9), 4-5 (1) (9), 4-5 (1) (1) (1) (1) (1) (1) (1) (1)	etta, Ga. , Oxford, Ms. 1 A: 4-14 Opponent Georgia Southern (2) Samford (2) Illinois-Chicago % Campbell % Kentucky % Radford % Mercer (2) Ole Miss (2) Northwestern State (2) Northwestern State (2)* Southern Illinios Georgia State South Carolina (2)* Maryland* Utah (2) Wright State UINC-Charlotte ~ Nicholls State ~ Florida Atlantic ~ UNC-Charlotte (2)* Southern Illinida State (2)* Florida Atlantic ~ UNC-Charlotte (2) South Florida (2) Florida State (2)* I Georgia Southern (2) Samford (2) Virginia (2)* Furman (2) Troy State (2)) Alabama (2) Georgia Virginia ^

	nference		. 50
% — Ta @ — Ge	r Heel I eorgia St	nvitational, C ate Tournam	hapel Hill, N.C. ent, Atlanta, Ga.
~ - Bu	IZZ Clas	sic, Marietta,	ent, Atlanta, Ga. Ga. hassee, Fla.
1999			
Record: Date	: 22-38 (Site	0-8) H: 6-17	A: 6-11 Opponent
2/10	aL, W	Score 2-4, 3-2 0-1, 8-1 5-4, 2-3	Georgia Southern (2)
2/14 2/17	aL, W hW, L	0-1, 8-1 5-4, 2-3	Furman (2) Virginia Tech (2)
2/17	nL	2-10 (6)	South Florida %
2/19 2/20	nL nW	4-6 4-2	Notre Dame % Kansas %
2/20	nL	8-13	Tennessee %
2/21 2/26	nW nW	5-3 26-1 (5)	Miami (Ohio) @ Delaware State @
2/26	nW	2-0	East Carolina @
2/27 2/27	nW nW	5-3 (8) 3-1	Ohio @ Towson @
2/28	nL	2-3	East Carolina @
3/3 3/6	aw, v nL	/ 10-3, 10-4 6-10	Mercer (2) Virginia Tech &
3/7	nW	12-2 (5)	Fordham &
3/7 3/7	nL nL	1-4 (5) 0-4	Evansville & Troy State &
3/10 3/11	hL, L hW, L	1-8, 6-12	So. Mississippi (2)
3/13	hL	3-1, 4-6 2-3 (8)	Pittsburgh (2) Pittsburgh !
3/13 3/23	hW aL, L	4-3 (8) 1-4, 2-3	Elon ! Samford (2)
3/24	hL	2-5	Northwestern
3/26 3/26	nW nW	7-1 10-3	Rhode Island ~ Niagara ~
3/27	nL	0-7	So. Mississippi ~
3/27 3/28	nW nL	12-2 (5) 1-2 (8)	Mercer ~ Canisius ~
4/3	hL, L	0-7, 5-8	Florida State (2)*
4/7 4/9	aL	V 5-3, 6-5 1-2 (10)	Georgia Southern (2) Maryland*
4/10	aL	0-8 (5)	Maryland*
4/11 4/13	aL, L hW, L	0-2, 4-6 6-4, 4-7 (8)	Virginia (2)* Samford (2)
4/14 4/18	aL hL, L	2-3 (8) 2-5, 0-4	Georgia Troy State (2)
4/21	hL	0-5	Mississippi State
4/24 4/25	hL hL	2-4 5-7	North Carolina* North Carolina*
4/28	hL	0-10 (5)	Georgia
5/1 5/2	aL aW	0-1 5-1	UNC-Charlotte UNC-Charlotte
5/9	hL, L	4-8, 2-3	South Florida (2)
5/14 5/15	nL nW	0-4 6-2	Virginia ^ North Carolina ^
5/15	nL	0-7	Maryland *
* — Co	nference	Games	
% — So @ — Ea	outh Flor st Caroli	ida Tournam ina Tournam	ent, Tampa Fla. ent, Greenville, N.C.
& - Ge	eorgia_St	ate Tournam	ent, Greenville, N.C. ent, Atlanta, Ga.
~ — Bι	uzz Clas	sic, Marietta,	bin, Atlanta, Ga. Ga.
^ — AC	C Tourn	ament, Talla	hassee, Fla.
2000			
Record: Date	: 25-33 (Site	3-7) H:10-12 Score	2 A:7-7 Opponent
2/12	aW, V	V 7-1 (9), 10-8	Georgia Southern (2)
2/15 2/18	aL nW	1-3 6-3	Auburn Elon %
2/18 2/19	nW nL	3-2 0-2	Wright State %
2/19	nW	11-1 (5)	Minnesota % Eastern Kentucky %
2/20 2/20	nW nW	6-1 2-1	Akron % Illinios-Chicago %
2/23	hL, W	0-6, 7-1	Furman (2)
2/25 2/25	nL nL	3-8 3-9	Drake @ Alabama @
2/26	nL	0-4	DePaul @
2/26 2/26	nL nL	0-12 (5) 2-5	Arizona @ Drake @
3/2	hL, W	1-7, 6-5 V 16-1 (5), 20-3 (5)	Georgia (2)
3/4 3/9	nvv, v aL	V 16-1 (5), 20-3 (5) 1-7	St. Mary's College
3/10	nL	4-6	Wisconsin &
3/10 3/10	aL nL	3-5 2-6	San Jose State & UC Santa Barbara &
3/11 3/11	nL nW	2-3	Central Michigan &
3/11	nl	4-0 0-8	Santa Clara & Wisconsin &
3/15 3/18	hW, L	10-3, 5-7	Indiana (2) Samford (2)
3/21	hL, L	3-7, 5-9	Maryland (2) *
3/22 3/24	hL nW	0-8 10-3, 5-7 √6-4, 4-2 (8) 3-7, 5-9 0-5 4-2	Connecticut Marshall ~
3/24	nL	1-2	Col. of Charleston ~
3/25 3/25	nL nW	2-4 5-4 (8)	Florida A&M ~ Tennessee Tech ~
3/28 3/29	hW	6-2	SW Missouri State
	hL	3-5	Brown

2004 GEORGIA TECH SOFTBALL

4/1	aW, W 2-1, 8-2	Florida State (2) *	3/23 nW 6-2
4/5	hW, W2-1, 4-0	Georgia Southern (2)	3/24 nW 2-1 (8)
4/8	hL 0-11 (5)	East Carolina \$	3/24 nL 0-7
4/9	hW 3-2	East Carolina \$	3/27 hW,W 3-0,4-0
4/11	hW 4-3 (8)	Auburn	3/31 hW,W 5-1,3-1
4/13	aW 2-0	Troy State	4/3 hW,W 7-3,4-0
4/14	aL 4-5	Troy State	4/5 aW,W 1-0,5-4
4/15	hL, L 2-4, 1-4	Virginia (2) *	4/6 nW 5-1
4/19	aL 2-3	Mississippi State	4/6 aW 8-5
4/22	aL 0-2	North Carolina *	4/7 nL 0-1
4/23	aL 1-6	North Carolina *	4/7 nL 5-10
4/25	hL, L 1-3, 0-2	Georgia State (2)	4/10 hW,W 5-1,2-0
4/29	nL 6-7 (9)	Virginia ^	4/13 aL,L 3-7,2-4
4/30	nL 1-2	Maryland ^	4/18 aL,L 4-7, 0-3
			4/20 aW,W 4-2,8-3 (8
* - Co	nference Game		4/24 aW,W 7-1,6-0
	iangle Classic, Ralei	gh, N.C.	4/28 hL,W 0-1,2-1
	ama Bash, Tuscaloos		5/10 nW 1-0 (9)
		oftball Tournament, San	5/11 aW 2-0
Jose, Ca			5/12 nW 6-2
~ — B	uzz Classic, Marietta	a, Ga.	5/16 nW 3-1 (10)
\$— SA	SA Game		5/17 nW 2-0
^ — AC	C Tournament, Tall	ahassee, Fla.	5/18 nW 3-0
0004			5/19 nL 2-3 (9)
2001			5/19 aL 1-6
	: 24-29 (2-6) H: 11-		
Date	Site Score	Opponent	* — Conference Game
2/10	aL, W 1-9 (5), 2-	Georgia Southern (2)	% — FAU Worth Invitation
2/13	aW, W 3-1, 2-1 (6		@ — LSU Purple & Gold Cl
2/17	nW 3-2	Louisiania-Monroe %	& — National Invitational S
2/17	nL 2-3	Arkansas %	Pleasanton, Calif.
2/18	nL 1-3	SE Louisiania %	~ — Buzz Classic, Mariett
2/18	nL 1-2 (9)	Drake %	\$ - Tar Heel Invitational, C
2/21		Georgia State (2)	- Acc roumanient, rai
2/24	hL, L 1-2, 0-4	Troy State (2)	# — NCAA Regional, Talla
3/2	nW 12-2 (5)	Campbell @	2002
3/2 3/2	nW 10-7 nW 3-0	Georgia State @ Eastern Michigan @	2003 Record: 28 25 (2.4) H. 1
3/2		Eastern Michigan (2)	Record: 38-25 (3-4) H: 1
3/8	nL 0-1 (8)	2 Eastern Michigan (2) Roston University &	$\frac{\text{Date}}{2/8}$ $\frac{\text{Site}}{nW}$ $\frac{\text{Score}}{7-4}$
3/8	nL 0-1 (8) nL 1-3 (8)	Boston University & South Florida &	2/8 aL 0-8 (5)
3/9	nL 8-9 (8)	Penn State &	2/9 nL 0-1
3/9	nW 4-2	Tennessee Tech &	2/9 nW 2-1 (8)
3/10	nL 0-9 (6)	Stanford &	2/11 aW, L 2-0, 0-2
3/17	hW, W3-0, 2-0	Samford (2)	2/16 hW 7-2
3/21	hW 4-0	Arkansas	2/18 aW, W 4-0, 1-0
3/23	nW 3-0	Tennessee-Martin ~	2/21 nL 2-3 (8)
3/23	nL 3-4 (8)	Illinois-Chicago ~	2/21 nL 0-1
3/24	nL 1-2 (8)	Stetson ~	2/22 aL 2-9
3/24	nL 3-7	Coastal Carolina ~	2/23 nW 3-2 (9)
3/27	hW, W3-2 (9), 4-		2/25 hW, W6-5 (9), 5-
3/31		B) Florida State (2) *	3/1 nW 8-0 (5)
4/4	hL, W 2-4, 2-1 (1	0) Georgia Southern (2)	3/1 nW 7-0
4/8	hW, W7-0, 7-0	Morris Brown (2) #	3/2 aL 2-3
4/11	aL, L 4-5, 2-3	Georgia (2)	3/2 aW 11-2 (5)
4/14	aL, L 1-2, 0-1 (8) Virginia (2) *	3/6 aL 3-6
4/15	aL, W 0-2, 4-3	Maryland (2) *	3/7 nL 1-2
4/17	aL, L 1-3, 1-2	Chattanooga (2)	3/7 nW 3-0
4/19		Mississippi State (2)	3/8 nL 0-1
4/21	hL 0-2	North Carolina *	3/8 nL 1-4
4/22	hL 3-5	North Carolina *	3/9 nW 6-0
5/6		East Carolina (2) \$	3/12 aW, W 5-1, 7-3
5/11	nL 0-1	Maryland	3/16 hW, W8-1, 4-0 3/18 hW, L 3-2, 2-3
5/12	nL 2-3	Virginia ^	3/18 hW, L 3-2, 2-3
* Co	nforon como		3/22 nW 3-2
	nference Game ardi Gras Classic, N	onroa la	3/22 nW 5-3 3/22 nW 1-0 (9)
	eorgia State Invitatio		3/22 nW 1-0 (9) 3/23 nL 2-3 (8)
	eedline Invitational,		3/26 hW, W5-2, 3-2 (8
~ _ B	uzz Classic, Marietta	Ga	3/30 aW, W 14-0, 10-
\$ — SA	SA Game	·/·	4/2 aL, L 0-6, 0-1
	C Tournament, Rale	eigh, N.C.	4/5 aL, W 1-6, 2-0
# — Fo		- 1	4/6 aW, W 5-1, 1-0 (10
			4/14 hW, W9-1 (5), 5-
2002			4/17 hL 1-3
	: 52-18 (6-2) H: 20-		4/21 aW, W 4-2, 6-1
Date	Site Score	Opponent	4/23 aL 0-2
2/10	nvv,vv 5-1, 9-0 (5) Gardner-Webb (2)	4/26 aL, W 2-3, 2-1
2/13	hL,W 0-3, 6-1	Furman (2)	5/2 hW 2-0
2/16	avv, vv I-U (9), 6-) Georgia Southern (2) Georgia State (2)	5/4 hL, L 0-4, 0-6
2/20 2/22	hW,W 5-3, 5-2 nW 6-1	Georgia State (2)	5/9 nW 3-1 5/10 aL 3-5
2/22	aL 0-1	Rutgers % Florida Atlantic %	5/10 aL 3-5 5/10 nL 3-4
2/22 2/23	aL 0-1 nL 0-1	Southern Illinois %	5/10 nL 3-4
2/23	nL 0-1 nL 1-2	Florida International %	5/15 nW 9-0 (5)
2/23	nW 2-1 (9)	Rutgers %	5/16 nW 2-1 (9)
2/24	hW,W 3-2, 4-3	Jacksonville State (2)	5/16 nL 0-2
3/2	nW 2-1 (9)	McNeese State @	* - Atlantic Coast Conferen
3/2	nW 3-2	Long Island @	1-Gamecock Invitational, C
3/6	aW,W 5-1, 3-0	St. Mary's College (2)	2-Cox Communications Cl
3/8	nW 2-1	lowa &	3-Georgia State Invitationa
3/8	nW 6-4	Syracuse &	4-National Invite Softball To
3/8	nW 4-2	Long Beach State &	5-Buzz Classic, Marietta, C
3/9	nL 4-5	Arizona State &	6-ACC Tournament, Tallah
3/9	nL 6-4 (10)	Virginia &	7-NCAA Regional, Tuscalo
3/13	aW,L 7-3, 0-7 (6) Troy State (2)	
3/17	hW,W 5-4, 7-0	Princeton (2)	
3/19		1 Auburn (2)	
3/22	nW 8-2	Tennessee Tech ~	
3/22	nW 5-2	Harvard ~	
3/23	nW 3-0	Illinois ~	

=/ aW, W 2-1, 8-2 Florida State (2) * | 3/23 nW 6-2

Charleston Southern ~ Maryland ~ Ohio State Maryland (2)* Virginia (2)* Georgia Southern (2) North Carolina (2)* Maryland \$ North Carolina \$ Virginia \$ Virginia \$ Chattanooga (2) Florida State (2)* Mississippi State (2) Jacksonville State (2) Samford (2) Georgia (2) Maryland Florida State ^ North Carolina ^ Alabama # Florida State # Chattanooga # Elorida State # Florida State # al, Boca Raton, Fla. hallenge, Baton Rouge, La. Softball Tournament, a, Ga. ta, Ga. Chapel Hill, N.C. Ilahassee, Fla. ahassee, Fla. 1-4 A: 14-11 Opponent Boston College-1 #20 South Carolina-1 UNC Greensboro-1 Boston College-1 Chattanooga Georgia Southern Furman Illinois-2 Oakland-2 Florida-2 Oakland-2 -0 Troy State Bradley-3 Manhattan-3 Georgia State-3 Georgia State-3 St. Mary's College #23 Oregon-4 UMKC-4 #8 California-4 #17 Oregon State-4 Virginia Tech-4 Georgia State Princeton Arkansas Lipscomb-5 Radford-5 Maryland-5 Troy State-5 8) Harvard Mercer #8 Georgia Virginia* Maryland* 3 Mississippi State North Carolina* Georgia Southern Auburn #17 Alabama Auburn #12 Florida State* North Carolina-6 #10 Florida State-6 Virginia-6 Illinois-7 Southern-7 #17 Stanford-7 Massachusetts-7 nce game Columbia, S.C. assic, Gainesville, Fla. al, Decatur, Ga. burnament, Sunnyvale, Calif. ia.

hassee, Fla. Dosa, Ala.

PAGE 47

2004 OPPONENT INFORMATION

ALABAMA
April 13, Glenn Field, 1 p.m.
Location Tuscaloosa, Ala.
Nickname Crimson Tide
Conference Southeastern
Head Coach Patrick Murphy
Career Record 278-113 (6 yrs.)
Record at School 250-93 (5 yrs.)
2003 Record 49-21, 22-8 SEC
Conf./NCAA Finish 1st SEC West/0-2 CWS
Starters Returning/Lost 7/2
Press Box Phone
Softball SID John Hayden
SID Phone/Fax 205-348-6734/8841
SID Email jhayden@ia.ua.edu
www.rolltide.com

GARDNER-WEBB

Feb. 24, Boiling Springs, N.C., 1 p.m.
Location Boiling Springs, N.C.
Nickname Bulldogs
Conference Atlantic Sun
Head Coach Tom Cole
Career Record 197-260 (11 yrs.)
Record at School 68-92 (3 yrs.)
2003 Record 13-36, 3-19 SoCon
Conf./NCAA Finish 12th/N/A
Starters Returning/Lost 6/3
Press Box Phone
Softball SID Phil Perry
SID Phone/Fax 704-406-3981/ 3523
SID Email pperry@gardner-webb.edu
www.awusports.com

www.gwusports.com

N

l	E	R	C	E	R	

May 11, Glenn Field, 1 p.m.		
Location Macon, Ga.		
Nickname Bears		
Conference Atlantic Sun		
Head Coach Tony Foti		
Career Record 56-58 (2 Yrs.)		
Record at School Same		
2003 Record 35-23, 14-8 A-Sun		
Conf./NCAA Finish 5th/N/A		
Starters Returning/Lost 6/5		
Press Box Phone N/A		
Softball SID Kevin Coulombe		
SID Phone/Fax 478-301-2735/5350		
SID Email coulombe_kd@mercer.edu		
www.mercer.edu		

ST.	JOSE	PH'Ş

March 11, Glenn Field, 2 p.m.		
Location Philadelphia, Pa.		
Nickname Hawks		
Conference Atlantic 10		
Head Coach Moo Moyer		
Career Record 62-27-2 (2 yrs.)		
Record at School Same		
2003 Record 25-15, 8-4 A-10		
Conf./NCAA Finish 3rd/N/A		
Starters Returning/Lost 7/6		
Press Box Phone N/A		
Softball SID Bill Hurd		
SID Phone/Fax 434-982-5500/5525		
SID Email wlh4q@virginia.edu		
www.sjuhawks.com		

GEORGIA STATE TOURNAMENT Decatur, Ga. (Feb. 21-22)

GEORGIA STATE: Feb. 21, 10 a.m. See information up above

EASTERN KENTUCKY: Feb. 21, 2:30 p.m. Location Monroe, La. Conf./NCAA Finish ... 2nd OVC/N/Á

Location Nashville, Tenn. 2003 Record 39-17, 10-8 Big 12 Location Tucson, Ariz.

PAGE

DALL CTATE
BALL STATE
March 17, Glenn Field, 2 p.m.
Location Muncie, Ind.
Nickname Cardinals
Conference Mid-American
Head Coach Terri Laux
Career Record 327-425-3 (16 yrs.)
Record at School 175-177-1 (7 yrs.)
2003 Record 14-24-1, 7-13 MAC
Conf./NCAA Finish 5th West/N/A
Starters Returning/Lost 6/3
Press Box Phone 765-285-2463
Softball SID Kathy Muffenbier
SID Phone/Fax 765-285-8242/8929
SID Email kmuffenb@bsu.edu
www.ballsports.com

GEORGIA March 31, Glenn Field, 2 p.m. Location Ather Nickname Bulldogs Conference Southeastern

Starters Returning/Lost SID Phone/Fax 706-542-1621/9339 SID Email jared@sports.uga.edu www.georgiadogs.com

MISSISSIPPI STATE May 8, Mississippi St., Miss., 3 p.m.

Location Mississippi State, Miss. Nickname Bulldogs

TROY STATE March 29, Troy, Ala., 4 p.m.

Location Troy, Ala.

Nickname Trojans

CHATTANOOGA

Feb. 14, Gien	n Field, Noon
Location	Chattanooga, Tenn.
Nickname	Lady Mocs
Conference	Southern
Head Coach	Frank Reed
Career Record	601-147 (12 yrs.)
Record at School	81-45 (2 yrs.)
2003 Record	. 37-30, 12-8 SoCon
Conf./NCAA Finish	3rd/0-2 NCAA Reg.
Starters Returning	/Lost 6/3
Press Box Phone	
Softball SID	Don Harris
SID Phone/Fax	
SID Email	
	nocs.com

GEORGIA SOUTHERN

March 3, Glenn Field, 2 p.m.
April 21, Statesboro, Ga., 3 p.r
Location Statesboro, Ga
Nickname Eagle
Conference Souther
Head Coach Natalie Poole
Career Record 53-5
Record at School Same
2003 Record 28-28, 10-10 SoCor
Conf./NCAA Finish 6th/N/A
Starters Returning/Lost 5/2
Press Box Phone 912-486-759
Softball SID Amy Howard
SID Phone/Fax 912-681-5448/004
SID Email achoward@georgiasouthern.ed
www.georgiasoutherneagles.com

NORTH CAROLINA
April 18, Chapel Hill, 2 p.m. Location Chapel Hill, N.C.
Location Chapel Hill, N.C.
Nickname Tar Heels
Conference Atlantic Coast
Head Coach Donna J. Papa
Career Record 663-396-4
Record at School 634-381-4
2003 Record 40-22-1, 4-3 ACC
Conf./NCAA Finish 2nd/1-2 NCAA Reg.
Starters Returning/Lost 7/3
Press Box Phone: N/A
Softball SID Rob Feagans
SID Phone/Fax 919-843-5678/919-962-0612
SID Email: rfeagans@uncaa.unc.edu
www.tarheelblue.com

VIRGINIA

April 10, Glenn Fi	
_ocation Ch	
Vickname Ca	avaliers, Wahoos
Conference	Atlantic Coast
Head Coach	Cheryl Sprangel
Career Record 694	4-512-1 (20 yrs.)
Record at School	234-157 (6 yrs.)
2003 Record	37-26, 3-5 ACC
Conf./NCAA Finish	4th/N/A
Starters Returning/Los	st 7/3
Press Box Phone	N/A
Softball SID	Bill Hurd
SID Phone/Fax 434	4-982-5500/5525
SID Email wih	4q@virginia.edu
www.virginiasp	orts.com

HILLENBR Tucson.

exas

iner

uez

as en

UTEP: March 5, 9 a.m.	
ition El Paso,	Ţ
rot	٨

scot		M
ad Coach	. Kathle	en Rodrig

NORTH LEXAS	5: March 5, 7 p.m.
Location	Denton, Tex
Mascot	Mean Gre
Head Coach	Stacey Seg

ARIZONA: March 6, 5 p.m.

FLORIDA STATE	
April 3, Tallahass	see, Fla., 1 p.m.
Location	Tallahassee, Fla.
Nickname	
Conference	Atlantic Coast
Head Coach	
Career Record	1214-355-6
Record at School	
2003 Record	
Conf./NCAA Finish	1st /0-2 NCAA Reg.
Starters Returning/	Lost 7/2
Press Box Phone	850-645-3243
Softball SID	Elliott Finebloom
SID Phone/Fax	850-644-5656/3820
SID Email efinel	olm@mailer.fsu.edu
www.semin	noles.com

GEUKGIA SIAIE	
Feb. 21, Atlanta, 10 a.m.	
April 7, Glenn Field, 3 p.m	
Location Atlanta, C	
Nickname Lady Panthe	ers
Conference Atlantic S	
Head Coach Robert He	
Career Record 463-373	3-2
Record at School San	ne
2003 Record 22-33, 11-11 A-S	
Conf./NCAA Finish	
Starters Returning/Lost	
Press Box Phone	
Softball SID Jason Han	
SID Phone/Fax 404-651-4629/32	
SID Email athjhx@langate.gsu.e	
www.georgiastatesports.com	uu

AFADALA CTAT

NC STATE April 17, Raleigh, N.C., 1 p.m.
Location Raleigh, N.C Nickname Wolfpac
Conference Atlantic Coas
Head Coach Lisa Navas Career Record
Record at School First yea 2003 Record N/A
Conf./NCAA Finish N/A
Starters Returning/Lost N/A Press Box Phone: N/A
Softball SID Chennelle Mille
SID Phone/Fax
www.gopack.com

FURMAN Feb. 17, Glenn Field, 2 p.m. Location Greenville, S.C. Nickname Lady Paladins Conference Southern Head Coach Bonnie Flynn 2003 Record 21-32, 8-13 SoCon Conf./NCAA Finish 6th/N/A Starters Returning/Lost 8/6 SID Email .. jordan.caskey@furman.edu www.furmanpaladins.com

MARYLAND

May 2, Glenn Field, Noon
Location College Park, Md.
Nickname Terrapins
Conference Atlantic Coast
Head Coach Gina LaMandre
Career Record
Record at School Same
2003 Record 27-18, 1-7 ACC
Conf./NCAA Finish 6th/N/A
Starters Returning/Lost 7/3
Press Box Phone 301-314-1366
Softball SID Chelsey Trowbridge
SID Phone/Fax 301-314-7088/9090
SID Email ctrow@wam.umd.edu
www.umterps.com

OHIO		
March 23, Glenr		
Location	Athens, Ohio	
Nickname	Bobcats	
Conference	Mid-American	
Head Coach		
Career Record	165-200 (7 yrs.)	
Record at School	Same	
2003 Record	. 10-31, 3-20 MAC	
Conf./NCAA Finish .	6th MAC East/N/A	
Starters Returning/Lo	ost 8/1	
Press Box Phone:	N/A	
Softball SID	Jarrett Abelson	
SID Phone/Fax	740-597-1837/1838	
SID Email:	abelson@ohio.edu	
www.ohiobol		

TECH'S SCHEDULED SOFTBALL TOURNAMENTS

20

ULM MARDI GRAS TOURNAMENT Location Lexington, Ky Monroe, La. (Feb. 7-8)

GARDNER-WEBB: Feb. 7, 11 a.m. Head Coach

LOUISIANA-MONROE: Feb. 7, 5 p.m.C Location Monroe, La.

AND INVITATIONAL
Ariz. (March 5-7)

NORTHERN IOWA: March 6, 7 p.m.	
ocation Cedar Falls, Iowa	
lascot Panthers	
lead Coach Christy Hebert	
2003 Record 26-22, 10-14 MVC	
Conf./NCAA Finish	

INDIANA: March 7, 9 a.m.		
Location	Bloomington, Ind.	
Mascot	Hoosiers	
Head Coach	Sara Hayes	
2003 Record		
Conf./NCAA Finis	h 11th/N/A	

Conf./NCAA Finish 5th SEC East/N/A
LOUISIANA-LAFAYETTE: Feb. 8, 1 p.m.
Location Lafayette, La.
Mascot Ragin' Cajuns
Head Coaches . Stefni & Michael Lotief
2003 Record 47-11, 13-3 Sun Belt
Conf./NCAA Finish 1st/WCWS 7th

KENTUCKY: Feb. 8, 9 a.m.

... Wildcats Beth Pruitt

BUZZ CLASSIC Marietta. Ga. (March 19-21)

AUSTIN PEAY: March 19, 3 p.m. Location Clarksville, Tenn. Mascot Lady Govs Head Coach Tara McCoy 2003 Record 19-30, 9-10 Ohio Valley Conf./NCAA Finish 5th/N/Å

OHIO: March 19, 6 p.m. see information up above

NICHOLLS STATE: March 20, 11 a.m.		
Location	Thibodaux, La	
Mascot	Lady Colonels	
Head Coach	Tara McCoy	
2003 Record 28-25	, 13-14 Southland	

WESTERN KENT	UCKY: March 20, 1 p.m.
Location	Bowling Green, Ky.
	Hilltoppers
Head Coach	Leslie Phelan
2003 Record	30-32, 5-9 Sun Belt

J3 Record 44-16, 14-5 Big Ten nf./NCAA Finish 2nd/3-2 NCAA Reg.	

	-					_
: 48	1000	2004	GEORGIA	TECH	SOFTBAL	L

Conference Atlantic Sun Head Coach Melanie Davis Press Box Phone 334-670-5655

Softball SID Channing Rodriguez SID Phone/Fax 334-670-5655/5665 SID Email: tsudamr@troyst.edu www.troystate.com

LEADOFF CLASSIC Columbus, Ga. (Feb. 27-Feb. 29)

VIRGINIA TECH: Feb. 27, 5 p.m. ocation Blacksburg, Va. Loca 2003 Record 21-29, 6-12 Big-East

Location Lincoln, Neb Mascot Cornhuskers, Huskers TENNESSEE STATE: Feb. 22, 12:15 p.m. Head Coach Rhonda Revelle

> Mascot Wolverines Head Coach Carol Hutchins 2003 Con

Conference Southeastern	Conference
Head CoachJay Miller	Head Coach
Career Record 590-339 (16 yrs.)	Career Record
Record at School 34-30 (1 yr.)	Record at School
2003 Record 34-30, 13-17 SEC	2003 Record
Conf./NCAA Finish 4th, SEC West/0-2 NCAA Reg.	Conf./NCAA Finis
Starters Returning/Lost	Starters Returnin
Press Box Phone	Press Box Phone
Softball SID Todd Anderson	

S SID Phone/Fax 662-325-7556/3654 s SID Email tanderson@athletics.msstate.edu www.mstateathletics.com

.... 8/1